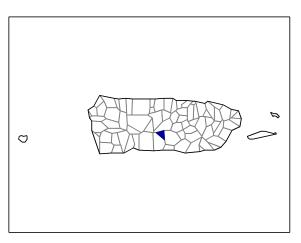


# 2002 Census of Agriculture Municipio Profile

## Villalba, Puerto Rico



## Number of farms

246 farms in 2002, 282 farms in 1998, down 13 percent.

#### Land in farms

8,588 cuerdas in 2002, 12,337 cuerdas in 1998, down 30 percent.

## Average size of farm

35 cuerdas in 2002, 44 cuerdas in 1998, down 20 percent.

## **Market Value of Production**

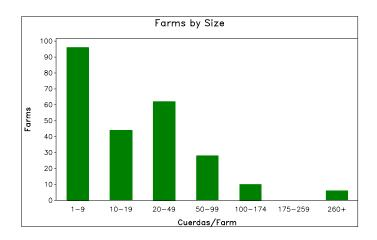
\$2,563,516 in 2002, \$3,371,028 in 1998, down 24 percent. Crop sales accounted for \$2,068,381 of the total value in 2002. Livestock sales accounted for \$495,135 of the total value in 2002.

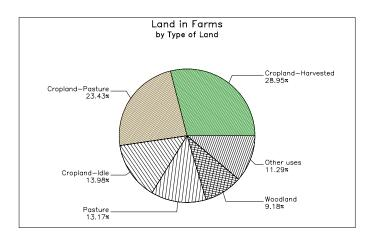
## Market Value of Production, average per farm

\$10,421 in 2002, \$11,954 in 1998, down 13 percent.

#### **Government Payments**

\$509,957 in 2002, \$437,168 in 1998, up 17 percent.





#### Villalba, Puerto Rico

#### Ranked items among the 78 Puerto Rico municipios

Item	Quantity	Rank	Universe <sup>1</sup>
MARKET VALUE OF AGRICULTURAL PRODUCTS SOLD (\$)			
Total value of agricultural products sold Value of crops including nursery and greenhouse Value of livestock, poultry, and their products	2,563,516 2,068,381 495,135	57 40 59	76 76 76
VALUE OF SALES BY COMMODITY GROUP (\$)			
Horticulture specialities Plantains Coffee Vegetables or melons Fruit Bananas Root crops or tubers Grains Grasses and other crops Poultry and eggs Cattle and calves Milk products Hogs and pigs Sheep and goats Other livestock and other livestock products	74,320 406,561 626,867 239,952 100,892 170,774 147,952 237,913 63,150 (D) (D) (D) 4,335 23,770	56 34 14 19 24 15 13 6 32 (D) (D) (D) 43 37	64 74 63 71 71 71 70 62 66 66 75 38 73 61 66
TOP LIVESTOCK INVENTORY ITEMS (number)			
Poultry Cattle and calves Rabbits Sheep Hogs and pigs	(D) 2,061 640 264 (D)	17 37 25 25 67	72 75 59 69 73
TOP CROP ITEMS (cuerdas)			
Coffee Grasses or other crops Pigeon peas Bananas Plantains	1,030 510 347 202 197	14 44 1 14 36	64 74 54 72 74

#### **Other Municipio Highlights**

<b>Economic Characteristics</b>	Quantity	<b>Operator Characteristics</b>	Quantity
Farms by value of sales		Principal operators by primary occupation:	
\$60,000 or more	5	Farming	113
\$40,000 to \$59,999	7	Other	111
\$20,000 to \$39,999	21		
\$10,000 to \$19,999	31	Principal operators by sex:	
\$7,500 to \$9,999	13	Male	233
\$5,000 to \$7,499	22	Female	13
\$2,500 to \$4,999	40		
\$1,000 to \$2,499	36	All operators by highest level of school attended:	
Less than \$1,000	71	None	7
		Elementary	88
Farm production expenses (\$)		Secondary	107
Wages and salaries	1,188,254	College	11
Contract labor	(D)	Graduate	12

(D) Cannot be disclosed. (Z) Less than half of the unit shown. See "Census of Agriculture, Volume 1, Geographic Area Series" for complete footnotes. <sup>1</sup> Universe is number of municipios in Puerto Rico with item.