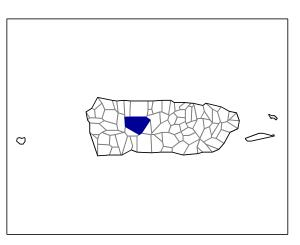


2002 Census of Agriculture Municipio Profile

Utuado, Puerto Rico



Number of farms

1,241 farms in 2002, 1,310 farms in 1998, down 5 percent.

Land in farms

23,741 cuerdas in 2002, 30,770 cuerdas in 1998, down 23 percent.

Average size of farm

19 cuerdas in 2002, 23 cuerdas in 1998, down 17 percent.

Market Value of Production

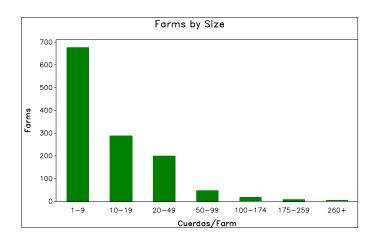
\$10,706,611 in 2002, \$12,064,798 in 1998, down 11 percent. Crop sales accounted for \$7,026,283 of the total value in 2002. Livestock sales accounted for \$3,680,328 of the total value in 2002.

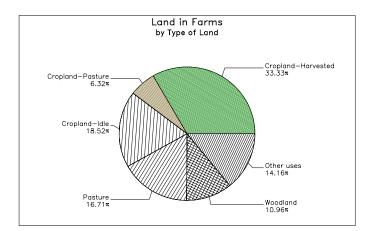
Market Value of Production, average per farm

\$8,627 in 2002, \$9,210 in 1998, down 6 percent.

Government Payments

\$1,063,652 in 2002, \$899,211 in 1998, up 18 percent.





Utuado, Puerto Rico

Ranked items among the 78 Puerto Rico municipios

Item	Quantity	Rank	Universe ¹
MARKET VALUE OF AGRICULTURAL PRODUCTS SOLD (\$)			
Total value of agricultural products sold Value of crops including nursery and greenhouse Value of livestock, poultry, and their products	10,706,611 7,026,283 3,680,328	16 11 22	76 76 76
VALUE OF SALES BY COMMODITY GROUP (\$)			
Horticulture specialities Plantains Coffee Vegetables or melons Fruit Bananas Root crops or tubers Grains Grasses and other crops Poultry and eggs Cattle and calves Milk products Hogs and pigs Sheep and goats Other livestock and other livestock products	157,217 1,760,069 3,868,478 122,143 542,140 (D) 124,624 28,040 7,500 (D) 175,305 2,407,134 (D) 2,275 46,977	46 9 3 30 7 (D) 15 18 56 (D) 51 14 (D) 46 25	64 74 63 71 71 71 70 62 66 66 66 75 38 73 61 66
TOP LIVESTOCK INVENTORY ITEMS (number)			
Poultry Hogs and pigs Cattle and calves Rabbits Hives of bees	55,574 1,742 1,697 1,370 315	22 13 42 13 3	72 73 75 59 28
TOP CROP ITEMS (cuerdas)			
Coffee Plantains Oranges Bananas Grasses or other crops	5,960 1,147 678 453 403	3 6 4 9 49	64 74 68 72 74

Other Municipio Highlights

Economic Characteristics	Quantity	Operator Characteristics	Quantity
Farms by value of sales		Principal operators by primary occupation:	
\$60,000 or more	13	Farming	562
\$40,000 to \$59,999	14	Other	571
\$20,000 to \$39,999	53		
\$10,000 to \$19,999	113	Principal operators by sex:	
\$7,500 to \$9,999	75	Male	1,108
\$5,000 to \$7,499	125	Female	133
\$2,500 to \$4,999	235		
\$1,000 to \$2,499	305	All operators by highest level of school attended:	
Less than \$1,000	308	None	60
		Elementary	468
Farm production expenses (\$)		Secondary	505
Wages and salaries	2,189,115	College	90
Contract labor	40,960	Graduate	37

(D) Cannot be disclosed. (Z) Less than half of the unit shown. See "Census of Agriculture, Volume 1, Geographic Area Series" for complete footnotes. ¹ Universe is number of municipios in Puerto Rico with item.