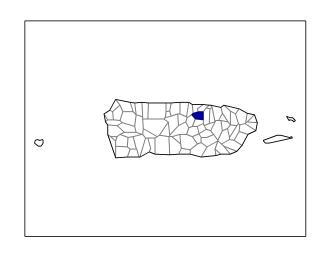


2002 Census of Agriculture Municipio Profile

Toa Alta, Puerto Rico



Number of farms

57 farms in 2002, 121 farms in 1998, down 53 percent.

Land in farms

4,678 cuerdas in 2002, 8,463 cuerdas in 1998, down 45 percent.

Average size of farm

82 cuerdas in 2002, 70 cuerdas in 1998, up 17 percent.

Market Value of Production

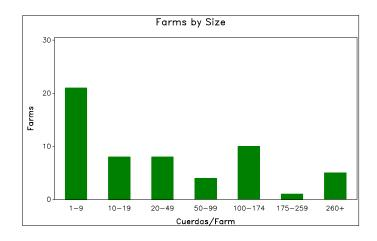
\$3,549,548 in 2002, \$2,743,478 in 1998, up 29 percent. Crop sales accounted for \$724,068 of the total value in 2002. Livestock sales accounted for \$2,825,480 of the total value in 2002.

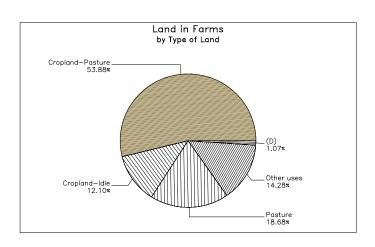
Market Value of Production, average per farm

\$62,273 in 2002, \$22,673 in 1998, up 175 percent.

Government Payments

\$322,927 in 2002, \$59,323 in 1998, up 444 percent.





Toa Alta, Puerto Rico

Ranked items among the 78 Puerto Rico municipios

Item	Quantity	Rank	Universe 1
MARKET VALUE OF AGRICULTURAL PRODUCTS SOLD (\$)			
Total value of agricultural products sold Value of crops including nursery and greenhouse Value of livestock, poultry, and their products	3,549,548 724,068 2,825,480	48 65 25	76 76 76
VALUE OF SALES BY COMMODITY GROUP (\$)			
Horticulture specialities Plantains Coffee Vegetables or melons Fruit Bananas Root crops or tubers Grains Grasses and other crops Poultry and eggs Cattle and calves Milk products Hogs and pigs Sheep and goats Other livestock and other livestock products	517,455 146,600 - 22,450 24,311 - (D) (D) (D) 247,479 2,279,100 15,470 (D)	30 52 - 47 48 - (D) (D) (D) 42 17 59 (D) (D)	64 74 63 71 71 71 70 62 66 66 75 38 73 61
TOP LIVESTOCK INVENTORY ITEMS (number)		(-)	
Poultry Cattle and calves Rabbits Hogs and pigs Horses	(D) 2,736 (D) 533 292	30 25 16 46 6	72 75 59 73 75
TOP CROP ITEMS (cuerdas)			
Plantains Grasses or other crops Oranges Bananas Vegetables	72 34 22 (D) 11	54 70 32 50 48	74 74 68 72 71

Other Municipio Highlights

Economic Characteristics	Quantity	Operator Characteristics	Quantity
Farms by value of sales		Principal operators by primary occupation:	
\$60,000 or more	7	Farming	28
\$40,000 to \$59,999	-	Other	20
\$20,000 to \$39,999	3		
\$10,000 to \$19,999	7	Principal operators by sex:	
\$7,500 to \$9,999	8	Male	53
\$5,000 to \$7,499	7	Female	4
\$2,500 to \$4,999	6		
\$1,000 to \$2,499	12	All operators by highest level of school attended:	
Less than \$1,000	7	None	-
		Elementary	4
Farm production expenses (\$)		Secondary	26
Wages and salaries	760,176	College	10
Contract labor	14,000	Graduate	8

⁽D) Cannot be disclosed. (Z) Less than half of the unit shown. See "Census of Agriculture, Volume 1, Geographic Area Series" for complete footnotes.

¹ Universe is number of municipios in Puerto Rico with item.