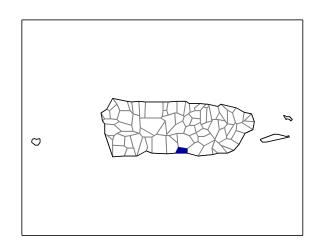


# 2002 Census of Agriculture Municipio Profile

# Santa Isabel, Puerto Rico



#### **Number of farms**

96 farms in 2002, 80 farms in 1998, up 20 percent.

#### Land in farms

10,774 cuerdas in 2002, 8,416 cuerdas in 1998, up 28 percent.

# Average size of farm

112 cuerdas in 2002, 105 cuerdas in 1998, up 7 percent.

#### **Market Value of Production**

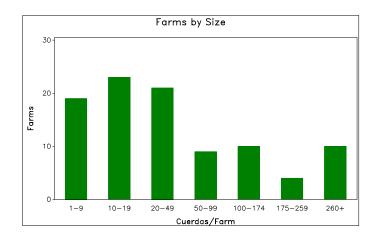
\$22,014,005 in 2002, \$24,088,484 in 1998, down 9 percent. Crop sales accounted for \$19,143,627 of the total value in 2002. Livestock sales accounted for \$2,870,378 of the total value in 2002.

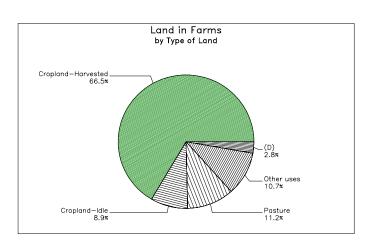
# Market Value of Production, average per farm

\$229,313 in 2002, \$301,106 in 1998, down 24 percent.

# **Government Payments**

\$4,416,321 in 2002, (D) in 1998.





## Santa Isabel, Puerto Rico

Ranked items among the 78 Puerto Rico municipios

Item	Quantity	Rank	Universe 1
MARKET VALUE OF AGRICULTURAL PRODUCTS SOLD (\$)			
Total value of agricultural products sold	22,014,005	5	76
Value of crops including nursery and greenhouse	19,143,627	1	76
Value of livestock, poultry, and their products	2,870,378	24	76
VALUE OF SALES BY COMMODITY GROUP (\$)			
Horticulture specialities	(D)	(D)	64
Plantains	241,536	44	74
Coffee	2,474	58	63
Vegetables or melons	8,845,739	1	71
Fruit	2,421,480	2	71
Bananas	(D)	(D)	71
Root crops or tubers	(D)	(D)	70
Grains	(D)	(D)	62
Grasses and other crops	244,920	16	66
Poultry and eggs	2,146,918	10	66
Cattle and calves	39,560	69	75
Milk products	-	-	38
Hogs and pigs	-	-	73
Sheep and goats	15,985	9	61
Other livestock and other livestock products	667,915	2	66
TOP LIVESTOCK INVENTORY ITEMS (number)			
Poultry	315,224	8	72
Horses	403	2	75
Sheep	(D)	28	69
Cattle and calves	186	71	75
Rabbits <sup>2</sup>	(D)	(D)	59
TOP CROP ITEMS (cuerdas)			
Vegetables	2,683	1	71
Mangoes	(D)	1	52
Grasses or other crops	913	27	74
Bananas	701	5	72
Corn	(D)	1	42

## Other Municipio Highlights

<b>Economic Characteristics</b>	Quantity	Operator Characteristics	Quantity
Farms by value of sales		Principal operators by primary occupation:	
\$60,000 or more	40	Farming	70
\$40,000 to \$59,999	2	Other	20
\$20,000 to \$39,999	4		
\$10,000 to \$19,999	8	Principal operators by sex:	
\$7,500 to \$9,999	8	Male	89
\$5,000 to \$7,499	4	Female	7
\$2,500 to \$4,999	18		
\$1,000 to \$2,499	3	All operators by highest level of school attended:	
Less than \$1,000	9	None	1
, , , , , , , , , , , , , , , , , , ,		Elementary	10
Farm production expenses (\$)		Secondary	42
Wages and salaries	11,506,579	College	23
Contract labor	265,541	Graduate	14

<sup>(</sup>D) Cannot be disclosed. (Z) Less than half of the unit shown. See "Census of Agriculture, Volume 1, Geographic Area Series" for complete footnotes.

<sup>&</sup>lt;sup>1</sup> Universe is number of municipios in Puerto Rico with item.
<sup>2</sup> Items with a rank that cannot be disclosed are separated by a blank line, position in table does not indicate rank.