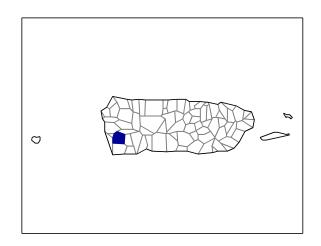


# 2002 Census of Agriculture Municipio Profile

# San Germán, Puerto Rico



#### **Number of farms**

344 farms in 2002, 430 farms in 1998, down 20 percent.

## Land in farms

12,638 cuerdas in 2002, 16,789 cuerdas in 1998, down 25 percent.

## Average size of farm

37 cuerdas in 2002, 39 cuerdas in 1998, down 5 percent.

#### **Market Value of Production**

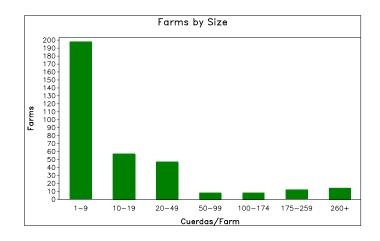
\$4,800,812 in 2002, \$4,299,739 in 1998, up 12 percent. Crop sales accounted for \$2,811,378 of the total value in 2002. Livestock sales accounted for \$1,989,434 of the total value in 2002.

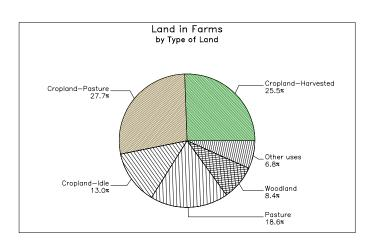
## Market Value of Production, average per farm

\$13,956 in 2002, \$9,999 in 1998, up 40 percent.

### **Government Payments**

\$762,772 in 2002, \$310,644 in 1998, up 146 percent.





## United States Department of Agriculture, Puerto Rico Agricultural Statistics Service

#### San Germán, Puerto Rico

Ranked items among the 78 Puerto Rico municipios

Item	Quantity	Rank	Universe 1
MARKET VALUE OF AGRICULTURAL PRODUCTS SOLD (\$)			
Total value of agricultural products sold	4,800,812	40	76
Value of crops including nursery and greenhouse	2,811,378	29	76
Value of livestock, poultry, and their products	1,989,434	34	76
VALUE OF SALES BY COMMODITY GROUP (\$)			
Horticulture specialities	1,452,359	14	64
Plantains	391,218	35	74
Coffee	522,074	16	63
Vegetables or melons	(D)	(D)	71
Fruit	50,540	39	71
Bananas	98,090	20	71
Root crops or tubers	18,394	40	70
Grains	4,494	35	62
Grasses and other crops	93,463	26	66
Poultry and eggs	1,859	45	66
Cattle and calves	669,740	16	75
Milk products	1,102,400	25	38
Hogs and pigs	51,720	41	73
Sheep and goats	44,485	5	61
Other livestock and other livestock products	119,230	12	66
TOP LIVESTOCK INVENTORY ITEMS (number)			
Cattle and calves	3,759	21	75
Poultry	1,691	39	72
Rabbits	1,288	14	59
Sheep	1,170	4	69
Hogs and pigs	573	41	73
TOP CROP ITEMS (cuerdas)			
Grasses or other crops	1,647	16	74
Coffee	1,066	13	64
Sugarcane	793	3	17
Plantains	192	38	74
Bananas	90	22	72

#### Other Municipio Highlights

Economic Characteristics	Quantity	Operator Characteristics	Quantity
Farms by value of sales		Principal operators by primary occupation:	
\$60,000 or more	12	Farming	119
\$40,000 to \$59,999	5	Other	183
\$20,000 to \$39,999	14		
\$10,000 to \$19,999	21	Principal operators by sex:	
\$7,500 to \$9,999	21	Male	311
\$5,000 to \$7,499	35	Female	33
\$2,500 to \$4,999	53		
\$1,000 to \$2,499	88	All operators by highest level of school attended:	
Less than \$1,000	95	None	10
		Elementary	102
Farm production expenses (\$)		Secondary	150
Wages and salaries	1,300,954	College	27
Contract labor	73,307	Graduate	21

<sup>(</sup>D) Cannot be disclosed. (Z) Less than half of the unit shown. See "Census of Agriculture, Volume 1, Geographic Area Series" for complete footnotes.

<sup>&</sup>lt;sup>1</sup> Universe is number of municipios in Puerto Rico with item.