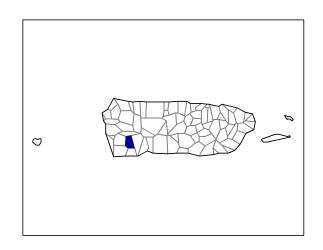


2002 Census of Agriculture Municipio Profile

Sabana Grande, Puerto Rico



Number of farms

134 farms in 2002, 161 farms in 1998, down 17 percent.

Land in farms

6,138 cuerdas in 2002, 9,296 cuerdas in 1998, down 34 percent.

Average size of farm

46 cuerdas in 2002, 58 cuerdas in 1998, down 21 percent.

Market Value of Production

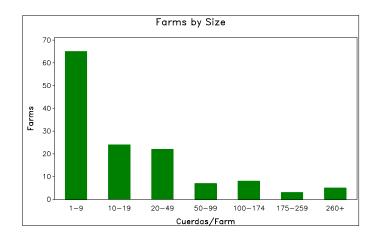
\$1,888,029 in 2002, \$1,418,942 in 1998, up 33 percent. Crop sales accounted for \$1,554,548 of the total value in 2002. Livestock sales accounted for \$333,481 of the total value in 2002.

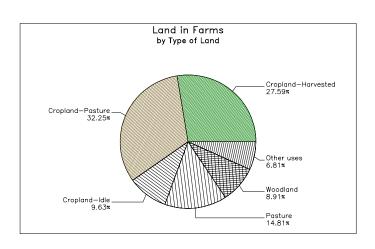
Market Value of Production, average per farm

\$14,090 in 2002, \$8,813 in 1998, up 60 percent.

Government Payments

\$617,033 in 2002, \$146,883 in 1998, up 320 percent.





Sabana Grande, Puerto Rico

Ranked items among the 78 Puerto Rico municipios

Item	Quantity	Rank	Universe ¹
MARKET VALUE OF AGRICULTURAL PRODUCTS SOLD (\$)			
Total value of agricultural products sold	1,888,029	63	76
Value of crops including nursery and greenhouse	1,554,548	46	76
Value of livestock, poultry, and their products	333,481	63	76
VALUE OF SALES BY COMMODITY GROUP (\$)			
Horticulture specialities	-	-	64
Plantains	456,164	31	74
Coffee	288,984	19	63
Vegetables or melons	108,872	32	71
Fruit	60,365	35	71
Bananas	316,293	13	71
Root crops or tubers	36,515	32	70
Grains	36,480	14	62
Grasses and other crops	250,875	15	66
Poultry and eggs	(D)	(D)	66
Cattle and calves	220,299	47	75
Milk products	-	-	38
Hogs and pigs	38,915	45	73
Sheep and goats	(D)	(D)	61
Other livestock and other livestock products	(D)	(D)	66
TOP LIVESTOCK INVENTORY ITEMS (number)			
Cattle and calves	1,703	41	75
Poultry	1,222	44	72
Hogs and pigs	741	35	73
Goats	(D)	14	61
Horses	195	21	75
TOP CROP ITEMS (cuerdas)			
Grasses or other crops	785	36	74
Coffee	525	19	64
Plantains	260	31	74
Bananas	155	16	72
Vegetables	68	24	71

Other Municipio Highlights

Economic Characteristics	Quantity	Operator Characteristics	Quantity
Farms by value of sales		Principal operators by primary occupation:	
\$60,000 or more	7	Farming	63
\$40,000 to \$59,999	3	Other	56
\$20,000 to \$39,999	9		
\$10,000 to \$19,999	15	Principal operators by sex:	
\$7,500 to \$9,999	3	Male	130
\$5,000 to \$7,499	2	Female	4
\$2,500 to \$4,999	25		
\$1,000 to \$2,499	41	All operators by highest level of school attended:	
Less than \$1,000	29	None	4
		Elementary	29
Farm production expenses (\$)		Secondary	72
Wages and salaries	715,679	College	8
Contract labor	99,535	Graduate	9

⁽D) Cannot be disclosed. (Z) Less than half of the unit shown. See "Census of Agriculture, Volume 1, Geographic Area Series" for complete footnotes.

¹ Universe is number of municipios in Puerto Rico with item.