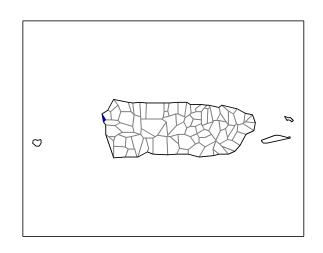


# 2002 Census of Agriculture Municipio Profile

# Rincón, Puerto Rico



#### **Number of farms**

71 farms in 2002, 118 farms in 1998, down 40 percent.

#### Land in farms

3,416 cuerdas in 2002, 6,226 cuerdas in 1998, down 45 percent.

# Average size of farm

48 cuerdas in 2002, 53 cuerdas in 1998, down 9 percent.

#### **Market Value of Production**

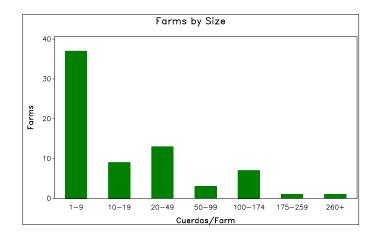
\$999,114 in 2002, \$1,843,889 in 1998, down 46 percent. Crop sales accounted for \$172,598 of the total value in 2002. Livestock sales accounted for \$826,516 of the total value in 2002.

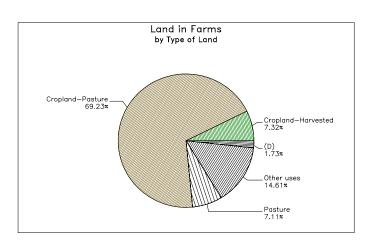
# Market Value of Production, average per farm

\$14,072 in 2002, \$15,626 in 1998, down 10 percent.

# **Government Payments**

\$182,332 in 2002, (D) in 1998.





## Rincón, Puerto Rico

Ranked items among the 78 Puerto Rico municipios

Item	Quantity	Rank	Universe 1
MARKET VALUE OF AGRICULTURAL PRODUCTS SOLD (\$)			
Total value of agricultural products sold	999,114	70	76
Value of crops including nursery and greenhouse	172,598	72	76
Value of livestock, poultry, and their products	826,516	50	76
VALUE OF SALES BY COMMODITY GROUP (\$)			
Horticulture specialities	_	-	64
Plantains	58,962	61	74
Coffee	19,423	39	63
Vegetables or melons	(D)	(D)	71
Fruit	31,951	43	71
Bananas	13,915	44	71
Root crops or tubers	14,102	44	70
Grains	(D)	(D)	62
Grasses and other crops	13,000	49	66
Poultry and eggs	31	62	66
Cattle and calves	(D)	(D)	75
Milk products	(D)	(D)	38
Hogs and pigs	15,355	60	73
Sheep and goats	(D)	(D)	61
Other livestock and other livestock products	(D)	(D)	66
TOP LIVESTOCK INVENTORY ITEMS (number)			
Cattle and calves	1,645	45	75
Hogs and pigs	443	50	73
Poultry	287	63	72
Horses	111	38	75
Sheep	91	44	69
TOP CROP ITEMS (cuerdas)			
Grasses or other crops	77	66	74
Plantains	54	59	74
Coffee	37	43	64
Mangoes	(D)	6	52
Bananas	23	46	72

## Other Municipio Highlights

<b>Economic Characteristics</b>	Quantity	Operator Characteristics	Quantity
Farms by value of sales		Principal operators by primary occupation:	
\$60,000 or more	2	Farming	37
\$40,000 to \$59,999	1	Other	30
\$20,000 to \$39,999	4		
\$10,000 to \$19,999	6	Principal operators by sex:	
\$7,500 to \$9,999	_	Male	71
\$5,000 to \$7,499	2	Female	-
\$2,500 to \$4,999	15		
\$1,000 to \$2,499	24	All operators by highest level of school attended:	
Less than \$1,000	17	None	_
		Elementary	17
Farm production expenses (\$)		Secondary	35
Wages and salaries	267.401	College	8
Contract labor	(D)	Graduate	7

<sup>(</sup>D) Cannot be disclosed. (Z) Less than half of the unit shown. See "Census of Agriculture, Volume 1, Geographic Area Series" for complete footnotes.

<sup>&</sup>lt;sup>1</sup> Universe is number of municipios in Puerto Rico with item.