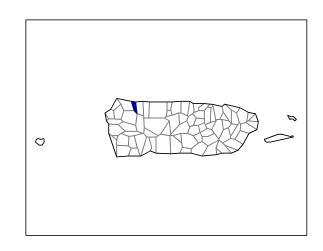


2002 Census of Agriculture Municipio Profile

Quebradillas, Puerto Rico



Number of farms

97 farms in 2002, 117 farms in 1998, down 17 percent.

Land in farms

4,678 cuerdas in 2002, 7,882 cuerdas in 1998, down 41 percent.

Average size of farm

48 cuerdas in 2002, 67 cuerdas in 1998, down 28 percent.

Market Value of Production

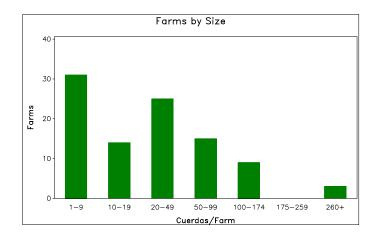
\$6,906,015 in 2002, \$9,888,762 in 1998, down 30 percent. Crop sales accounted for \$132,569 of the total value in 2002. Livestock sales accounted for \$6,773,446 of the total value in 2002.

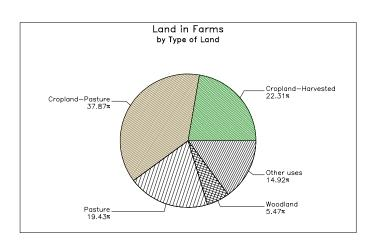
Market Value of Production, average per farm

\$71,196 in 2002, \$84,519 in 1998, down 16 percent.

Government Payments

\$562,524 in 2002, \$409,002 in 1998, up 38 percent.





Quebradillas, Puerto Rico

Ranked items among the 78 Puerto Rico municipios

Item	Quantity	Rank	Universe 1
MARKET VALUE OF AGRICULTURAL PRODUCTS SOLD (\$)			
Total value of agricultural products sold	6,906,015	28	76
Value of crops including nursery and greenhouse	132,569	74	76
Value of livestock, poultry, and their products	6,773,446	13	76
VALUE OF SALES BY COMMODITY GROUP (\$)			
Horticulture specialities	-	-	64
Plantains	59,990	60	74
Coffee	(D)	(D)	63
Vegetables or melons	(D)	(D)	71
Fruit	22,126	51	71
Bananas	(D)	(D)	71
Root crops or tubers	(D)	(D)	70
Grains	-	-	62
Grasses and other crops	39,735	36	66
Poultry and eggs	800	52	66
Cattle and calves	614,613	18	75
Milk products	6,068,573	9	38
Hogs and pigs	83,460	27	73
Sheep and goats	2,840	44	61
Other livestock and other livestock products	3,160	55	66
TOP LIVESTOCK INVENTORY ITEMS (number)			
Cattle and calves	5,594	16	75
Hogs and pigs	974	25	73
Poultry	594	58	72
Sheep	166	33	69
Goats	73	35	61
TOP CROP ITEMS (cuerdas)			
Grasses or other crops	1,131	22	74
Plantains	58	56	74
Coffee	14	49	64
Other fruits ²	(D)	(D)	45
Bananas ²	(D)	(D)	72

Other Municipio Highlights

Economic Characteristics	Quantity	Operator Characteristics	Quantity
Farms by value of sales		Principal operators by primary occupation:	
\$60,000 or more	21	Farming	56
\$40,000 to \$59,999	1	Other	32
\$20,000 to \$39,999	7		
\$10,000 to \$19,999	12	Principal operators by sex:	
\$7,500 to \$9,999	3	Male	94
\$5,000 to \$7,499	13	Female	3
\$2,500 to \$4,999	13		
\$1,000 to \$2,499	5	All operators by highest level of school attended:	
Less than \$1,000	22	None	4
		Elementary	9
Farm production expenses (\$)		Secondary	66
Wages and salaries	839,686	College	9
Contract labor	229,138	Graduate	8

⁽D) Cannot be disclosed. (Z) Less than half of the unit shown. See "Census of Agriculture, Volume 1, Geographic Area Series" for complete footnotes.

¹ Universe is number of municipios in Puerto Rico with item.
² Items with a rank that cannot be disclosed are separated by a blank line, position in table does not indicate rank.