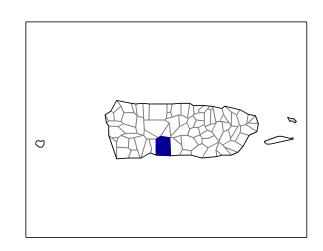


# 2002 Census of Agriculture Municipio Profile

# Ponce, Puerto Rico



#### **Number of farms**

318 farms in 2002, 455 farms in 1998, down 30 percent.

#### Land in farms

17,835 cuerdas in 2002, 11,655 cuerdas in 1998, up 53 percent.

# Average size of farm

56 cuerdas in 2002, 26 cuerdas in 1998, up 115 percent.

#### **Market Value of Production**

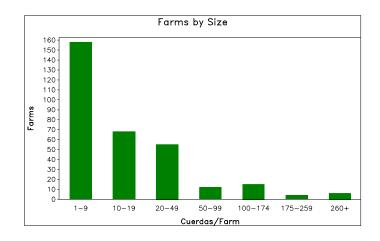
\$6,580,317 in 2002, \$6,469,293 in 1998, up 2 percent. Crop sales accounted for \$5,563,525 of the total value in 2002. Livestock sales accounted for \$1,016,792 of the total value in 2002.

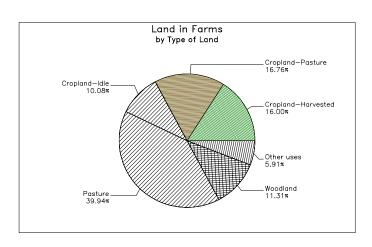
# Market Value of Production, average per farm

\$20,693 in 2002, \$14,218 in 1998, up 46 percent.

# **Government Payments**

\$824,421 in 2002, \$942,661 in 1998, down 13 percent.





### Ponce, Puerto Rico

Ranked items among the 78 Puerto Rico municipios

Kankeu items among the 76 Fuerto Kico municipios				
Item	Quantity	Rank	Universe <sup>1</sup>	
MARKET VALUE OF AGRICULTURAL PRODUCTS SOLD (\$)				
Total value of agricultural products sold	6,580,317	30	76	
Value of crops including nursery and greenhouse	5,563,525	16	76	
Value of livestock, poultry, and their products	1,016,792	46	76	
VALUE OF SALES BY COMMODITY GROUP (\$)				
Horticulture specialities	2,272,340	8	64	
Plantains	285,230	41	74	
Coffee	1,443,707	10	63	
Vegetables or melons	66,983	37	71	
Fruit	(D)	(D)	71	
Bananas	(D)	(D)	71	
Root crops or tubers	28,367	34	70	
Grains	1,748	47	62	
Grasses and other crops	(D)	(D)	66	
Poultry and eggs	1,043	50	66	
Cattle and calves	528,951	24	75	
Milk products	_	-	38	
Hogs and pigs	49,805	43	73	
Sheep and goats	6,503	31	61	
Other livestock and other livestock products	430,490	4	66	
TOP LIVESTOCK INVENTORY ITEMS (number)				
Cattle and calves	6,073	13	75	
Poultry	975	48	72	
Hogs and pigs	702	36	73	
Rabbits	642	24	59	
Horses	201	17	75	
TOP CROP ITEMS (cuerdas)				
Coffee	1,835	11	64	
Grasses or other crops	(D)	52	74	
Mangoes	(D)	3	52	
Plantains	131	47	74	
Palm trees <sup>2</sup>	(D)	(D)	54	

# Other Municipio Highlights

Economic Characteristics	Quantity	Operator Characteristics	Quantity
Farms by value of sales		Principal operators by primary occupation:	
\$60,000 or more	9	Farming	140
\$40,000 to \$59,999	7	Other	149
\$20,000 to \$39,999	14		
\$10,000 to \$19,999	22	Principal operators by sex:	
\$7,500 to \$9,999	25	Male	288
\$5,000 to \$7,499	41	Female	30
\$2,500 to \$4,999	58		
\$1,000 to \$2,499	78	All operators by highest level of school attended:	
Less than \$1,000	64	None	16
		Elementary	108
Farm production expenses (\$)		Secondary	128
Wages and salaries	2,361,602	College	25
Contract labor	(D)	Graduate	15

<sup>(</sup>D) Cannot be disclosed. (Z) Less than half of the unit shown. See "Census of Agriculture, Volume 1, Geographic Area Series" for complete footnotes.

<sup>&</sup>lt;sup>1</sup> Universe is number of municipios in Puerto Rico with item.
<sup>2</sup> Items with a rank that cannot be disclosed are separated by a blank line, position in table does not indicate rank.