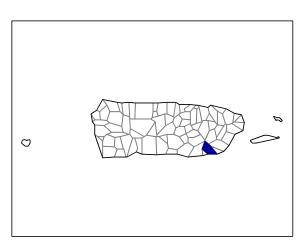


# 2002 Census of Agriculture Municipio Profile

## Patillas, Puerto Rico



## Number of farms

104 farms in 2002, 147 farms in 1998, down 29 percent.

### Land in farms

4,768 cuerdas in 2002, 9,567 cuerdas in 1998, down 50 percent.

### Average size of farm

46 cuerdas in 2002, 65 cuerdas in 1998, down 29 percent.

### **Market Value of Production**

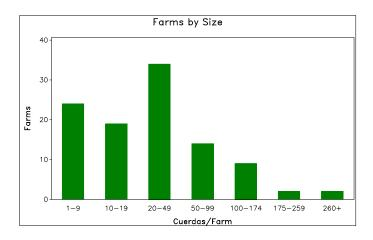
\$5,190,644 in 2002, \$1,307,002 in 1998, up 297 percent. Crop sales accounted for \$4,910,276 of the total value in 2002. Livestock sales accounted for \$280,368 of the total value in 2002.

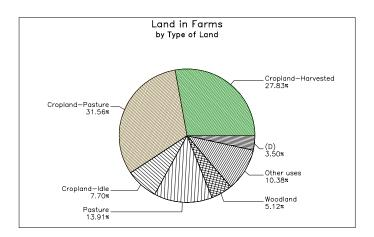
## Market Value of Production, average per farm

\$49,910 in 2002, \$8,891 in 1998, up 461 percent.

#### **Government Payments**

\$439,784 in 2002, \$187,052 in 1998, up 135 percent.





#### Patillas, Puerto Rico

#### Ranked items among the 78 Puerto Rico municipios

Item	Quantity	Rank	Universe <sup>1</sup>
MARKET VALUE OF AGRICULTURAL PRODUCTS SOLD (\$)			
Total value of agricultural products sold Value of crops including nursery and greenhouse Value of livestock, poultry, and their products	5,190,644 4,910,276 280,368	38 20 66	76 76 76
VALUE OF SALES BY COMMODITY GROUP (\$)			
Horticulture specialities Plantains Coffee Vegetables or melons Fruit Bananas Root crops or tubers Grains Grasses and other crops Poultry and eggs Cattle and calves Milk products Hogs and pigs Sheep and goats	3,750,000 799,629 76,154 44,322 58,392 75,354 77,481 6,694 22,250 (D) 195,797 55,105 2,716	4 20 29 43 36 25 21 32 42 (D) 50 	64 74 63 71 71 71 70 62 66 66 75 38 73 61
Other livestock and other livestock products	24,200	36	66
TOP LIVESTOCK INVENTORY ITEMS (number)			
Cattle and calves Poultry Hogs and pigs Hives of bees Horses	1,183 860 784 (D) 153	60 51 31 2 30	75 72 73 28 75
TOP CROP ITEMS (cuerdas)			
Grasses or other crops Plantains Coffee Sugarcane Oranges	493 450 193 (D) 64	45 20 25 10 16	74 74 64 17 68

#### **Other Municipio Highlights**

<b>Economic Characteristics</b>	Quantity	<b>Operator Characteristics</b>	Quantity
Farms by value of sales		Principal operators by primary occupation:	
\$60,000 or more	6	Farming	53
\$40,000 to \$59,999	5	Other	38
\$20,000 to \$39,999	11		
\$10,000 to \$19,999	10	Principal operators by sex:	
\$7,500 to \$9,999	5	Male	97
\$5,000 to \$7,499	16	Female	7
\$2,500 to \$4,999	20		
\$1,000 to \$2,499	12	All operators by highest level of school attended:	
Less than \$1,000	19	None	4
	-	Elementary	32
Farm production expenses (\$)		Secondary	44
Wages and salaries	570,985	College	11
Contract labor	12,800	Graduate	6

(D) Cannot be disclosed. (Z) Less than half of the unit shown. See "Census of Agriculture, Volume 1, Geographic Area Series" for complete footnotes. <sup>1</sup> Universe is number of municipios in Puerto Rico with item.