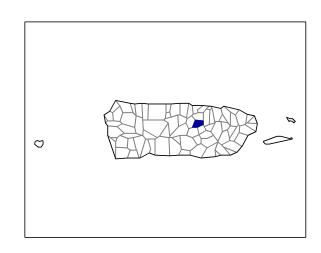


2002 Census of Agriculture Municipio Profile

Naranjito, Puerto Rico



Number of farms

231 farms in 2002, 290 farms in 1998, down 20 percent.

Land in farms

6,913 cuerdas in 2002, 10,365 cuerdas in 1998, down 33 percent.

Average size of farm

30 cuerdas in 2002, 36 cuerdas in 1998, down 17 percent.

Market Value of Production

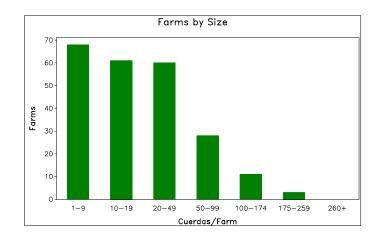
\$4,272,327 in 2002, \$6,906,465 in 1998, down 38 percent. Crop sales accounted for \$2,446,253 of the total value in 2002. Livestock sales accounted for \$1,826,074 of the total value in 2002.

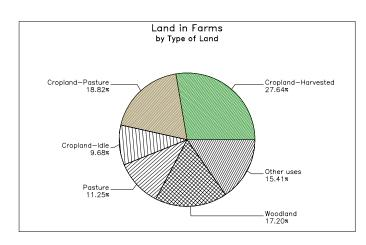
Market Value of Production, average per farm

\$18,495 in 2002, \$23,815 in 1998, down 22 percent.

Government Payments

\$491,684 in 2002, \$367,232 in 1998, up 34 percent.





Naranjito, Puerto Rico

Ranked items among the 78 Puerto Rico municipios

Item	Quantity	Rank	Universe 1
MARKET VALUE OF AGRICULTURAL PRODUCTS SOLD (\$)			
Total value of agricultural products sold	4,272,327	44	76
Value of crops including nursery and greenhouse	2,446,253	35	76
Value of livestock, poultry, and their products	1,826,074	37	76
VALUE OF SALES BY COMMODITY GROUP (\$)			
Horticulture specialities	146,800	48	64
Plantains	1,658,747	11	74
Coffee	28,350	33	63
Vegetables or melons	270,929	16	71
Fruit	85,801	26	71
Bananas	39,321	32	71
Root crops or tubers	196,030	8	70
Grains	(D)	(D)	62
Grasses and other crops	(D)	(D)	66
Poultry and eggs	1,342,557	14	66
Cattle and calves	271,940	40	75
Milk products	-	-	38
Hogs and pigs	81,872	28	73
Sheep and goats	(D)	(D)	61
Other livestock and other livestock products	111,055	13	66
TOP LIVESTOCK INVENTORY ITEMS (number)			
Poultry	155,263	13	72
Rabbits	3,789	5	59
Cattle and calves	1,220	57	75
Hogs and pigs	749	33	73
Sheep	254	27	69
TOP CROP ITEMS (cuerdas)			
Plantains	1,046	8	74
Grasses or other crops	539	43	74
Vegetables	164	11	71
Coffee	94	32	64
Bananas	58	30	72

Other Municipio Highlights

Economic Characteristics	Quantity	Operator Characteristics	Quantity
Farms by value of sales		Principal operators by primary occupation:	
\$60,000 or more	13	Farming	141
\$40,000 to \$59,999	10	Other	70
\$20,000 to \$39,999	22		
\$10,000 to \$19,999	39	Principal operators by sex:	
\$7,500 to \$9,999	19	Male	207
\$5,000 to \$7,499	20	Female	24
\$2,500 to \$4,999	42		
\$1,000 to \$2,499	26	All operators by highest level of school attended:	
Less than \$1,000	40	None	4
•		Elementary	74
Farm production expenses (\$)		Secondary	90
Wages and salaries	940,162	College	21
Contract labor	47,762	Graduate	23

⁽D) Cannot be disclosed. (Z) Less than half of the unit shown. See "Census of Agriculture, Volume 1, Geographic Area Series" for complete footnotes.

¹ Universe is number of municipios in Puerto Rico with item.