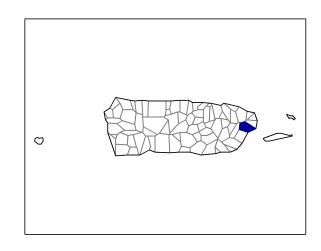


2002 Census of Agriculture Municipio Profile

Naguabo, Puerto Rico



Number of farms

102 farms in 2002, 142 farms in 1998, down 28 percent.

Land in farms

10,227 cuerdas in 2002, 13,831 cuerdas in 1998, down 26 percent.

Average size of farm

100 cuerdas in 2002, 97 cuerdas in 1998, up 3 percent.

Market Value of Production

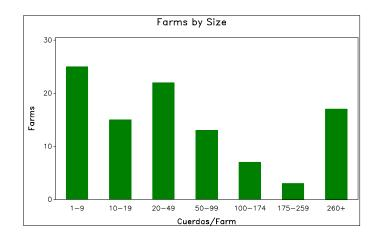
\$8,639,179 in 2002, \$10,829,458 in 1998, down 20 percent. Crop sales accounted for \$536,721 of the total value in 2002. Livestock sales accounted for \$8,102,458 of the total value in 2002.

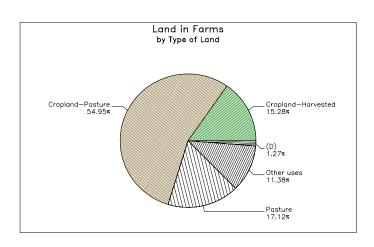
Market Value of Production, average per farm

\$84,698 in 2002, \$76,264 in 1998, up 11 percent.

Government Payments

\$659,081 in 2002, \$487,129 in 1998, up 35 percent.





Naguabo, Puerto Rico

Ranked items among the 78 Puerto Rico municipios

Item	Quantity	Rank	Universe 1
MARKET VALUE OF AGRICULTURAL PRODUCTS SOLD (\$)			
Total value of agricultural products sold	8,639,179	19	76
Value of crops including nursery and greenhouse	536,721	67	76
Value of livestock, poultry, and their products	8,102,458	11	76
VALUE OF SALES BY COMMODITY GROUP (\$)			
Horticulture specialities	200,450	43	64
Plantains	252,369	42	74
Coffee	4,896	49	63
Vegetables or melons	16,046	52	71
Fruit	5,162	58	71
Bananas	12,115	46	71
Root crops or tubers	34,955	33	70
Grains	972	54	62
Grasses and other crops	9,756	53	66
Poultry and eggs	228	59	66
Cattle and calves	1,332,101	6	75
Milk products	6,715,935	7	38
Hogs and pigs	32,020	51	73
Sheep and goats	13,720	16	61
Other livestock and other livestock products	8,454	45	66
TOP LIVESTOCK INVENTORY ITEMS (number)			
Cattle and calves	9,206	5	75
Poultry	684	55	72
Rabbits	372	29	59
Hogs and pigs	350	55	73
Sheep	292	20	69
TOP CROP ITEMS (cuerdas)			
Grasses or other crops	1,279	20	74
Plantains	224	35	74
Bananas	30	42	72
Coffee	20	46	64
Lemons and limes ²	(D)	(D)	54

Other Municipio Highlights

Economic Characteristics	Quantity	Operator Characteristics	Quantity
Farms by value of sales		Principal operators by primary occupation:	
\$60,000 or more	21	Farming	62
\$40,000 to \$59,999	3	Other	34
\$20,000 to \$39,999	8		
\$10,000 to \$19,999	9	Principal operators by sex:	
\$7,500 to \$9,999	_	Male	96
\$5,000 to \$7,499	13	Female	6
\$2,500 to \$4,999	17		
\$1,000 to \$2,499	9	All operators by highest level of school attended:	
Less than \$1,000	22	None	4
		Elementary	22
Farm production expenses (\$)		Secondary	59
Wages and salaries	1,470,063	College	6
Contract labor	85,862	Graduate	9

⁽D) Cannot be disclosed. (Z) Less than half of the unit shown. See "Census of Agriculture, Volume 1, Geographic Area Series" for complete footnotes.

¹ Universe is number of municipios in Puerto Rico with item.
² Items with a rank that cannot be disclosed are separated by a blank line, position in table does not indicate rank.