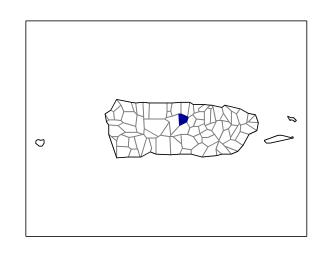


2002 Census of Agriculture Municipio Profile

Morovis, Puerto Rico



Number of farms

314 farms in 2002, 325 farms in 1998, down 3 percent.

Land in farms

12,593 cuerdas in 2002, 16,568 cuerdas in 1998, down 24 percent.

Average size of farm

40 cuerdas in 2002, 51 cuerdas in 1998, down 22 percent.

Market Value of Production

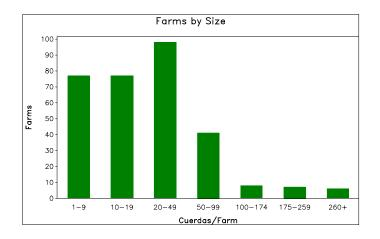
\$10,284,446 in 2002, \$11,879,027 in 1998, down 13 percent. Crop sales accounted for \$2,671,885 of the total value in 2002. Livestock sales accounted for \$7,612,561 of the total value in 2002.

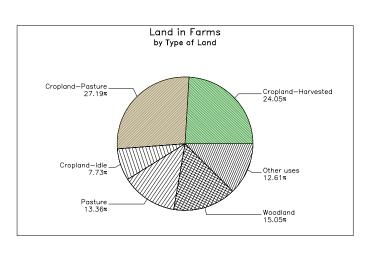
Market Value of Production, average per farm

\$32,753 in 2002, \$36,551 in 1998, down 10 percent.

Government Payments

\$821,275 in 2002, \$457,313 in 1998, up 80 percent.





Morovis, Puerto Rico

Ranked items among the 78 Puerto Rico municipios

Item	Quantity	Rank	Universe 1
MARKET VALUE OF AGRICULTURAL PRODUCTS SOLD (\$)			
Total value of agricultural products sold	10,284,446	17	76
Value of crops including nursery and greenhouse	2,671,885	33	76
Value of livestock, poultry, and their products	7,612,561	12	76
VALUE OF SALES BY COMMODITY GROUP (\$)			
Horticulture specialities	(D)	(D)	64
Plantains	1,439,001	13	74
Coffee	234,976	21	63
Vegetables or melons	202,588	21	71
Fruit	62,708	33	71
Bananas	86,527	22	71
Root crops or tubers	82,032	19	70
Grains	(D)	(D)	62
Grasses and other crops	412,340	8	66
Poultry and eggs	(D)	(D)	66
Cattle and calves	(D)	(D)	75
Milk products	3,521,868	12	38
Hogs and pigs	212,512	11	73
Sheep and goats	15,335	11	61
Other livestock and other livestock products	56,820	19	66
TOP LIVESTOCK INVENTORY ITEMS (number)			
Poultry	(D)	10	72
Cattle and calves	4,770	18	75
Hogs and pigs	1,783	12	73
Rabbits	343	34	59
Horses	278	7	75
TOP CROP ITEMS (cuerdas)			
Grasses or other crops	2,099	11	74
Plantains	737	13	74
Coffee	402	21	64
Vegetables	133	14	71
Bananas	83	24	72

Other Municipio Highlights

Economic Characteristics	Quantity	Operator Characteristics	Quantity
Farms by value of sales		Principal operators by primary occupation:	
\$60,000 or more	23	Farming	142
\$40,000 to \$59,999	_	Other	140
\$20,000 to \$39,999	22		
\$10,000 to \$19,999	35	Principal operators by sex:	
\$7,500 to \$9,999	15	Male	282
\$5,000 to \$7,499	23	Female	32
\$2,500 to \$4,999	61		
\$1,000 to \$2,499	57	All operators by highest level of school attended:	
Less than \$1,000	78	None	15
		Elementary	99
Farm production expenses (\$)		Secondary	133
Wages and salaries	1,774,196	College	10
Contract labor	16,500	Graduate	26

⁽D) Cannot be disclosed. (Z) Less than half of the unit shown. See "Census of Agriculture, Volume 1, Geographic Area Series" for complete footnotes.

¹ Universe is number of municipios in Puerto Rico with item.