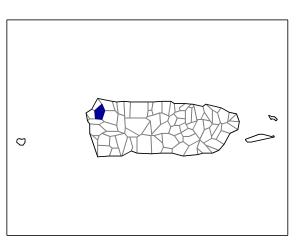


# 2002 Census of Agriculture Municipio Profile

# Moca, Puerto Rico



# Number of farms

266 farms in 2002, 427 farms in 1998, down 38 percent.

### Land in farms

8,987 cuerdas in 2002, 13,856 cuerdas in 1998, down 35 percent.

### Average size of farm

34 cuerdas in 2002, 32 cuerdas in 1998, up 6 percent.

### **Market Value of Production**

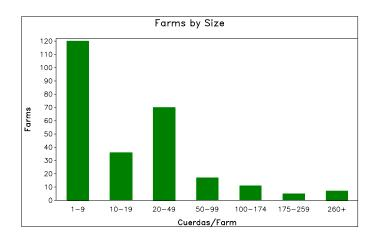
\$5,381,499 in 2002, \$5,215,099 in 1998, up 3 percent. Crop sales accounted for \$2,724,672 of the total value in 2002. Livestock sales accounted for \$2,656,827 of the total value in 2002.

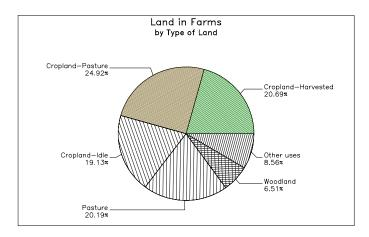
# Market Value of Production, average per farm

\$20,231 in 2002, \$12,213 in 1998, up 66 percent.

#### **Government Payments**

\$643,524 in 2002, \$396,516 in 1998, up 62 percent.





#### Moca, Puerto Rico

#### Ranked items among the 78 Puerto Rico municipios

Item	Quantity	Rank	Universe <sup>1</sup>
MARKET VALUE OF AGRICULTURAL PRODUCTS SOLD (\$)			
Total value of agricultural products sold Value of crops including nursery and greenhouse Value of livestock, poultry, and their products	5,381,499 2,724,672 2,656,827	37 31 26	76 76 76
VALUE OF SALES BY COMMODITY GROUP (\$)			
Horticulture specialities Plantains Coffee Vegetables or melons Fruit Bananas Root crops or tubers Grains Grasses and other crops Poultry and eggs Cattle and calves Milk products Hogs and pigs Sheep and goats Other livestock and other livestock products	150,304 1,841,514 194,466 8,508 64,901 78,044 186,436 30,236 167,584 600,113 552,560 1,407,049 49,840 (D) 38,010	47 6 23 63 32 24 10 16 17 20 21 22 42 (D) 28	64 74 63 71 71 71 70 62 66 66 66 65 38 73 61 66
TOP LIVESTOCK INVENTORY ITEMS (number)			
Poultry Cattle and calves Hogs and pigs Rabbits Sheep	19,639 2,665 761 (D) (D)	28 28 32 38 39	72 75 73 59 69
TOP CROP ITEMS (cuerdas)			
Plantains Grasses or other crops Coffee Oranges Sugarcane	807 704 319 63 53	11 38 23 17 13	74 74 64 68 17

#### **Other Municipio Highlights**

<b>Economic Characteristics</b>	Quantity	<b>Operator Characteristics</b>	Quantity
Farms by value of sales		Principal operators by primary occupation:	
\$60,000 or more	15	Farming	138
\$40,000 to \$59,999	12	Other	107
\$20,000 to \$39,999	24		
\$10,000 to \$19,999	25	Principal operators by sex:	
\$7,500 to \$9,999	26	Male	253
\$5,000 to \$7,499	23	Female	13
\$2,500 to \$4,999	37		
\$1,000 to \$2,499	49	All operators by highest level of school attended:	
Less than \$1,000	55	None	19
		Elementary	70
Farm production expenses (\$)		Secondary	105
Wages and salaries	1,197,379	College	35
Contract labor	6,850	Graduate	18

(D) Cannot be disclosed. (Z) Less than half of the unit shown. See "Census of Agriculture, Volume 1, Geographic Area Series" for complete footnotes. <sup>1</sup> Universe is number of municipios in Puerto Rico with item.