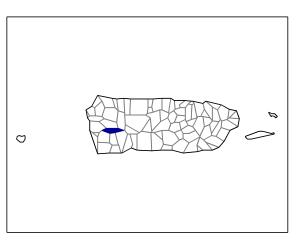


# 2002 Census of Agriculture Municipio Profile

# Maricao, Puerto Rico



## Number of farms

439 farms in 2002, 483 farms in 1998, down 9 percent.

#### Land in farms

9,911 cuerdas in 2002, 12,456 cuerdas in 1998, down 20 percent.

## Average size of farm

23 cuerdas in 2002, 26 cuerdas in 1998, down 12 percent.

## **Market Value of Production**

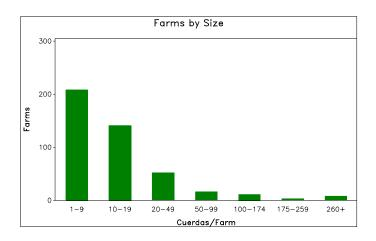
\$4,696,019 in 2002, \$4,912,803 in 1998, down 4 percent. Crop sales accounted for \$4,648,545 of the total value in 2002. Livestock sales accounted for \$47,474 of the total value in 2002.

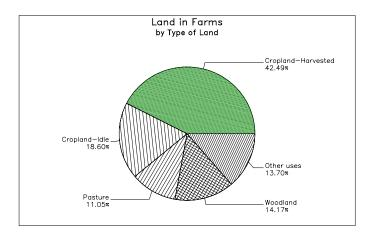
# Market Value of Production, average per farm

\$10,697 in 2002, \$10,171 in 1998, up 5 percent.

#### **Government Payments**

\$745,749 in 2002, \$734,687 in 1998, up 2 percent.





#### Maricao, Puerto Rico

#### Ranked items among the 78 Puerto Rico municipios

Item	Quantity	Rank	Universe <sup>1</sup>
MARKET VALUE OF AGRICULTURAL PRODUCTS SOLD (\$)			
Total value of agricultural products sold Value of crops including nursery and greenhouse Value of livestock, poultry, and their products	4,696,019 4,648,545 47,474	41 21 75	76 76 76
VALUE OF SALES BY COMMODITY GROUP (\$)			
Horticulture specialities Plantains Coffee Vegetables or melons Fruit Bananas Root crops or tubers Grains Grasses and other crops Poultry and eggs Cattle and calves Milk products Hogs and pigs Sheep and goats Other livestock and other livestock products	(D) 598,629 3,178,018 (D) 373,901 470,960 12,561 1,551 2,375 24,595 9,660 - 8,090 - (D)	(D) 23 5 (D) 10 10 48 48 63 33 74 - 66 (D)	64 74 63 71 71 71 70 62 66 66 66 65 38 73 61 66
TOP LIVESTOCK INVENTORY ITEMS (number)			
Poultry Rabbits Hogs and pigs Horses Cattle and calves	2,019 (D) 131 34 33	37 27 64 73 74	72 59 73 75 75
TOP CROP ITEMS (cuerdas)			
Coffee Bananas Oranges Plantains Avocados	3,927 608 389 334 28	5 6 6 24 9	64 72 68 74 66

#### **Other Municipio Highlights**

<b>Economic Characteristics</b>	Quantity	<b>Operator Characteristics</b>	Quantity
Farms by value of sales		Principal operators by primary occupation:	
\$60,000 or more	13	Farming	215
\$40,000 to \$59,999	13	Other	179
\$20,000 to \$39,999	18		
\$10,000 to \$19,999	40	Principal operators by sex:	
\$7,500 to \$9,999	22	Male	397
\$5,000 to \$7,499	40	Female	42
\$2,500 to \$4,999	75		
\$1,000 to \$2,499	93	All operators by highest level of school attended:	
Less than \$1,000	125	None	24
		Elementary	157
Farm production expenses (\$)		Secondary	189
Wages and salaries	1,946,078	College	21
Contract labor	19,350	Graduate	15

(D) Cannot be disclosed. (Z) Less than half of the unit shown. See "Census of Agriculture, Volume 1, Geographic Area Series" for complete footnotes. <sup>1</sup> Universe is number of municipios in Puerto Rico with item.