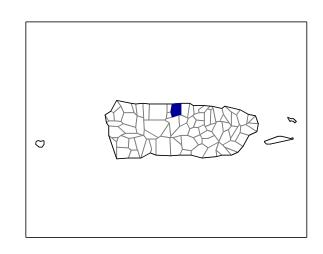


2002 Census of Agriculture Municipio Profile

Manatí, Puerto Rico



Number of farms

64 farms in 2002, 84 farms in 1998, down 24 percent.

Land in farms

11,149 cuerdas in 2002, 12,818 cuerdas in 1998, down 13 percent.

Average size of farm

174 cuerdas in 2002, 153 cuerdas in 1998, up 14 percent.

Market Value of Production

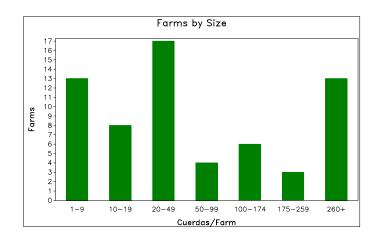
\$13,056,027 in 2002, \$12,692,436 in 1998, up 3 percent. Crop sales accounted for \$2,906,967 of the total value in 2002. Livestock sales accounted for \$10,149,060 of the total value in 2002.

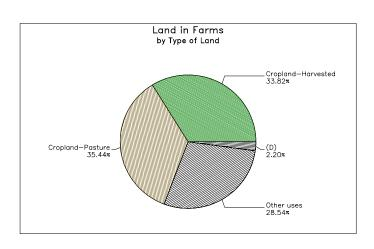
Market Value of Production, average per farm

\$204,000 in 2002, \$151,100 in 1998, up 35 percent.

Government Payments

\$1,123,820 in 2002, \$312,415 in 1998, up 260 percent.





Manatí, Puerto Rico

Ranked items among the 78 Puerto Rico municipios

Item	Quantity	Rank	Universe 1
MARKET VALUE OF AGRICULTURAL PRODUCTS SOLD (\$)			
Total value of agricultural products sold	13,056,027	11	76
Value of crops including nursery and greenhouse	2,906,967	28	76
Value of livestock, poultry, and their products	10,149,060	9	76
VALUE OF SALES BY COMMODITY GROUP (\$)			
Horticulture specialities	-	-	64
Plantains	112,290	55	74
Coffee	-	-	63
Vegetables or melons	(D)	(D)	71
Fruit	23,920	49	71
Bananas	(D)	(D)	71
Root crops or tubers	2,118	66	70
Grains	(D)	(D)	62
Grasses and other crops	697,600	5	66
Poultry and eggs	(D)	(D)	66
Cattle and calves	(D)	(D)	75
Milk products	8,142,240	5	38
Hogs and pigs	(D)	(D)	73
Sheep and goats	(D)	(D)	61
Other livestock and other livestock products	(D)	(D)	66
TOP LIVESTOCK INVENTORY ITEMS (number)			
Cattle and calves	8,498	6	75
Hogs and pigs	(D)	4	73
Poultry	335	62	72
Sheep	134	37	69
Horses	32	74	75
TOP CROP ITEMS (cuerdas)			
Grasses or other crops	2,697	7	74
Pineapples	1,148	1	17
Plantains	92	51	74
Coconuts	(D)	3	45
Oranges	16	38	68

Other Municipio Highlights

Economic Characteristics	Quantity	Operator Characteristics	Quantity
Farms by value of sales		Principal operators by primary occupation:	
\$60,000 or more	22	Farming	40
\$40,000 to \$59,999	2	Other	17
\$20,000 to \$39,999	4		
\$10,000 to \$19,999	7	Principal operators by sex:	
\$7,500 to \$9,999	3	Male	60
\$5,000 to \$7,499	5	Female	4
\$2,500 to \$4,999	9		
\$1,000 to \$2,499	2	All operators by highest level of school attended:	
Less than \$1,000	10	None	1
		Elementary	17
Farm production expenses (\$)		Secondary	22
Wages and salaries	1,774,524	College	17
Contract labor	(D)	Graduate	4

⁽D) Cannot be disclosed. (Z) Less than half of the unit shown. See "Census of Agriculture, Volume 1, Geographic Area Series" for complete footnotes.

¹ Universe is number of municipios in Puerto Rico with item.