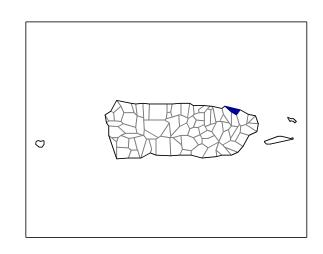


2002 Census of Agriculture Municipio Profile

Loíza, Puerto Rico



Number of farms

24 farms in 2002, 24 farms in 1998, unchanged.

Land in farms

1,453 cuerdas in 2002, 1,989 cuerdas in 1998, down 27 percent.

Average size of farm

61 cuerdas in 2002, 83 cuerdas in 1998, down 27 percent.

Market Value of Production

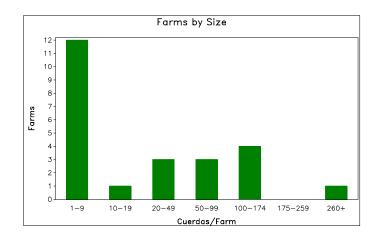
\$746,137 in 2002, \$600,907 in 1998, up 24 percent. Crop sales accounted for \$598,290 of the total value in 2002. Livestock sales accounted for \$147,847 of the total value in 2002.

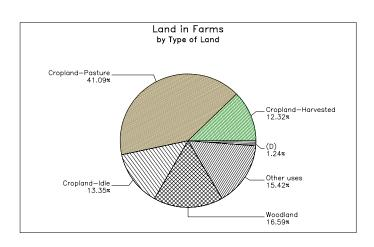
Market Value of Production, average per farm

\$31,089 in 2002, \$25,038 in 1998, up 24 percent.

Government Payments

\$124,078 in 2002, (D) in 1998.





Loíza, Puerto Rico

Ranked items among the 78 Puerto Rico municipios

Item	Quantity	Rank	Universe 1
MARKET VALUE OF AGRICULTURAL PRODUCTS SOLD (\$)			
Total value of agricultural products sold Value of crops including nursery and greenhouse Value of livestock, poultry, and their products	746,137 598,290 147,847	74 66 71	76 76 76
VALUE OF SALES BY COMMODITY GROUP (\$)			
Horticulture specialities Plantains Coffee Vegetables or melons Fruit Bananas Root crops or tubers Grains Grasses and other crops Poultry and eggs Cattle and calves Milk products Hogs and pigs Sheep and goats Other livestock and other livestock products	579,200 (D) (D) (D) (D) (D) (D) (D) (D) -77,200	27 (D) (D) (D) (D) (D) (D) (D)	64 74 63 71 71 71 70 62 66 66 75 38 73 61
TOP LIVESTOCK INVENTORY ITEMS (number)			00
Cattle and calves Hogs and pigs Poultry Sheep Horses	986 402 101 (D) 70	64 53 69 47 51	75 73 72 69 75
TOP CROP ITEMS (cuerdas)			
Lawn grass (sod) Grasses or other crops Coconuts	84 68 (D)	5 67 2	27 74 45
Palm trees ² Plantains ²	(D) (D)	(D) (D)	54 74

Other Municipio Highlights

Economic Characteristics	Quantity	Operator Characteristics	Quantity
Farms by value of sales		Principal operators by primary occupation:	
\$60,000 or more	3	Farming	18
\$40,000 to \$59,999	3	Other	5
\$20,000 to \$39,999	-		
\$10,000 to \$19,999	1	Principal operators by sex:	
\$7,500 to \$9,999	2	Male	24
\$5,000 to \$7,499	2	Female	-
\$2,500 to \$4,999	3		
\$1,000 to \$2,499	5	All operators by highest level of school attended:	
Less than \$1,000	5	None	-
		Elementary	3
Farm production expenses (\$)		Secondary	12
Wages and salaries	345,980	College	4
Contract labor	(D)	Graduate	4

⁽D) Cannot be disclosed. (Z) Less than half of the unit shown. See "Census of Agriculture, Volume 1, Geographic Area Series" for complete footnotes.

¹ Universe is number of municipios in Puerto Rico with item.
² Items with a rank that cannot be disclosed are separated by a blank line, position in table does not indicate rank.