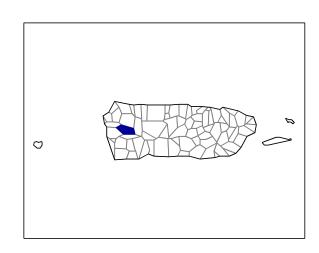


# 2002 Census of Agriculture Municipio Profile

# Las Marías, Puerto Rico



#### **Number of farms**

693 farms in 2002, 684 farms in 1998, up 1 percent.

#### Land in farms

12,149 cuerdas in 2002, 14,243 cuerdas in 1998, down 15 percent.

# Average size of farm

18 cuerdas in 2002, 21 cuerdas in 1998, down 14 percent.

#### **Market Value of Production**

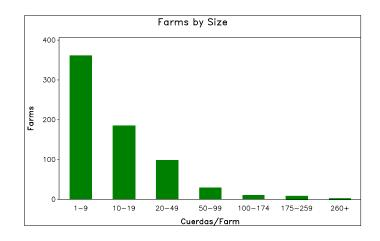
\$5,855,555 in 2002, \$4,486,829 in 1998, up 31 percent. Crop sales accounted for \$5,659,677 of the total value in 2002. Livestock sales accounted for \$195,878 of the total value in 2002.

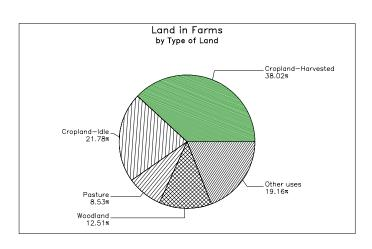
# Market Value of Production, average per farm

\$8,450 in 2002, \$6,560 in 1998, up 29 percent.

# **Government Payments**

\$627,917 in 2002, \$504,983 in 1998, up 24 percent.





## Las Marías, Puerto Rico

Ranked items among the 78 Puerto Rico municipios

Item	Quantity	Rank	Universe 1
MARKET VALUE OF AGRICULTURAL PRODUCTS SOLD (\$)			
Total value of agricultural products sold	5,855,555	34	76
Value of crops including nursery and greenhouse	5,659,677	15	76
Value of livestock, poultry, and their products	195,878	68	76
VALUE OF SALES BY COMMODITY GROUP (\$)			
Horticulture specialities	(D)	(D)	64
Plantains	1,508,990	12	74
Coffee	2,460,933	8	63
Vegetables or melons	647,520	10	71
Fruit	541,987	8	71
Bananas	382,658	12	71
Root crops or tubers	75,331	23	70
Grains	5,108	34	62
Grasses and other crops	(D)	(D)	66
Poultry and eggs	17,967	35	66
Cattle and calves	20,350	72	75
Milk products	-	-	38
Hogs and pigs	152,603	14	73
Sheep and goats	(D)	(D)	61
Other livestock and other livestock products	(D)	(D)	66
TOP LIVESTOCK INVENTORY ITEMS (number)			
Poultry	3,536	35	72
Hogs and pigs	2,603	8	73
Rabbits	371	30	59
Cattle and calves	201	70	75
Horses	87	45	75
TOP CROP ITEMS (cuerdas)			
Coffee	3,284	8	64
Plantains	848	10	74
Oranges	639	5	68
Bananas	308	12	72
Grasses or other crops	67	69	74

# Other Municipio Highlights

<b>Economic Characteristics</b>	Quantity	<b>Operator Characteristics</b>	Quantity
Farms by value of sales		Principal operators by primary occupation:	
\$60,000 or more	11	Farming	302
\$40,000 to \$59,999	8	Other	343
\$20,000 to \$39,999	34		
\$10,000 to \$19,999	73	Principal operators by sex:	
\$7,500 to \$9,999	45	Male	625
\$5,000 to \$7,499	57	Female	68
\$2,500 to \$4,999	142		
\$1,000 to \$2,499	184	All operators by highest level of school attended:	
Less than \$1,000	139	None	28
		Elementary	239
Farm production expenses (\$)		Secondary	323
Wages and salaries	1,741,868	College	40
Contract labor	42,325	Graduate	26

<sup>(</sup>D) Cannot be disclosed. (Z) Less than half of the unit shown. See "Census of Agriculture, Volume 1, Geographic Area Series" for complete footnotes.

<sup>1</sup> Universe is number of municipios in Puerto Rico with item.