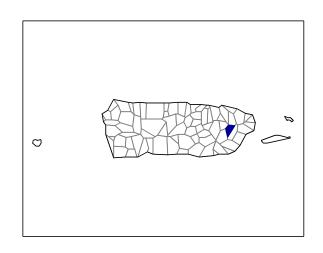


2002 Census of Agriculture Municipio Profile

Juncos, Puerto Rico



Number of farms

78 farms in 2002, 78 farms in 1998, unchanged.

Land in farms

7,784 cuerdas in 2002, 8,398 cuerdas in 1998, down 7 percent.

Average size of farm

100 cuerdas in 2002, 108 cuerdas in 1998, down 7 percent.

Market Value of Production

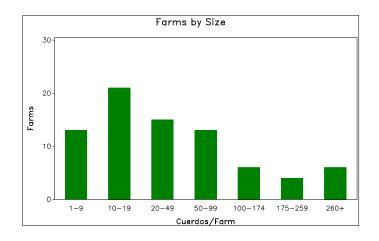
\$6,964,196 in 2002, \$7,537,213 in 1998, down 8 percent. Crop sales accounted for \$821,689 of the total value in 2002. Livestock sales accounted for \$6,142,507 of the total value in 2002.

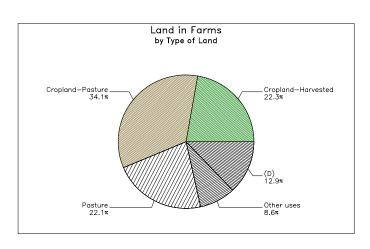
Market Value of Production, average per farm

\$89,285 in 2002, \$96,631 in 1998, down 8 percent.

Government Payments

\$543,530 in 2002, (D) in 1998.





Juncos, Puerto Rico

Ranked items among the 78 Puerto Rico municipios

Item	Quantity	Rank	Universe 1
MARKET VALUE OF AGRICULTURAL PRODUCTS SOLD (\$)			
Total value of agricultural products sold	6,964,196	26	76
Value of crops including nursery and greenhouse	821,689	62	76
Value of livestock, poultry, and their products	6,142,507	15	76
VALUE OF SALES BY COMMODITY GROUP (\$)			
Horticulture specialities	(D)	(D)	64
Plantains	(D)	(D)	74
Coffee	(D)	(D)	63
Vegetables or melons	11,312	57	71
Fruit	1,854	66	71
Bananas	(D)	(D)	71
Root crops or tubers	8,849	52	70
Grains	(D)	(D)	62
Grasses and other crops	(D)	(D)	66
Poultry and eggs	-	-	66
Cattle and calves	1,498,764	5	75
Milk products	4,508,551	10	38
Hogs and pigs	128,842	15	73
Sheep and goats	(D)	(D)	61
Other livestock and other livestock products	(D)	(D)	66
TOP LIVESTOCK INVENTORY ITEMS (number)			
Cattle and calves	7,051	10	75
Hogs and pigs	1,566	15	73
Poultry	480	59	72
Goats	205	17	61
Horses	88	44	75
TOP CROP ITEMS (cuerdas)			
Grasses or other crops	1,879	13	74
Plantains	53	60	74
Coffee	18	47	64
Vegetables	9	53	71
Bananas	3	62	72

Other Municipio Highlights

Economic Characteristics	Quantity	Operator Characteristics	Quantity
Farms by value of sales		Principal operators by primary occupation:	
\$60,000 or more	11	Farming	34
\$40,000 to \$59,999	1	Other	40
\$20,000 to \$39,999	2		
\$10,000 to \$19,999	11	Principal operators by sex:	
\$7,500 to \$9,999	7	Male	62
\$5,000 to \$7,499	_	Female	16
\$2,500 to \$4,999	9		
\$1,000 to \$2,499	12	All operators by highest level of school attended:	
Less than \$1,000	25	None	_
. ,		Elementary	20
Farm production expenses (\$)		Secondary	38
Wages and salaries	1,384,520	College	8
Contract labor	18,600	Graduate	8

⁽D) Cannot be disclosed. (Z) Less than half of the unit shown. See "Census of Agriculture, Volume 1, Geographic Area Series" for complete footnotes.

¹ Universe is number of municipios in Puerto Rico with item.