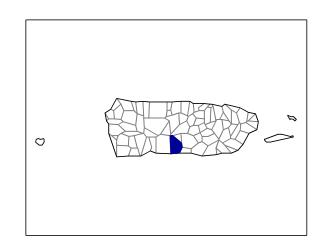


2002 Census of Agriculture Municipio Profile

Juana Díaz, Puerto Rico



Number of farms

120 farms in 2002, 107 farms in 1998, up 12 percent.

Land in farms

12,054 cuerdas in 2002, 16,119 cuerdas in 1998, down 25 percent.

Average size of farm

100 cuerdas in 2002, 151 cuerdas in 1998, down 34 percent.

Market Value of Production

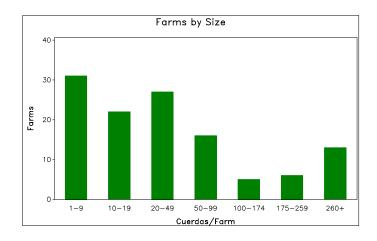
\$5,093,130 in 2002, \$6,267,226 in 1998, down 19 percent. Crop sales accounted for \$3,504,386 of the total value in 2002. Livestock sales accounted for \$1,588,744 of the total value in 2002.

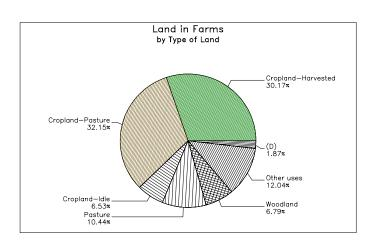
Market Value of Production, average per farm

\$42,443 in 2002, \$58,572 in 1998, down 28 percent.

Government Payments

\$1,053,435 in 2002, \$693,690 in 1998, up 52 percent.





Juana Díaz, Puerto Rico

Ranked items among the 78 Puerto Rico municipios

Item	Quantity	Rank	Universe 1
MARKET VALUE OF AGRICULTURAL PRODUCTS SOLD (\$)			
Total value of agricultural products sold	5,093,130	39	76
Value of crops including nursery and greenhouse	3,504,386	25	76
Value of livestock, poultry, and their products	1,588,744	38	76
VALUE OF SALES BY COMMODITY GROUP (\$)			
Horticulture specialities	(D)	(D)	64
Plantains	292,156	39	74
Coffee	524,740	15	63
Vegetables or melons	1,549,328	3	71
Fruit	52,249	38	71
Bananas	57,920	30	71
Root crops or tubers	17,654	41	70
Grains	(D)	(D)	62
Grasses and other crops	(D)	(D)	66
Poultry and eggs	(D)	(D)	66
Cattle and calves	803,469	13	75
Milk products	-	-	38
Hogs and pigs	774,612	3	73
Sheep and goats	(D)	(D)	61
Other livestock and other livestock products	(D)	(D)	66
TOP LIVESTOCK INVENTORY ITEMS (number)			
Hogs and pigs	5,334	3	73
Cattle and calves	4,376	19	75
Poultry	709	54	72
Goats	223	12	61
Horses	179	23	75
TOP CROP ITEMS (cuerdas)			
Grasses or other crops	1,599	17	74
Coffee	715	16	64
Vegetables	678	3	71
Other grains	(D)	2	11
Plantains	164	42	74

Other Municipio Highlights

Economic Characteristics	Quantity	Operator Characteristics	Quantity
Farms by value of sales		Principal operators by primary occupation:	
\$60,000 or more	17	Farming	68
\$40,000 to \$59,999	3	Other	43
\$20,000 to \$39,999	10		
\$10,000 to \$19,999	18	Principal operators by sex:	
\$7,500 to \$9,999	2	Male	111
\$5,000 to \$7,499	6	Female	9
\$2,500 to \$4,999	25		
\$1,000 to \$2,499	18	All operators by highest level of school attended:	
Less than \$1,000	21	None	1
		Elementary	22
Farm production expenses (\$)		Secondary	70
Wages and salaries	2,799,842	College	9
Contract labor	(D)	Graduate	11

⁽D) Cannot be disclosed. (Z) Less than half of the unit shown. See "Census of Agriculture, Volume 1, Geographic Area Series" for complete footnotes.

¹ Universe is number of municipios in Puerto Rico with item.