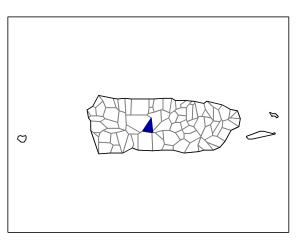


2002 Census of Agriculture Municipio Profile

Jayuya, Puerto Rico



Number of farms

717 farms in 2002, 821 farms in 1998, down 13 percent.

Land in farms

15,847 cuerdas in 2002, 18,369 cuerdas in 1998, down 14 percent.

Average size of farm

22 cuerdas in 2002, 22 cuerdas in 1998, unchanged.

Market Value of Production

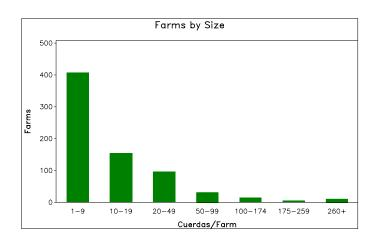
\$6,213,998 in 2002, \$6,361,243 in 1998, down 2 percent. Crop sales accounted for \$5,267,575 of the total value in 2002. Livestock sales accounted for \$946,423 of the total value in 2002.

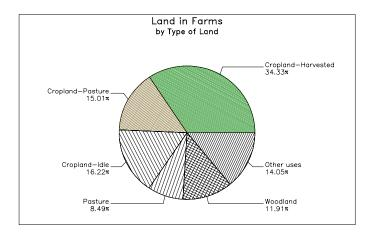
Market Value of Production, average per farm

\$8,667 in 2002, \$7,748 in 1998, up 12 percent.

Government Payments

\$584,131 in 2002, \$722,058 in 1998, down 19 percent.





Jayuya, Puerto Rico

Ranked items among the 78 Puerto Rico municipios

Item	Quantity	Rank	Universe 1
MARKET VALUE OF AGRICULTURAL PRODUCTS SOLD (\$)			
Total value of agricultural products sold	6,213,998	32	76
Value of crops including nursery and greenhouse	5,267,575	18	76
Value of livestock, poultry, and their products	946,423	48	76
VALUE OF SALES BY COMMODITY GROUP (\$)			
Horticulture specialities	(D)	(D)	64
Plantains	569,638	26	74
Coffee	3,614,548	4	63
Vegetables or melons	81,121	34	71
Fruit	274,815	12	71
Bananas	498,929	9	71
Root crops or tubers	63,892	25	70
Grains	71,107	10	62
Grasses and other crops	(D)	(D)	66
Poultry and eggs	9,289	39	66
Cattle and calves	838,200	12	75
Milk products	-	-	38
Hogs and pigs	37,019	48	73
Sheep and goats	7,675	29	61
Other livestock and other livestock products	25,540	35	66
TOP LIVESTOCK INVENTORY ITEMS (number)			
Poultry	2,453	36	72
Cattle and calves	2,186	36	75
Rabbits	1,401	12	59
Hogs and pigs	936	27	73
Sheep	405	9	69
TOP CROP ITEMS (cuerdas)			
Coffee	4,496	4	64
Bananas	588	8	72
Plantains	405	22	74
Oranges	229	7	68
Grasses or other crops	182	57	74

Other Municipio Highlights

Economic Characteristics	Quantity	Operator Characteristics	Quantity
Farms by value of sales		Principal operators by primary occupation:	
\$60,000 or more	17	Farming	293
\$40,000 to \$59,999	11	Other	365
\$20,000 to \$39,999	23		
\$10,000 to \$19,999	68	Principal operators by sex:	
\$7,500 to \$9,999	35	Male	614
\$5,000 to \$7,499	76	Female	103
\$2,500 to \$4,999	145		
\$1,000 to \$2,499	171	All operators by highest level of school attended:	
Less than \$1,000	171	None	30
		Elementary	206
Farm production expenses (\$)		Secondary	336
Wages and salaries	1,766,706	College	67
Contract labor	66,830	Graduate	20

(D) Cannot be disclosed. (Z) Less than half of the unit shown. See "Census of Agriculture, Volume 1, Geographic Area Series" for complete footnotes. ¹ Universe is number of municipios in Puerto Rico with item.