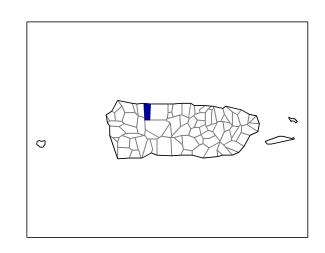


2002 Census of Agriculture Municipio Profile

Hatillo, Puerto Rico



Number of farms

218 farms in 2002, 170 farms in 1998, up 28 percent.

Land in farms

23,071 cuerdas in 2002, 16,076 cuerdas in 1998, up 44 percent.

Average size of farm

106 cuerdas in 2002, 95 cuerdas in 1998, up 12 percent.

Market Value of Production

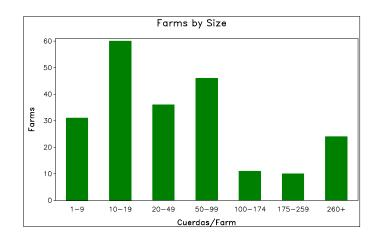
\$52,427,297 in 2002, \$42,590,886 in 1998, up 23 percent. Crop sales accounted for \$1,308,611 of the total value in 2002. Livestock sales accounted for \$51,118,686 of the total value in 2002.

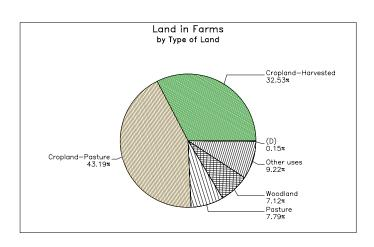
Market Value of Production, average per farm

\$240,492 in 2002, \$250,535 in 1998, down 4 percent.

Government Payments

\$4,133,006 in 2002, \$1,424,445 in 1998, up 190 percent.





Hatillo, Puerto Rico

Ranked items among the 78 Puerto Rico municipios

Item	Quantity	Rank	Universe 1
MARKET VALUE OF AGRICULTURAL PRODUCTS SOLD (\$)			
Total value of agricultural products sold	52,427,297	1	76
Value of crops including nursery and greenhouse	1,308,611	50	76
Value of livestock, poultry, and their products	51,118,686	1	76
VALUE OF SALES BY COMMODITY GROUP (\$)			
Horticulture specialities	545,000	29	64
Plantains	37,594	65	74
Coffee	4,957	48	63
Vegetables or melons	16,520	50	71
Fruit	2,230	65	71
Bananas	2,310	61	71
Root crops or tubers	7,667	53	70
Grains	3,751	38	62
Grasses and other crops	688,582	6	66
Poultry and eggs	(D)	(D)	66
Cattle and calves	3,403,409	1	75
Milk products	47,518,994	1	38
Hogs and pigs	169,925	13	73
Sheep and goats	(D)	(D)	61
Other livestock and other livestock products	17,020	40	66
TOP LIVESTOCK INVENTORY ITEMS (number)			
Cattle and calves	32,525	1	75
Hogs and pigs	1,212	22	73
Poultry	1,060	46	72
Horses	267	8	75
Sheep	110	43	69
TOP CROP ITEMS (cuerdas)			
Grasses or other crops	7,816	2	74
Sugarcane	(D)	14	17
Lawn grass (sod)	(D)	9	27
Vegetables	29	35	71
Plantains	14	66	74

Other Municipio Highlights

Economic Characteristics	Quantity	Operator Characteristics	Quantity
Farms by value of sales		Principal operators by primary occupation:	
\$60,000 or more	85	Farming	122
\$40,000 to \$59,999	4	Other	90
\$20,000 to \$39,999	5		
\$10,000 to \$19,999	9	Principal operators by sex:	
\$7,500 to \$9,999	9	Male	213
\$5,000 to \$7,499	17	Female	5
\$2,500 to \$4,999	29		
\$1,000 to \$2,499	17	All operators by highest level of school attended:	
Less than \$1,000	43	None	-
		Elementary	22
Farm production expenses (\$)		Secondary	141
Wages and salaries	6,388,803	College	40
Contract labor	441,519	Graduate	11

⁽D) Cannot be disclosed. (Z) Less than half of the unit shown. See "Census of Agriculture, Volume 1, Geographic Area Series" for complete footnotes.

¹ Universe is number of municipios in Puerto Rico with item.