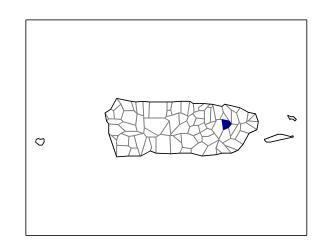


2002 Census of Agriculture Municipio Profile

Gurabo, Puerto Rico



Number of farms

54 farms in 2002, 113 farms in 1998, down 52 percent.

Land in farms

2,546 cuerdas in 2002, 7,674 cuerdas in 1998, down 67 percent.

Average size of farm

47 cuerdas in 2002, 68 cuerdas in 1998, down 31 percent.

Market Value of Production

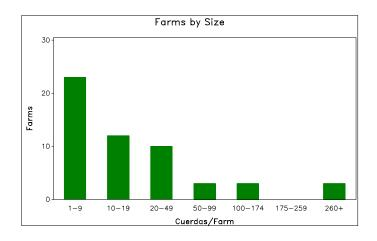
\$3,488,230 in 2002, \$5,007,684 in 1998, down 30 percent. Crop sales accounted for \$1,111,798 of the total value in 2002. Livestock sales accounted for \$2,376,432 of the total value in 2002.

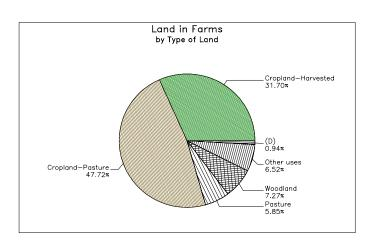
Market Value of Production, average per farm

\$64,597 in 2002, \$44,316 in 1998, up 46 percent.

Government Payments

(D) in 2002, \$106,803 in 1998.





Gurabo, Puerto Rico

Ranked items among the 78 Puerto Rico municipios

Item	Quantity	Rank	Universe 1
MARKET VALUE OF AGRICULTURAL PRODUCTS SOLD (\$)			
Total value of agricultural products sold	3,488,230	50	76
Value of crops including nursery and greenhouse	1,111,798	56	76
Value of livestock, poultry, and their products	2,376,432	32	76
VALUE OF SALES BY COMMODITY GROUP (\$)			
Horticulture specialities	894,510	19	64
Plantains	32,528	67	74
Coffee	-	-	63
Vegetables or melons	135,822	28	71
Fruit	8,181	57	71
Bananas	(D)	(D)	71
Root crops or tubers	12,997	47	70
Grains	15,815	22	62
Grasses and other crops	(D)	(D)	66
Poultry and eggs	(D)	(D)	66
Cattle and calves	170,215	54	75
Milk products	2,137,558	18	38
Hogs and pigs	66,110	34	73
Sheep and goats			61
Other livestock and other livestock products	(D)	(D)	66
TOP LIVESTOCK INVENTORY ITEMS (number)			
Cattle and calves	2,298	33	75
Hogs and pigs	1,285	19	73
Poultry	622	57	72
Rabbits	(D)	44	59
Horses	79	48	75
TOP CROP ITEMS (cuerdas)			
Grasses or other crops	701	39	74
Vegetables	67	25	71
Plantains	21	64	74
Taniers	5	36	62
Palm trees	5	24	54

Other Municipio Highlights

Economic Characteristics	Quantity	Operator Characteristics	Quantity
Farms by value of sales		Principal operators by primary occupation:	
\$60,000 or more	6	Farming	28
\$40,000 to \$59,999	_	Other	21
\$20,000 to \$39,999	6		
\$10,000 to \$19,999	6	Principal operators by sex:	
\$7,500 to \$9,999	7	Male	53
\$5,000 to \$7,499	1	Female	1
\$2,500 to \$4,999	5		
\$1,000 to \$2,499	14	All operators by highest level of school attended:	
Less than \$1,000	9	None	_
• •		Elementary	7
Farm production expenses (\$)		Secondary	32
Wages and salaries	925.751	College	7
Contract labor	7,460	Graduate	3

⁽D) Cannot be disclosed. (Z) Less than half of the unit shown. See "Census of Agriculture, Volume 1, Geographic Area Series" for complete footnotes.

¹ Universe is number of municipios in Puerto Rico with item.