

2002 Census of Agriculture Municipio Profile

Guayanilla, Puerto Rico

Number of farms

203 farms in 2002, 220 farms in 1998, down 8 percent.

Land in farms

11,356 cuerdas in 2002, 11,809 cuerdas in 1998, down 4 percent.

Average size of farm

56 cuerdas in 2002, 54 cuerdas in 1998, up 4 percent.

Market Value of Production

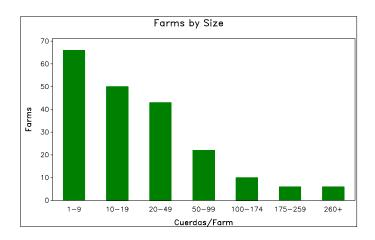
\$7,104,885 in 2002, \$5,981,720 in 1998, up 19 percent.
Crop sales accounted for \$6,288,382 of the total value in 2002.
Livestock sales accounted for \$816,503 of the total value in 2002.

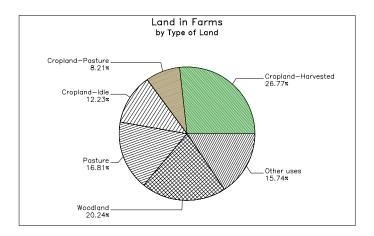
Market Value of Production, average per farm

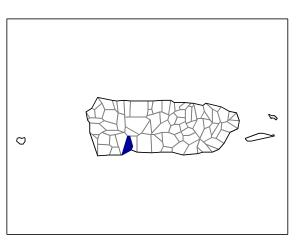
\$34,999 in 2002, \$27,190 in 1998, up 29 percent.

Government Payments

\$1,039,221 in 2002, \$321,226 in 1998, up 224 percent.







Guayanilla, Puerto Rico

Ranked items among the 78 Puerto Rico municipios

Item	Quantity	Rank	Universe ¹
MARKET VALUE OF AGRICULTURAL PRODUCTS SOLD (\$)			
Total value of agricultural products sold	7,104,885	25	76
Value of crops including nursery and greenhouse	6,288,382	13	76
Value of livestock, poultry, and their products	816,503	51	76
VALUE OF SALES BY COMMODITY GROUP (\$)			
Horticulture specialities	(D)	(D)	64
Plantains	(D)	(D)	74
Coffee	(D)	(D)	63
Vegetables or melons	233,499	20	71
Fruit	(D)	(D)	71
Bananas	925,963	7	71
Root crops or tubers	15,208	42	70
Grains	15,979	21	62
Grasses and other crops	368,015	10	66
Poultry and eggs	(D)	(D)	66
Cattle and calves	254,258	41	75
Milk products	-	-	38
Hogs and pigs	554,232	4	73
Sheep and goats	6,405	33	61
Other livestock and other livestock products	(D)	(D)	66
TOP LIVESTOCK INVENTORY ITEMS (number)			
Hogs and pigs	3,261	6	73
Poultry	1,611	41	72
Cattle and calves	1,500	50	75
Sheep	289	21	69
Goats	232	10	61
TOP CROP ITEMS (cuerdas)			
Coffee	993	15	64
Grasses or other crops	906	30	74
Mangoes	(D)	2	52
Plantains	283	27	74
Bananas	236	13	72

Other Municipio Highlights

Economic Characteristics	Quantity	Operator Characteristics	Quantity
Farms by value of sales		Principal operators by primary occupation:	
\$60,000 or more	12	Farming	95
\$40,000 to \$59,999	5	Other	90
\$20,000 to \$39,999	11		
\$10,000 to \$19,999	19	Principal operators by sex:	
\$7,500 to \$9,999	13	Male	183
\$5,000 to \$7,499	15	Female	20
\$2,500 to \$4,999	33		
\$1,000 to \$2,499	33	All operators by highest level of school attended:	
Less than \$1,000	62	None	6
		Elementary	46
Farm production expenses (\$)		Secondary	96
Wages and salaries	2,277,127	College	13
Contract labor	69,595	Graduate	21

(D) Cannot be disclosed. (Z) Less than half of the unit shown. See "Census of Agriculture, Volume 1, Geographic Area Series" for complete footnotes. ¹ Universe is number of municipios in Puerto Rico with item.