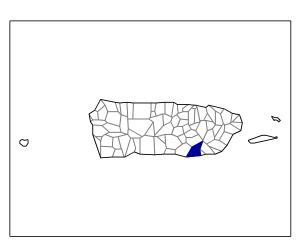


# 2002 Census of Agriculture Municipio Profile

## Guayama, Puerto Rico



### Number of farms

89 farms in 2002, 145 farms in 1998, down 39 percent.

#### Land in farms

5,212 cuerdas in 2002, 9,495 cuerdas in 1998, down 45 percent.

#### Average size of farm

59 cuerdas in 2002, 65 cuerdas in 1998, down 9 percent.

### **Market Value of Production**

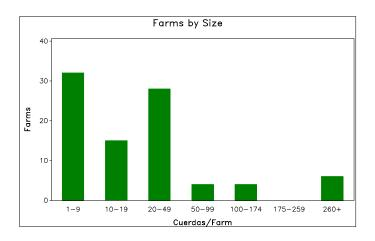
\$1,924,473 in 2002, \$2,999,849 in 1998, down 36 percent. Crop sales accounted for \$1,291,446 of the total value in 2002. Livestock sales accounted for \$633,027 of the total value in 2002.

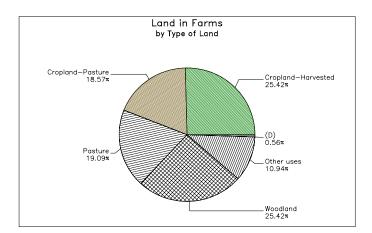
## Market Value of Production, average per farm

\$21,623 in 2002, \$20,689 in 1998, up 5 percent.

## **Government Payments**

(D) in 2002, \$161,500 in 1998.





#### Guayama, Puerto Rico

#### Ranked items among the 78 Puerto Rico municipios

Item	Quantity	Rank	Universe <sup>1</sup>
MARKET VALUE OF AGRICULTURAL PRODUCTS SOLD (\$)			
Total value of agricultural products sold Value of crops including nursery and greenhouse Value of livestock, poultry, and their products	1,924,473 1,291,446 633,027	62 51 55	76 76 76
VALUE OF SALES BY COMMODITY GROUP (\$)			
Horticulture specialities Plantains Coffee Vegetables or melons Fruit Bananas Root crops or tubers Grains Grasses and other crops Poultry and eggs Cattle and calves Milk products Hogs and pigs Sheep and goats Other livestock and other livestock products	59,420 247,615 28,333 117,034 (D) 19,370 25,686 1,239 (D) (D) (D) (D) 54,642 7,860 32,000	58 43 34 31 (D) 37 37 50 (D) (D) (D) (D) (D) - 40 28 32	64 74 63 71 71 71 70 62 66 66 66 75 38 73 61 66
TOP LIVESTOCK INVENTORY ITEMS (number)			
Poultry Cattle and calves Rabbits Hogs and pigs Sheep	(D) 1,134 691 532 310	24 61 23 47 19	72 75 59 73 69
TOP CROP ITEMS (cuerdas)			
Grasses or other crops Plantains Bananas Coffee Vegetables	891 194 75 61 50	31 37 27 37 26	74 74 72 64 71

#### **Other Municipio Highlights**

<b>Economic Characteristics</b>	Quantity	<b>Operator Characteristics</b>	Quantity
Farms by value of sales		Principal operators by primary occupation:	
\$60,000 or more	5	Farming	41
\$40,000 to \$59,999	-	Other	30
\$20,000 to \$39,999	2		
\$10,000 to \$19,999	13	Principal operators by sex:	
\$7,500 to \$9,999	6	Male	80
\$5,000 to \$7,499	5	Female	9
\$2,500 to \$4,999	15		
\$1,000 to \$2,499	17	All operators by highest level of school attended:	
Less than \$1,000	26	None	4
		Elementary	23
Farm production expenses (\$)		Secondary	32
Wages and salaries	264,896	College	2
Contract labor	(D)	Graduate	11

(D) Cannot be disclosed. (Z) Less than half of the unit shown. See "Census of Agriculture, Volume 1, Geographic Area Series" for complete footnotes. <sup>1</sup> Universe is number of municipios in Puerto Rico with item.