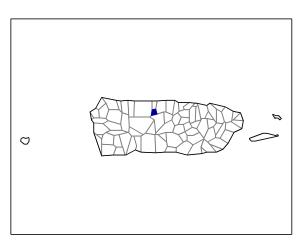


# **2002 Census of Agriculture Municipio Profile**

## Florida, Puerto Rico



### Number of farms

79 farms in 2002, 68 farms in 1998, up 16 percent.

#### Land in farms

4,101 cuerdas in 2002, 4,177 cuerdas in 1998, down 2 percent.

### Average size of farm

52 cuerdas in 2002, 61 cuerdas in 1998, down 15 percent.

### **Market Value of Production**

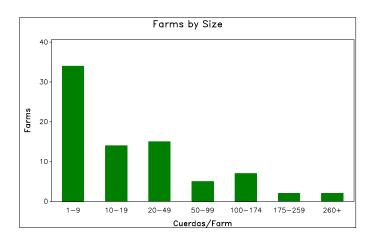
\$976,339 in 2002, \$1,563,100 in 1998, down 38 percent. Crop sales accounted for \$272,946 of the total value in 2002. Livestock sales accounted for \$703,393 of the total value in 2002.

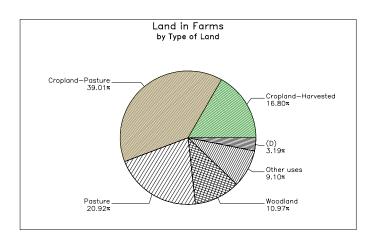
## Market Value of Production, average per farm

\$12,359 in 2002, \$22,987 in 1998, down 46 percent.

## **Government Payments**

(D) in 2002, (D) in 1998.





#### Florida, Puerto Rico

#### Ranked items among the 78 Puerto Rico municipios

Item	Quantity	Rank	Universe <sup>1</sup>
MARKET VALUE OF AGRICULTURAL PRODUCTS SOLD (\$)			
Total value of agricultural products sold Value of crops including nursery and greenhouse Value of livestock, poultry, and their products	976,339 272,946 703,393	71 70 52	76 76 76
VALUE OF SALES BY COMMODITY GROUP (\$)			
Horticulture specialities Plantains Coffee Vegetables or melons Fruit Bananas Root crops or tubers Grains Grasses and other crops Poultry and eggs Cattle and calves Milk products Hogs and pigs Sheep and goats Other livestock and other livestock products	- 57,380 79,638 (D) (D) (D) 10,550 - (D) 34 142,131 552,353 (D) (D) (D)	62 27 (D) (D) (D) 50 (D) 61 59 33 (D) (D) (D)	64 74 63 71 71 71 70 62 66 66 66 75 38 73 61 66
TOP LIVESTOCK INVENTORY ITEMS (number)			
Cattle and calves Poultry Hogs and pigs Horses Sheep	1,336 429 153 82 76	55 60 63 46 51	75 72 73 75 69
TOP CROP ITEMS (cuerdas)			
Grasses or other crops Coffee Plantains Pineapples	798 138 62 22	35 29 55 5	74 64 74 17
Bananas <sup>2</sup>	(D)	(D)	72

#### **Other Municipio Highlights**

<b>Economic Characteristics</b>	Quantity	<b>Operator Characteristics</b>	Quantity
Farms by value of sales		Principal operators by primary occupation:	
\$60,000 or more	4	Farming	41
\$40,000 to \$59,999	-	Other	26
\$20,000 to \$39,999	6		
\$10,000 to \$19,999	8	Principal operators by sex:	
\$7,500 to \$9,999	3	Male	79
\$5,000 to \$7,499	2	Female	-
\$2,500 to \$4,999	8		
\$1,000 to \$2,499	20	All operators by highest level of school attended:	
Less than \$1,000	28	None	3
		Elementary	16
Farm production expenses (\$)		Secondary	39
Wages and salaries	186,666	College	6
Contract labor	(D)	Graduate	5

(D) Cannot be disclosed. (Z) Less than half of the unit shown. See "Census of Agriculture, Volume 1, Geographic Area Series" for complete footnotes. <sup>1</sup> Universe is number of municipios in Puerto Rico with item.
<sup>2</sup> Items with a rank that cannot be disclosed are separated by a blank line, position in table does not indicate rank.