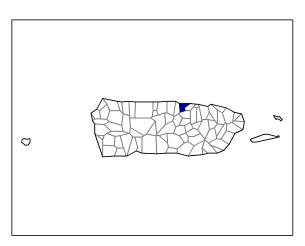


2002 Census of Agriculture Municipio Profile

Dorado, Puerto Rico



Number of farms

30 farms in 2002, 34 farms in 1998, down 12 percent.

Land in farms

3,289 cuerdas in 2002, 5,292 cuerdas in 1998, down 38 percent.

Average size of farm

110 cuerdas in 2002, 156 cuerdas in 1998, down 29 percent.

Market Value of Production

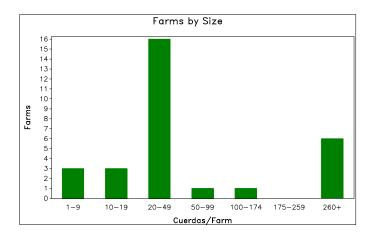
\$12,562,139 in 2002, \$10,515,378 in 1998, up 19 percent. Crop sales accounted for \$9,039,844 of the total value in 2002. Livestock sales accounted for \$3,522,295 of the total value in 2002.

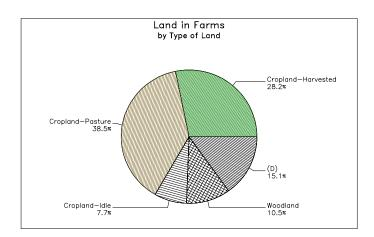
Market Value of Production, average per farm

\$418,738 in 2002, \$309,276 in 1998, up 35 percent.

Government Payments

\$1,179,266 in 2002, (D) in 1998.





Dorado, Puerto Rico

Ranked items among the 78 Puerto Rico municipios

Item	Quantity	Rank	Universe ¹
MARKET VALUE OF AGRICULTURAL PRODUCTS SOLD (\$)			
Total value of agricultural products sold	12,562,139	13	76
Value of crops including nursery and greenhouse	9,039,844	4	76
Value of livestock, poultry, and their products	3,522,295	23	76
VALUE OF SALES BY COMMODITY GROUP (\$)			
Horticulture specialities	(D)	(D)	64
Plantains	(D)	(D)	74
Coffee	-	-	63
Vegetables or melons	(D)	(D)	71
Fruit	-	-	71
Bananas	(D)	(D)	71
Root crops or tubers	-	-	70
Grains	(D)	(D)	62
Grasses and other crops	-	-	66
Poultry and eggs	-	-	66
Cattle and calves	134,585	60	75
Milk products	(D)	(D)	38
Hogs and pigs	9,100	65	73
Sheep and goats	-	-	61
Other livestock and other livestock products	3,900	53	66
TOP LIVESTOCK INVENTORY ITEMS (number)			
Cattle and calves	1,269	56	75
Hogs and pigs	195	61	73
Horses	60	59	75
TOP CROP ITEMS (cuerdas)			
Lawn grass (sod)	(D)	1	27
Grasses or other crops	(D)	60	74
Plantains	(D)	52	74
Palm trees	74	6	54
Bananas ²	(D)	(D)	72

Other Municipio Highlights

Economic Characteristics	Quantity	Operator Characteristics	Quantity
Farms by value of sales		Principal operators by primary occupation:	
\$60,000 or more	14	Farming	15
\$40,000 to \$59,999	-	Other	13
\$20,000 to \$39,999	-		
\$10,000 to \$19,999	-	Principal operators by sex:	
\$7.500 to \$9.999	3	Male	30
\$5,000 to \$7,499	-	Female	-
\$2,500 to \$4,999	-		
\$1,000 to \$2,499	13	All operators by highest level of school attended:	
Less than \$1,000	-	None	-
		Elementary	15
Farm production expenses (\$)		Secondary	6
Wages and salaries	3.680.850	College	7
Contract labor	57,421	Graduate	-

(D) Cannot be disclosed. (Z) Less than half of the unit shown. See "Census of Agriculture, Volume 1, Geographic Area Series" for complete footnotes. ¹ Universe is number of municipios in Puerto Rico with item.

² Items with a rank that cannot be disclosed are separated by a blank line, position in table does not indicate rank.