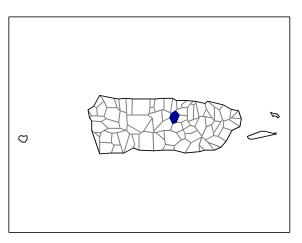


# 2002 Census of Agriculture Municipio Profile

## Corozal, Puerto Rico



## Number of farms

330 farms in 2002, 493 farms in 1998, down 33 percent.

#### Land in farms

12,670 cuerdas in 2002, 21,357 cuerdas in 1998, down 41 percent.

## Average size of farm

38 cuerdas in 2002, 43 cuerdas in 1998, down 12 percent.

## **Market Value of Production**

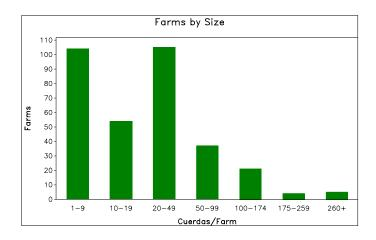
\$9,797,538 in 2002, \$10,735,986 in 1998, down 9 percent. Crop sales accounted for \$3,952,316 of the total value in 2002. Livestock sales accounted for \$5,845,222 of the total value in 2002.

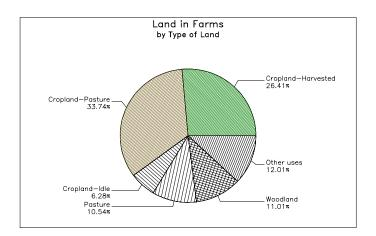
## Market Value of Production, average per farm

\$29,690 in 2002, \$21,777 in 1998, up 36 percent.

#### **Government Payments**

\$1,342,718 in 2002, \$1,444,505 in 1998, down 7 percent.





#### **Corozal, Puerto Rico**

#### Ranked items among the 78 Puerto Rico municipios

Item	Quantity	Rank	Universe <sup>1</sup>
MARKET VALUE OF AGRICULTURAL PRODUCTS SOLD (\$)			
Total value of agricultural products sold Value of crops including nursery and greenhouse Value of livestock, poultry, and their products	9,797,538 3,952,316 5,845,222	18 22 16	76 76 76
VALUE OF SALES BY COMMODITY GROUP (\$)			
Horticulture specialities Plantains Coffee Vegetables or melons Fruit Bananas Root crops or tubers Grains Grasses and other crops Poultry and eggs Cattle and calves Milk products Hogs and pigs Sheep and goats Other livestock and other livestock products	193,134 2,309,387 79,407 757,361 68,584 109,095 (D) 36,850 65,495 3,842,043 545,397 1,056,838 (D) 9,980 153,096	44 4 28 8 31 19 (D) 13 30 6 22 28 (D) 24 10	64 74 63 71 71 71 70 62 66 66 66 75 38 73 61 66
ľ	155,090	10	00
TOP LIVESTOCK INVENTORY ITEMS (number)			
Poultry Cattle and calves Rabbits Hogs and pigs Sheep	319,031 4,372 3,778 2,173 362	7 20 6 10 13	72 75 59 73 69
TOP CROP ITEMS (cuerdas)			
Plantains Grasses or other crops Coffee Vegetables Bananas	1,647 1,136 319 221 97	2 21 24 9 21	74 74 64 71 72

#### **Other Municipio Highlights**

<b>Economic Characteristics</b>	Quantity	<b>Operator Characteristics</b>	Quantity
Farms by value of sales		Principal operators by primary occupation:	
\$60,000 or more	21	Farming	181
\$40,000 to \$59,999	16	Other	108
\$20,000 to \$39,999	51		
\$10,000 to \$19,999	46	Principal operators by sex:	
\$7,500 to \$9,999	11	Male	307
\$5,000 to \$7,499	48	Female	23
\$2,500 to \$4,999	44		
\$1,000 to \$2,499	33	All operators by highest level of school attended:	
Less than \$1,000	60	None	10
		Elementary	84
Farm production expenses (\$)		Secondary	141
Wages and salaries	2,513,137	College	47
Contract labor	23,220	Graduate	15

(D) Cannot be disclosed. (Z) Less than half of the unit shown. See "Census of Agriculture, Volume 1, Geographic Area Series" for complete footnotes. <sup>1</sup> Universe is number of municipios in Puerto Rico with item.