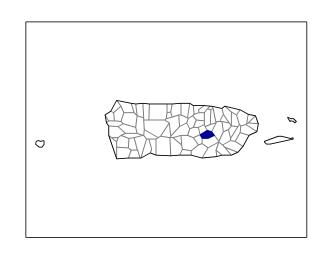


2002 Census of Agriculture Municipio Profile

Cidra, Puerto Rico



Number of farms

175 farms in 2002, 237 farms in 1998, down 26 percent.

Land in farms

9,566 cuerdas in 2002, 9,408 cuerdas in 1998, up 2 percent.

Average size of farm

55 cuerdas in 2002, 40 cuerdas in 1998, up 38 percent.

Market Value of Production

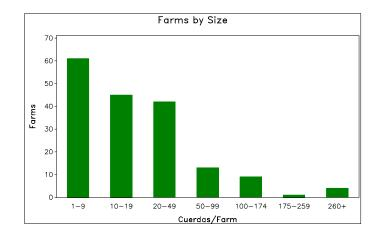
\$13,591,543 in 2002, \$9,951,050 in 1998, up 37 percent. Crop sales accounted for \$1,921,065 of the total value in 2002. Livestock sales accounted for \$11,670,478 of the total value in 2002.

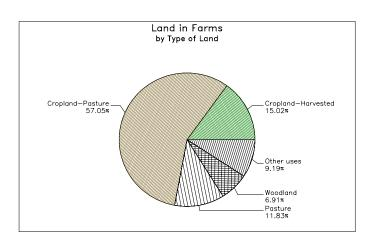
Market Value of Production, average per farm

\$77,666 in 2002, \$41,988 in 1998, up 85 percent.

Government Payments

\$875,099 in 2002, \$412,218 in 1998, up 112 percent.





Cidra, Puerto Rico

Ranked items among the 78 Puerto Rico municipios

Item	Quantity	Rank	Universe 1
MARKET VALUE OF AGRICULTURAL PRODUCTS SOLD (\$)			
Total value of agricultural products sold	13,591,543	10	76
Value of crops including nursery and greenhouse	1,921,065	44	76
Value of livestock, poultry, and their products	11,670,478	6	76
VALUE OF SALES BY COMMODITY GROUP (\$)			
Horticulture specialities	776,500	21	64
Plantains	589,445	24	74
Coffee	26,534	35	63
Vegetables or melons	181,630	23	71
Fruit	39,042	40	71
Bananas	18,685	38	71
Root crops or tubers	134,992	14	70
Grains	34,037	15	62
Grasses and other crops	120,200	21	66
Poultry and eggs	(D)	(D)	66
Cattle and calves	565,539	20	75
Milk products	(D)	(D)	38
Hogs and pigs	127,282	16	73
Sheep and goats	10,020	23	61
Other livestock and other livestock products	104,720	15	66
TOP LIVESTOCK INVENTORY ITEMS (number)			
Poultry	608,329	6	72
Cattle and calves	5,650	14	75
Rabbits	1,127	15	59
Horses	329	3	75
Hogs and pigs	287	58	73
TOP CROP ITEMS (cuerdas)			
Grasses or other crops	815	32	74
Plantains	347	23	74
Vegetables	118	15	71
Coffee	79	35	64
Bananas	29	43	72

Other Municipio Highlights

Economic Characteristics	Quantity	Operator Characteristics	Quantity
Farms by value of sales		Principal operators by primary occupation:	
\$60,000 or more	22	Farming	91
\$40,000 to \$59,999	1	Other	71
\$20,000 to \$39,999	19		
\$10,000 to \$19,999	17	Principal operators by sex:	
\$7,500 to \$9,999	10	Male	164
\$5,000 to \$7,499	15	Female	11
\$2,500 to \$4,999	31		
\$1,000 to \$2,499	23	All operators by highest level of school attended:	
Less than \$1,000	37	None	8
		Elementary	44
Farm production expenses (\$)		Secondary	75
Wages and salaries	1.943.343	College	18
Contract labor	142,340	Graduate	16

⁽D) Cannot be disclosed. (Z) Less than half of the unit shown. See "Census of Agriculture, Volume 1, Geographic Area Series" for complete footnotes.

¹ Universe is number of municipios in Puerto Rico with item.