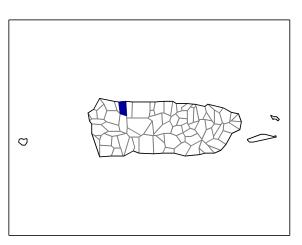


2002 Census of Agriculture Municipio Profile

Camuy, Puerto Rico



Number of farms

194 farms in 2002, 203 farms in 1998, down 4 percent.

Land in farms

11,856 cuerdas in 2002, 14,269 cuerdas in 1998, down 17 percent.

Average size of farm

61 cuerdas in 2002, 70 cuerdas in 1998, down 13 percent.

Market Value of Production

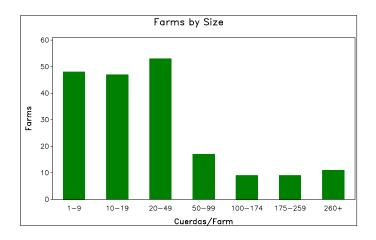
\$24,972,322 in 2002, \$28,598,439 in 1998, down 13 percent.Crop sales accounted for \$854,367 of the total value in 2002.Livestock sales accounted for \$24,117,955 of the total value in 2002.

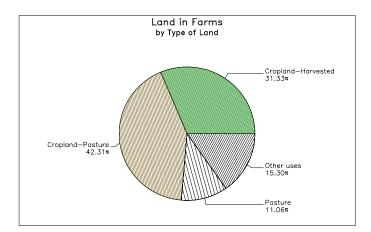
Market Value of Production, average per farm

\$128,723 in 2002, \$140,879 in 1998, down 9 percent.

Government Payments

\$1,738,447 in 2002, \$816,938 in 1998, up 113 percent.





Camuy, Puerto Rico

Ranked items among the 78 Puerto Rico municipios

Item	Quantity	Rank	Universe ¹
MARKET VALUE OF AGRICULTURAL PRODUCTS SOLD (\$)			
Total value of agricultural products sold	24,972,322	3	76
Value of crops including nursery and greenhouse	854,367	61	76
Value of livestock, poultry, and their products	24,117,955	3	76
VALUE OF SALES BY COMMODITY GROUP (\$)			
Horticulture specialities	56,584	59	64
Plantains	318,280	37	74
Coffee	59,438	30	63
Vegetables or melons	40,967	44	71
Fruit	30,304	44	71
Bananas	31,095	35	71
Root crops or tubers	52,971	27	70
Grains	8,340	29	62
Grasses and other crops	256,388	14	66
Poultry and eggs	(D)	(D)	66
Cattle and calves	1,726,455	4	75
Milk products	20,221,615	3	38
Hogs and pigs	96,800	23	73
Sheep and goats	18,420	7	61
Other livestock and other livestock products	227,515	7	66
TOP LIVESTOCK INVENTORY ITEMS (number)			
Poultry	69,812	19	72
Cattle and calves	18,110	3	75
Rabbits	(D)	8	59
Hogs and pigs	925	28	73
Sheep	387	10	69
TOP CROP ITEMS (cuerdas)			
Grasses or other crops	3,396	5	74
Plantains	243	32	74
Coffee	91	34	64
Oranges	34	26	68
Vegetables	33	32	71

Other Municipio Highlights

Economic Characteristics	Quantity	Operator Characteristics	Quantity
Farms by value of sales		Principal operators by primary occupation:	
\$60,000 or more	44	Farming	123
\$40,000 to \$59,999	2	Other	56
\$20,000 to \$39,999	15		
\$10,000 to \$19,999	19	Principal operators by sex:	
\$7,500 to \$9,999	9	Male	179
\$5,000 to \$7,499	22	Female	15
\$2,500 to \$4,999	29		
\$1.000 to \$2.499	12	All operators by highest level of school attended:	
Less than \$1,000	42	None	7
		Elementary	49
Farm production expenses (\$)		Secondary	97
Wages and salaries	2,374,190	College	22
Contract labor	42,850	Graduate	10

(D) Cannot be disclosed. (Z) Less than half of the unit shown. See "Census of Agriculture, Volume 1, Geographic Area Series" for complete footnotes. ¹ Universe is number of municipios in Puerto Rico with item.