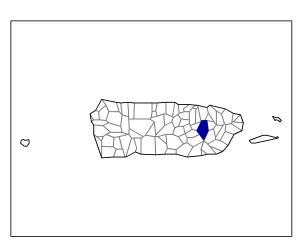


2002 Census of Agriculture Municipio Profile

Caguas, Puerto Rico



Number of farms

130 farms in 2002, 190 farms in 1998, down 32 percent.

Land in farms

5,851 cuerdas in 2002, 10,219 cuerdas in 1998, down 43 percent.

Average size of farm

45 cuerdas in 2002, 54 cuerdas in 1998, down 17 percent.

Market Value of Production

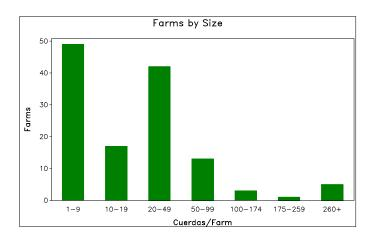
\$6,026,653 in 2002, \$6,835,075 in 1998, down 12 percent. Crop sales accounted for \$2,236,863 of the total value in 2002. Livestock sales accounted for \$3,789,790 of the total value in 2002.

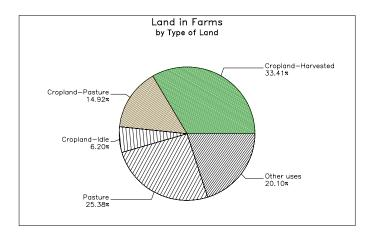
Market Value of Production, average per farm

\$46,359 in 2002, \$35,974 in 1998, up 29 percent.

Government Payments

\$501,239 in 2002, \$313,835 in 1998, up 60 percent.





Caguas, Puerto Rico

Ranked items among the 78 Puerto Rico municipios

Item	Quantity	Rank	Universe ¹
MARKET VALUE OF AGRICULTURAL PRODUCTS SOLD (\$)			
Total value of agricultural products sold	6,026,653	33	76
Value of crops including nursery and greenhouse Value of livestock, poultry, and their products	2,236,863 3,789,790	36 20	76 76
VALUE OF SALES BY COMMODITY GROUP (\$)			
Horticulture specialities	(D)	(D)	64
Plantains	569,815	25	74
Coffee	(D)	(D)	63
Vegetables or melons	139,694	26	71
Fruit	82,961	27	71
Bananas	61,460	29	71
Root crops or tubers	104,079	16	70
Grains	2,036	45	62
Grasses and other crops	16,575	46	66
Poultry and eggs	1,667,819	11	66
Cattle and calves	296,635	35	75
Milk products	1,714,772	19	38
Hogs and pigs	91,880	24	73
Sheep and goats	6,180	34	61
Other livestock and other livestock products	12,504	42	66
TOP LIVESTOCK INVENTORY ITEMS (number)			
Poultry	170,968	12	72
Cattle and calves	3,022	22	75
Hogs and pigs	956	26	73
Sheep	144	36	69
Horses	135	35	75
TOP CROP ITEMS (cuerdas)			
Grasses or other crops	1,076	23	74
Plantains	440	21	74
Coffee	173	28	64
Bananas	78	26	72
Oranges	74	15	68

Other Municipio Highlights

Economic Characteristics	Quantity	Operator Characteristics	Quantity
Farms by value of sales		Principal operators by primary occupation:	
\$60,000 or more	12	Farming	65
\$40,000 to \$59,999	3	Other	51
\$20,000 to \$39,999	18		
\$10,000 to \$19,999	19	Principal operators by sex:	
\$7,500 to \$9,999	9	Male	121
\$5,000 to \$7,499	19	Female	9
\$2,500 to \$4,999	20		
\$1.000 to \$2.499	14	All operators by highest level of school attended:	
Less than \$1,000	16	None	8
		Elementary	41
Farm production expenses (\$)		Secondary	49
Wages and salaries	1.022.700	College	21
Contract labor	121,977	Graduate	4

(D) Cannot be disclosed. (Z) Less than half of the unit shown. See "Census of Agriculture, Volume 1, Geographic Area Series" for complete footnotes. ¹ Universe is number of municipios in Puerto Rico with item.