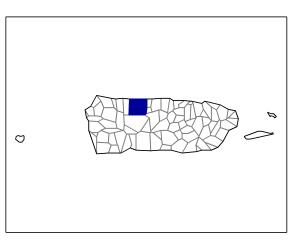


2002 Census of Agriculture Municipio Profile

Arecibo, Puerto Rico



Number of farms

207 farms in 2002, 295 farms in 1998, down 30 percent.

Land in farms

25,136 cuerdas in 2002, 27,328 cuerdas in 1998, down 8 percent.

Average size of farm

121 cuerdas in 2002, 93 cuerdas in 1998, up 30 percent.

Market Value of Production

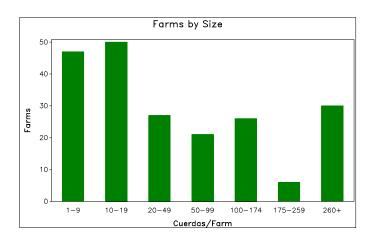
\$47,684,440 in 2002, \$44,643,516 in 1998, up 7 percent. Crop sales accounted for \$5,423,499 of the total value in 2002. Livestock sales accounted for \$42,260,941 of the total value in 2002.

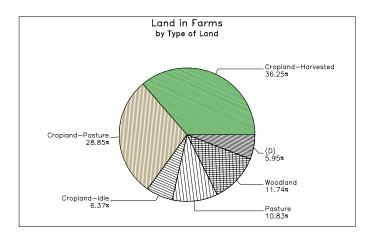
Market Value of Production, average per farm

\$230,360 in 2002, \$151,334 in 1998, up 52 percent.

Government Payments

\$3,733,213 in 2002, \$1,470,394 in 1998, up 154 percent.





Arecibo, Puerto Rico

Ranked items among the 78 Puerto Rico municipios

Item	Quantity	Rank	Universe ¹
MARKET VALUE OF AGRICULTURAL PRODUCTS SOLD (\$)			
Total value of agricultural products sold Value of crops including nursery and greenhouse Value of livestock, poultry, and their products	47,684,440 5,423,499 42,260,941	2 17 2	76 76 76
VALUE OF SALES BY COMMODITY GROUP (\$)			
Horticulture specialities Plantains Coffee Vegetables or melons Fruit Bananas Root crops or tubers Grains Grasses and other crops Poultry and eggs Cattle and calves Milk products Hogs and pigs Sheep and goats	$\begin{array}{c} 1,518,020\\ 81,447\\ (D)\\ 162,098\\ 79,485\\ 11,040\\ 4,206\\ 2,368\\ (D)\\ 8,495\\ 2,259,577\\ 38,314,234\\ (D)\\ 67,400\\ \end{array}$	13 56 (D) 24 28 49 60 42 (D) 40 2 2 (D) 1	64 74 63 71 71 71 70 62 66 66 66 66 75 38 73 61
Other livestock and other livestock products	202,750	8	66
TOP LIVESTOCK INVENTORY ITEMS (number)			
Cattle and calves Hogs and pigs Rabbits Poultry Sheep	29,917 7,121 4,775 1,655 1,129	2 2 3 40 5	75 73 59 72 69
TOP CROP ITEMS (cuerdas)			
Grasses or other crops Pineapples Palm trees Coffee Oranges	9,333 (D) 84 53 43	1 2 5 39 20	74 17 54 64 68

Other Municipio Highlights

Economic Characteristics	Quantity	Operator Characteristics	Quantity
Farms by value of sales		Principal operators by primary occupation:	
\$60,000 or more	74	Farming	109
\$40,000 to \$59,999	5	Other	92
\$20,000 to \$39,999	9		
\$10,000 to \$19,999	14	Principal operators by sex:	
\$7,500 to \$9,999	5	Male	199
\$5,000 to \$7,499	16	Female	8
\$2,500 to \$4,999	18		
\$1,000 to \$2,499	16	All operators by highest level of school attended:	
Less than \$1,000	50	None	1
		Elementary	17
Farm production expenses (\$)		Secondary	124
Wages and salaries	6,796,519	College	45
Contract labor	292,108	Graduate	11

(D) Cannot be disclosed. (Z) Less than half of the unit shown. See "Census of Agriculture, Volume 1, Geographic Area Series" for complete footnotes. ¹ Universe is number of municipios in Puerto Rico with item.