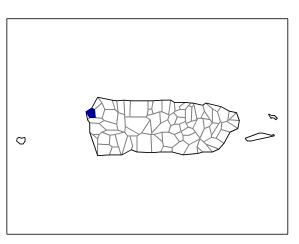


# **2002 Census of Agriculture Municipio Profile**

## Aguada, Puerto Rico



## Number of farms

247 farms in 2002, 239 farms in 1998, up 3 percent.

## Land in farms

3,557 cuerdas in 2002, 8,229 cuerdas in 1998, down 57 percent.

## Average size of farm

14 cuerdas in 2002, 34 cuerdas in 1998, down 59 percent.

## **Market Value of Production**

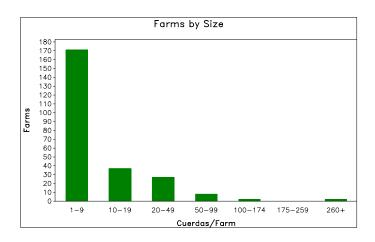
\$2,705,866 in 2002, \$2,262,525 in 1998, up 20 percent.Crop sales accounted for \$2,229,927 of the total value in 2002.Livestock sales accounted for \$475,939 of the total value in 2002.

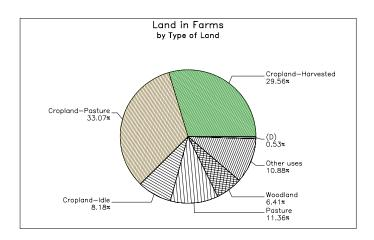
## Market Value of Production, average per farm

\$10,955 in 2002, \$9,467 in 1998, up 16 percent.

#### **Government Payments**

\$401,305 in 2002, \$815,792 in 1998, down 51 percent.





#### Aguada, Puerto Rico

#### Ranked items among the 78 Puerto Rico municipios

Item	Quantity	Rank	Universe <sup>1</sup>
MARKET VALUE OF AGRICULTURAL PRODUCTS SOLD (\$)			
Total value of agricultural products sold Value of crops including nursery and greenhouse Value of livestock, poultry, and their products	2,705,866 2,229,927 475,939	54 37 60	76 76 76
VALUE OF SALES BY COMMODITY GROUP (\$)			
Horticulture specialities Plantains Coffee Vegetables or melons Fruit Bananas Root crops or tubers Grains Grasses and other crops Poultry and eggs Cattle and calves Milk products Hogs and pigs Sheep and goats Other livestock and other livestock products	617,106 224,699 237,584 (D) 11,446 18,094 (D) (D) (D) - 544 228,220 - 86,025 7,000 154,150	25 46 20 (D) 55 39 (D) (D) (D) - 55 45 - 26 30 9	64 74 63 71 71 71 70 62 66 66 66 75 38 73 61 66
-	154,150	9	00
TOP LIVESTOCK INVENTORY ITEMS (number)			
Hogs and pigs Poultry Cattle and calves Rabbits Horses	1,489 1,469 1,035 540 210	16 42 63 26 15	73 72 75 59 75
TOP CROP ITEMS (cuerdas)			
Coffee Sugarcane Plantains Vegetables Grasses or other crops	402 (D) 172 137 136	22 8 41 13 61	64 17 74 71 74

#### **Other Municipio Highlights**

<b>Economic Characteristics</b>	Quantity	<b>Operator Characteristics</b>	Quantity
Farms by value of sales		Principal operators by primary occupation:	
\$60,000 or more	4	Farming	87
\$40,000 to \$59,999	3	Other	105
\$20,000 to \$39,999	8		
\$10,000 to \$19,999	19	Principal operators by sex:	
\$7,500 to \$9,999	10	Male	240
\$5,000 to \$7,499	19	Female	7
\$2,500 to \$4,999	36		
\$1,000 to \$2,499	77	All operators by highest level of school attended:	
Less than \$1,000	71	None	11
		Elementary	79
Farm production expenses (\$)		Secondary	73
Wages and salaries	671.110	College	16
Contract labor	10,380	Graduate	17

(D) Cannot be disclosed. (Z) Less than half of the unit shown. See "Census of Agriculture, Volume 1, Geographic Area Series" for complete footnotes. <sup>1</sup> Universe is number of municipios in Puerto Rico with item.