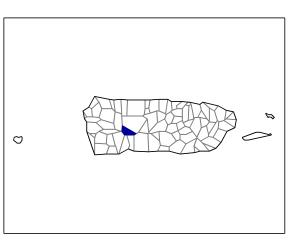


2002 Census of Agriculture Municipio Profile

Adjuntas, Puerto Rico



Number of farms

1,498 farms in 2002, 1,270 farms in 1998, up 18 percent.

Land in farms

25,864 cuerdas in 2002, 24,879 cuerdas in 1998, up 4 percent.

Average size of farm

17 cuerdas in 2002, 20 cuerdas in 1998, down 15 percent.

Market Value of Production

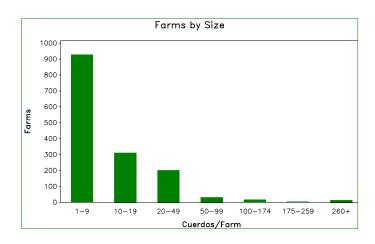
\$12,773,350 in 2002, \$10,325,134 in 1998, up 24 percent.Crop sales accounted for \$12,308,887 of the total value in 2002.Livestock sales accounted for \$464,463 of the total value in 2002.

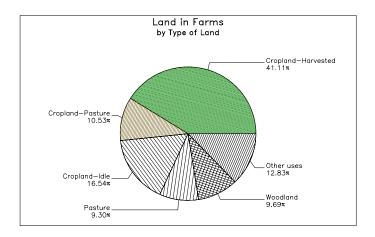
Market Value of Production, average per farm

\$8,527 in 2002, \$8,130 in 1998, up 5 percent.

Government Payments

\$1,967,796 in 2002, \$1,012,764 in 1998, up 94 percent.





Adjuntas, Puerto Rico

Ranked items among the 78 Puerto Rico municipios

Item	Quantity	Rank	Universe ¹
MARKET VALUE OF AGRICULTURAL PRODUCTS SOLD (\$)			
Total value of agricultural products sold Value of crops including nursery and greenhouse Value of livestock, poultry, and their products	12,773,350 12,308,887 464,463	12 2 61	76 76 76
VALUE OF SALES BY COMMODITY GROUP (\$)			
Horticulture specialities Plantains Coffee Vegetables or melons Fruit Bananas Root crops or tubers Grains Grasses and other crops Poultry and eggs Cattle and calves Milk products Hogs and pigs Sheep and goats	455,460 965,540 7,534,217 (D) 1,789,260 1,202,882 27,805 5,139 (D) 111,822 173,804 (D) (D) (D)	33 18 1 (D) 3 4 35 33 (D) 30 52 - (D) (D)	64 74 63 71 71 71 70 62 66 66 75 38 73 61
Other livestock and other livestock products	56,214	20	66
TOP LIVESTOCK INVENTORY ITEMS (number)			
Poultry Rabbits Cattle and calves Hogs and pigs Hives of bees	13,468 821 812 788 163	29 19 67 30 7	72 59 75 73 28
TOP CROP ITEMS (cuerdas)			
Coffee Bananas Oranges Plantains Citron	8,019 824 759 625 536	1 3 3 14 1	64 72 68 74 14

Other Municipio Highlights

Economic Characteristics	Quantity	Operator Characteristics	Quantity
Farms by value of sales		Principal operators by primary occupation:	
\$60,000 or more	29	Farming	729
\$40,000 to \$59,999	19	Other	649
\$20,000 to \$39,999	59		
\$10,000 to \$19,999	144	Principal operators by sex:	
\$7,500 to \$9,999	73	Male	1,336
\$5,000 to \$7,499	146	Female	162
\$2,500 to \$4,999	297		
\$1,000 to \$2,499	407	All operators by highest level of school attended:	
Less than \$1,000	324	None	51
	_	Elementary	533
Farm production expenses (\$)		Secondary	667
Wages and salaries	4,247,366	College	94
Contract labor	174,810	Graduate	59

(D) Cannot be disclosed. (Z) Less than half of the unit shown. See "Census of Agriculture, Volume 1, Geographic Area Series" for complete footnotes. ¹ Universe is number of municipios in Puerto Rico with item.