DoDEA 2001 Graduates' Post-secondary Plans and Scholarships

Summary Report

Prepared by Office of System Accountability

At the end of every school year, each high school in the Department of Defense Dependents Schools (DoDDS) and the Domestic Dependents Elementary and Secondary Schools (DDESS) is asked to complete a report indicating senior students' plans after graduation for the Department of Defense Education Activity (DoDEA) Office of System Accountability. This summary provides a look at the aggregate numbers collected from these high schools concerning DoDEA seniors' plans, the monies awarded to these students for scholarships, grants and financial aid, and also the colleges and universities they have chosen to attend.

In 2001, there were 3,066 seniors in DoDEA. The majority (74%) of the DoDEA graduating seniors indicate they will continue their education after graduation at a 4-year (57%), 2-year (15%) or vocational college or university (2%) as shown in Chart 1. Twenty (20%) percent of the 2001 graduates indicate they will enlist in the military or find other employment, while 4% remain undecided. The 2001 post secondary graduation plan percentages are consistent with the past five years as shown in Table 1.

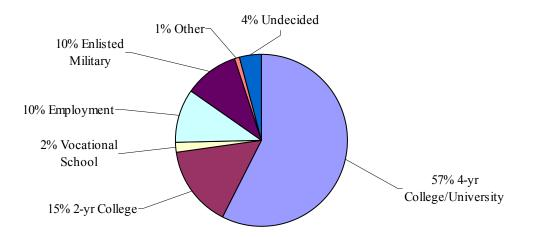


Chart 1: DoDEA 2001 Graduates' Plans After Graduation

Post-secondary Plans	1997 N=3,117	1998* N=3,058	1999 N=2,951	2000 N=2,981	2001 N=3,066
4-year College/University	59%	62%	57%	55%	57%
2-year College/University	14%	15%	17%	15%	15%
Vocational School	3%	2%	2%	2%	2%
Employment	10%	9%	9%	9%	10%
Enlisted Military	9%	9%	10%	10%	10%
Undecided/Other/Unreported	5%	7%	6%	9%	5%

Table 1: Graduates' Post-secondary Plans After Graduation (1997-2001)

*Percentages may not equal 100; some students reported plans to attend school and find employment.

When post-secondary plans are considered by Area, some modest differences are noted as seen in Table 2. For instance, the DDESS class of 2001 had a higher percentage of graduates planning to attend a 4-year college or university than either DoDDS-Europe or DoDDS-Pacific, but a higher percentage of Europe and Pacific DoDDS graduates indicated that they would attend a 2-year college or university. A smaller percentage of DDESS graduates, compared to DoDDS-Europe and DoDDS-Pacific graduates, planned to join the workforce immediately after high school. And, a larger percentage of DoDDS-Pacific graduates, compared to both DDESS and DoDDS-Europe, planned to enlist in the military.

Table 2: 2001 Graduates' Post-secondary Plans After Graduation by Area

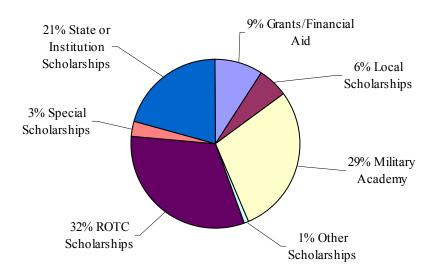
Post-secondary Plans	DDESS N=555	DoDDS-Europe N=1742	DoDDS-Pacific N=851
4-year College/University	68%	57%	52%
2-year College/University	8%	16%	16%
Vocational School	5%	2%	1%
Employment	5%	10%	13%
Enlisted Military	9%	8%	15%
Undecided/Other/Unreported	4%	6%	3%

*Percentages may not equal 100 due to rounding.

Scholarships and Financial Aid

The DoDEA graduating seniors of 2001 continued the tradition of earning millions of dollars in scholarship and financial aid monies. Much of the money earned is due to the large numbers of graduates who attend the military academies. An academy scholarship is approximately \$250,000 for a 4-year education. Additionally, a large percentage of DoDEA graduates receive ROTC scholarships, each of which is approximately \$70,000. In 2001, the DoDEA graduates earned over \$29 million dollars in scholarships, financial aid and grants, as shown in Chart 2.

Chart 2: DoDEA 2001 Graduates' Scholarships



Monies Earned: \$29,191,163

As can be seen in Charts 3, 4, and 5, the military academies and the ROTC scholarships make up the largest percent of monies earned by the graduating seniors in each of the Areas. Indeed, almost half of the monies earned by graduates in the DoDDS-Pacific Area was through the ROTC scholarship program and forty percent (40%) of the monies earned by DDESS graduates was through the military academies. However, DoDDS-Europe graduates earned a large proportion, a fourth, of their money through state or institution scholarships this year.

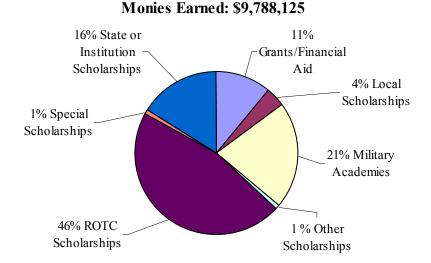


Chart 3: DoDDS-Pacific 2001 Graduates' Scholarships

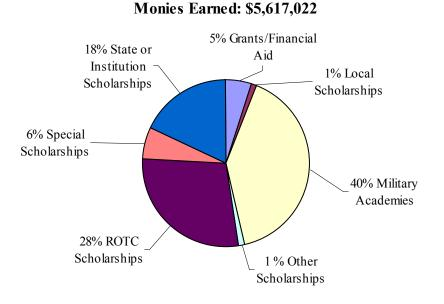
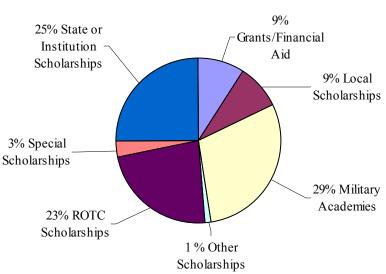


Chart 4: DDESS 2001 Graduates' Scholarships

Chart 5: DoDDS-Europe 2001 Graduates' Scholarships



Monies Earned: \$13,786,016

The 2001 graduates planned to attend 762 colleges and universities. Below is a representative list, which includes only the colleges or universities selected by more than five graduates.

Alabama State University American University Arizona State University Auburn University Austin Peay State University Brigham Young University California State University Central Texas College Chowan College Coastal Carolina Community College College of William & Mary Colorado State University East Carolina University Elizabethtown Community College Florida A&M University Florida Community College Florida Institute of Technology Florida State University George Mason University Georgia Southern University InterAmerican University Iowa State University James Madison University Kansas State University Louisiana State University Mesa Community College North Carolina A&T State University North Carolina State University Northern Arizona University Northern Virginia Community College Norwich University Okaloosa-Walton Community College Old Dominion University Pennsylvania State University Pensacola Junior College Purdue University **Richmond University** San Diego State University Southern Illinois University State University of New York

Stephen F. Austin University Tennessee State University Texas A&M University Texas Tech University United States Air Force Academy United States Military Academy University of Maryland University of Arizona University of California University of Central Florida University of Colorado University of Florida University of Hawaii University of Kentucky University of Louisville University of Maryland University of Massachusetts University of Missouri University of Nebraska University of Nevada University of North Carolina University of North Florida University of North Texas University of Puerto Rico University of Rochester University of Sacred Heart University of San Diego University of South Carolina University of South Florida University of Tampa University of Tennessee University of Texas University of Utah University of Virginia University of Washington University of West Florida Utah State University Virginia Tech University Western Kentucky University Wright State University

As can be seen from this report, the DoDEA graduates continue to excel in many ways. Very large proportions continue their education at a college, university or vocational school and earn millions of dollars of scholarships and financial aid to help them achieve their goals.