#### **TBI Numbers By Severity – All Armed Forces DoD Numbers for Traumatic Brain Injury** 2003 Totals Penetrating 276 Severe 173 Moderate 2.643 Mild 9.770 Not Classifiable 36 Total - All Severities 12.898 Source: Armed Forces Health Surveillance Center Numbers for 2003, as of 16 May 2011

**Concussion/Mild TBI is characterized by the following:** A confused or disoriented state which lasts less than 24 hours; loss of consciousness for up to 30 minutes; memory loss lasting less than 24 hours; and structural brain imaging (MRI or CT scan) yielding normal results.

**Moderate TBI is characterized by the following:** A confused or disoriented state which lasts more than 24 hours; loss of consciousness for more than 30 minutes, but less than 24 hours; memory loss lasting greater than 24 hours but less than seven days; and structural brain imaging yielding normal or abnormal results.

**Severe TBI is characterized by the following:** A confused or disoriented state which lasts more than 24 hours; loss of consciousness for more than 24 hours; memory loss for more than seven days; and structural brain imaging yielding normal or abnormal results.

**Penetrating TBI, or open head injury, is characterized by the following:** A head injury in which the dura mater, the outer layer of the meninges, is penetrated. Penetrating injuries can be caused by high-velocity projectiles or objects of lower velocity such as knives, or bone fragments from a skull fracture that are driven into the brain.

Numbers for 2003, as of 16 May 2011

## **TBI Numbers By Armed Forces Branch – Army**



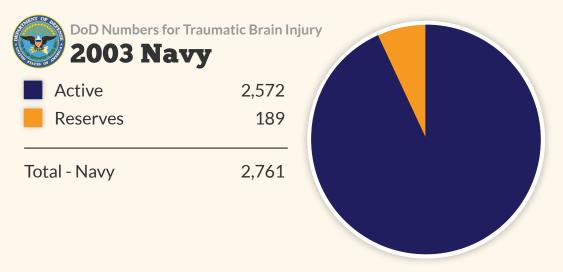
Source: Armed Forces Health Surveillance Center

Numbers for 2003, as of 16 May 2011

Service	Component	Severity	2003
Army	Active	Penetrating	91
		Severe	58
		Moderate	734
		Mild	2,990
		Not Classifiable	7
	Guard	Penetrating	25
		Severe	14
		Moderate	213
		Mild	778
		Not Classifiable	5
	Reserves	Penetrating	10
		Severe	2
		Moderate	147
		Mild	448
		Not Classifiable	3

Numbers for 2003, as of 16 May 2011

### **TBI Numbers By Armed Forces Branch – Navy**



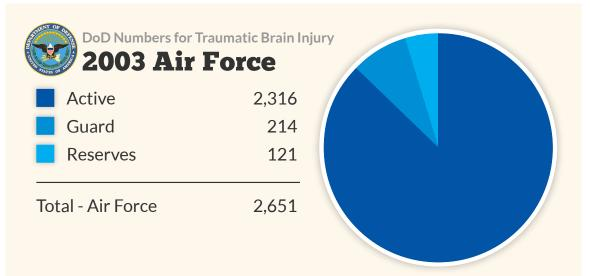
Source: Armed Forces Health Surveillance Center

Numbers for 2003, as of 16 May 2011

Service	Component	Severity	2003
Navy	Active	Penetrating	51
		Severe	36
		Moderate	632
		Mild	1,843
		Not Classifiable	10
	Reserves	Penetrating	2
		Severe	1
		Moderate	50
		Mild	136
		Not Classifiable	-

Numbers for 2003, as of 16 May 2011

### **TBI Numbers By Armed Forces Branch – Air Force**



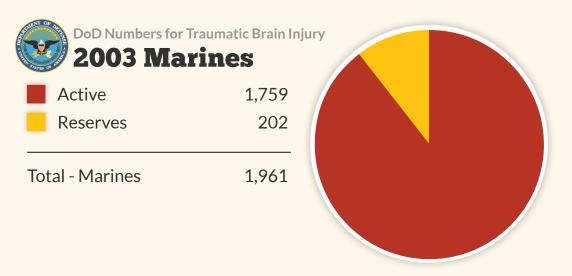
Source: Armed Forces Health Surveillance Center

Numbers for 2003, as of 16 May 2011

Service	Component	Severity	2003
Air Force	Active	Penetrating	41
		Severe	35
		Moderate	375
		Mild	1,863
		Not Classifiable	2
	Guard	Penetrating	1
		Severe	2
		Moderate	36
		Mild	174
		Not Classifiable	1
	Reserves	Penetrating	1
		Severe	2
		Moderate	18
		Mild	99
		Not Classifiable	1

Numbers for 2003, as of 16 May 2011

# **TBI Numbers By Armed Forces Branch – Marines**



Source: Armed Forces Health Surveillance Center

Numbers for 2003, as of 16 May 2011

Service	Component	Severity	2003
Marines	Active	Penetrating	44
		Severe	19
		Moderate	389
		Mild	1,300
		Not Classifiable	7
	Reserves	Penetrating	10
		Severe	4
		Moderate	49
		Mild	139
		Not Classifiable	-

Numbers for 2003, as of 16 May 2011