Jason Henderson Vice President and Branch Executive Federal Reserve Bank of Kansas City — Omaha Branch www.kansascityfed.org/omaha January 24, 2012

Economic Forecast Highlighting Labor Market Trends



The views expressed are those of the author and do not necessarily reflect the opinions of the Federal Reserve Bank of Kansas City or the Federal Reserve System.

The Goal: Foster Maximum Employment and Stable Prices

Economic Projections of Federal Open Market Committee Members, Central Tendency, November 22, 2011

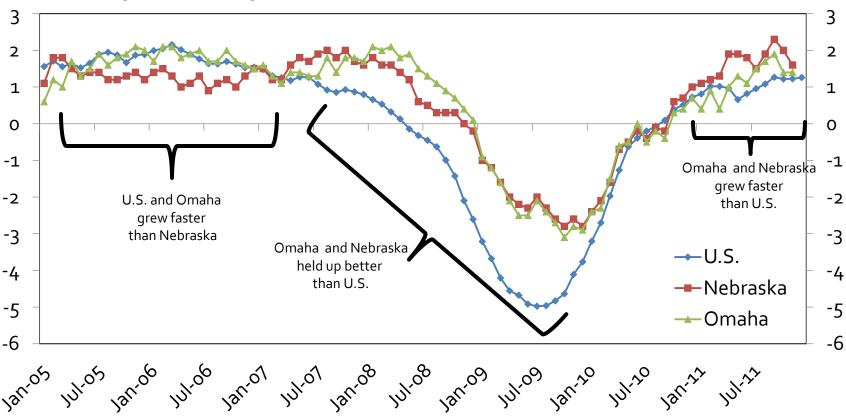
	2012	2013	2014	Longer Run
Real GDP Growth	2.5 to 2.9	3.0 to 3.5	3.0 to 3.9	2.4 to 2.7
June '11 projection	3.3 to 3.7	3.5 to 4.2	n.a.	2.5 to 2.8
Unemployment Rate	8.5 to 8.7	7.8 to 8.2	6.8 to 7.7	5.2 to 6.0
June '11 projection	7.8 to 8.2	7.0 to 7.5	n.a.	5.2 to 5.6
PCE Inflation	1.4 to 2.0	1.5 to 2.0	1.5 to 2.0	1.7 to 2.0
June '11 projection	1.5 to 2.0	1.4 to 2.0	n.a.	1.7 to 2.0

Source: Summary of Economic Projections, Minutes of the Federal Open Market Committee, June 23-24, 2009. Available at www.federalreserve.gov



U.S., Nebraska, and Omaha Employment Growth

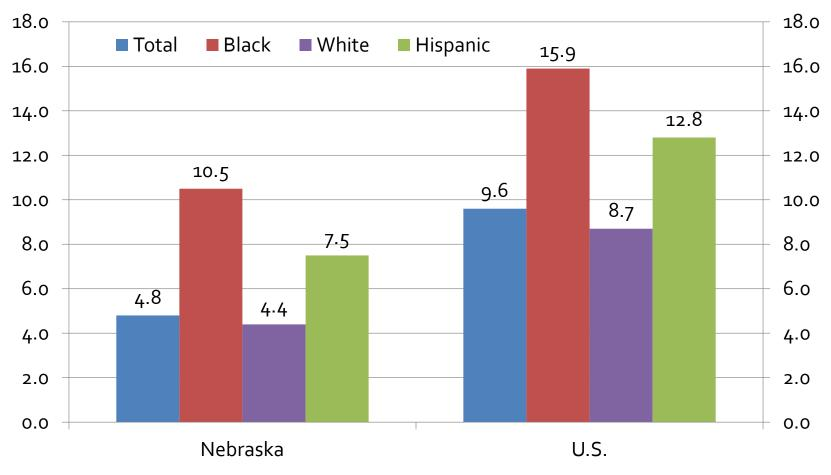
Percent change from year ago



Calculations based on BLS data



Unemployment Rate by Race and Ethnicity (2010)

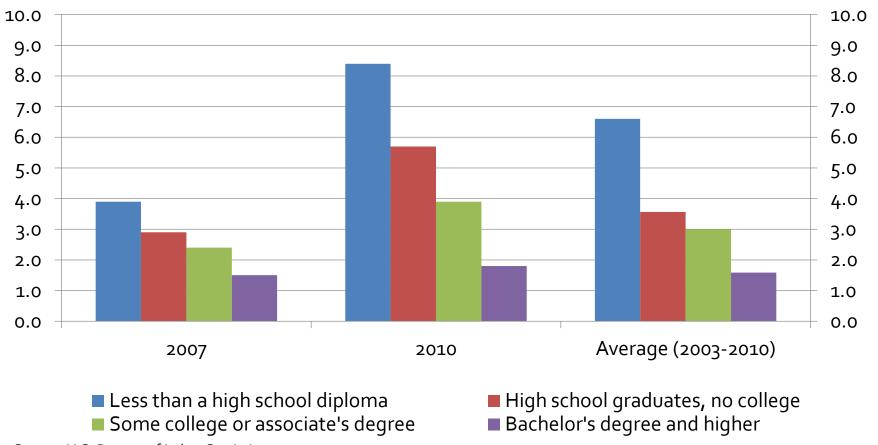






Unemployment Rate by Educational Attainment, Nebraska

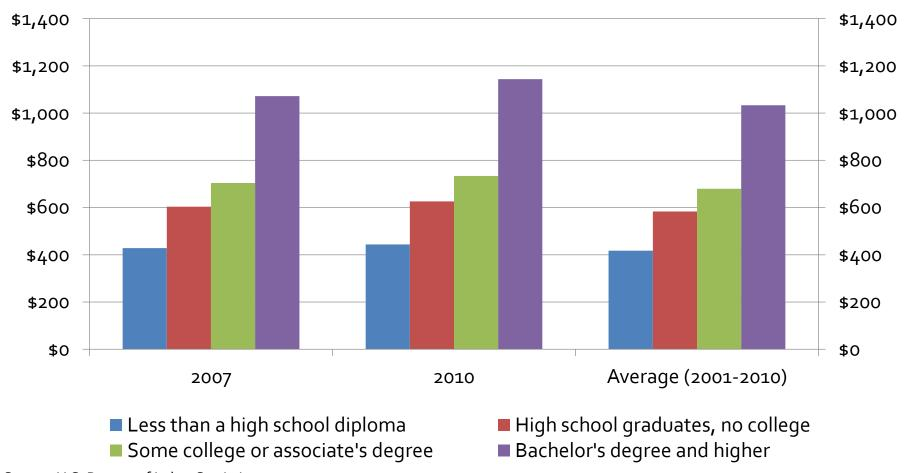
Percent Unemployment



Source: U.S. Bureau of Labor Statistics



Median Weekly Earnings by Educational Attainment



Source: U.S. Bureau of Labor Statistics



For More Information on The Nebraska Economy

www.kansascityfed.org/omaha

