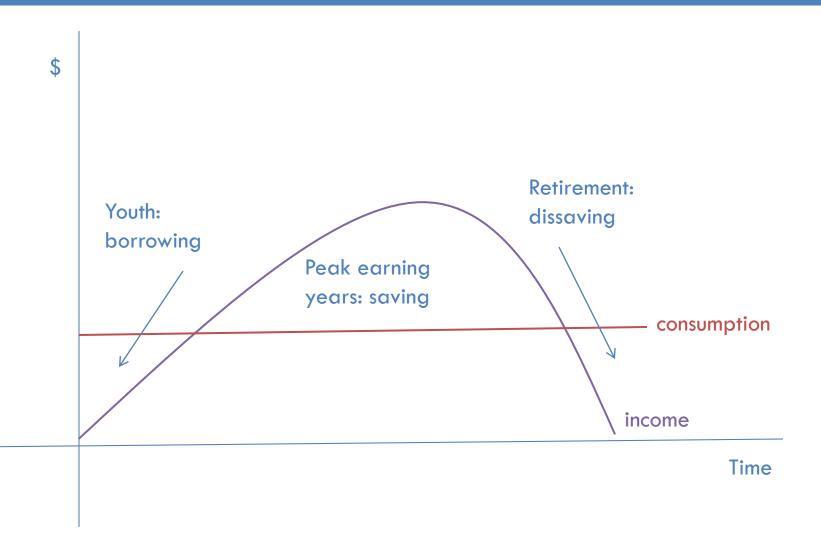
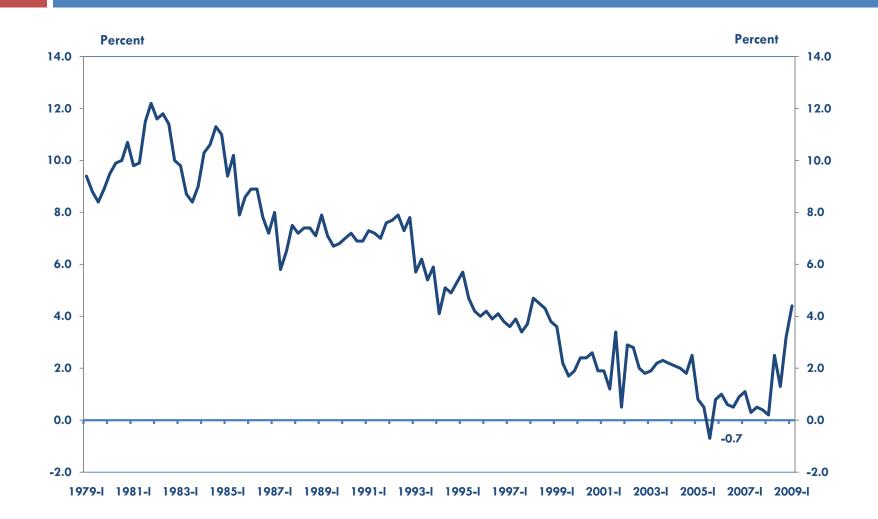
FINANCIAL EDUCATION IN THE WORKPLACE

The Need for Financial Education

Consumption Smoothing



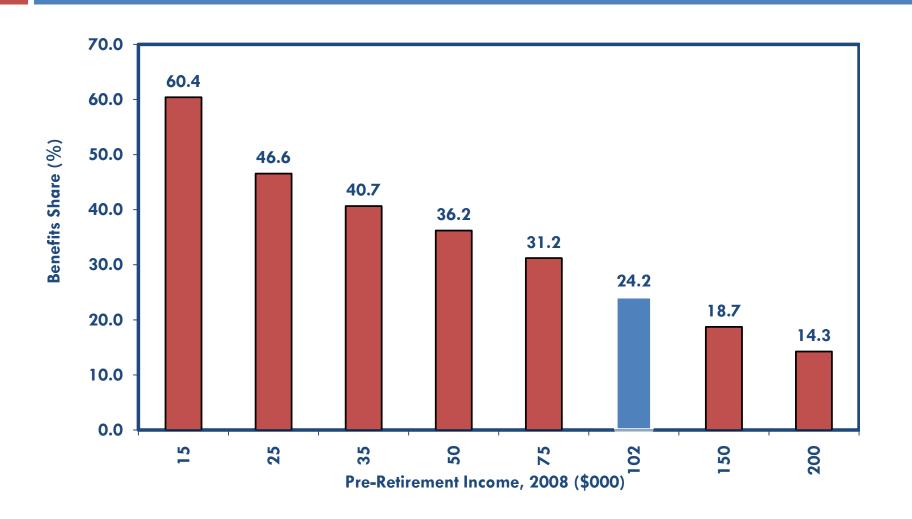
U.S. Personal Savings Rate



Retirement Savings Outlook is Grim

- Median value of holdings in retirement accounts is \$45,000 (2007 SCF)
- 45 percent of workers elect to cash-out 401(k)'s upon leaving

Estimated Social Security Benefits



Credit and Debt

- Median outstanding debt for families holding debt increased by 27 percent from 2004 to 2007
- Credit card delinquencies (60 days = 4.44%) and charge-offs have hit record highs this year
- Bankruptcies, after declining significantly between
 2006 and 2008 (due to rules changes) have picked
 up 29 percent hence
- Foreclosure rates are at all time highs

Conceptual Framework/Hypotheses

- Many times people make bad financial decisions because they do not know enough to make good financial decisions
- Personal financial education enhances personal financial knowledge
- Better personal financial knowledge leads to better personal financial outcomes
- Better personal financial outcomes lead to better workers
- Providing financial education at the workplace is good for the bottom line

How Personal Financial Problems Translate into Workplace Problems

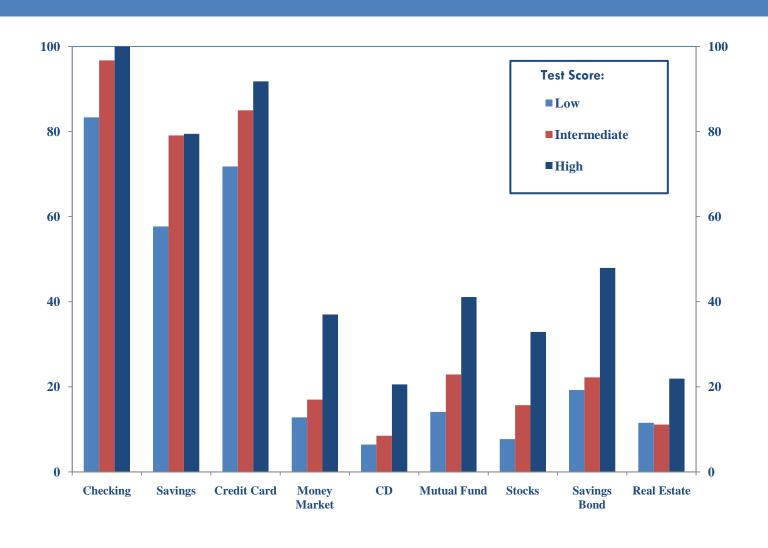
- Potential Costs (examples)
 - Absenteeism/Tardiness/Turnover
 - Garnishment
 - Increased Use of Employee Assistance Programs
 - □ Failure to Meet 401(K) Nondiscrimination Tests
 - Fiduciary Liabilities (ERISA)
 - Theft/Embezzlement
 - Accidents
 - Workplace Violence
 - Stress leads to lower productivity

Study Evidence

Financial Knowledge and Behavior

Do you follow a monthly budget?			
	TEST SCORE		
	Low	Intermediate	High
Yes	28	28	36
Do you generally pay off your credit card balances every month?			
_	Low	Intermediate	High
Yes	38	40	58
Credit card balances relative to credit limits			
	Low	Intermediate	High
0%	17	26	49
0% - 10%	39	31	24
10% - 25%	8	11	8
25% - 50%	12	16	7
> 50%	24	17	13
< 10%	56	57	72
< 25%	64	68	81
Credit card balances relative to income			
	Low	Intermediate	High
< 10%	84	79	92
10% - 25%	7	14	6
25% - 50%	6	4	2
> 50%	3	3	0
< 25%	91	93	98
Emergency fund adequacy (at least three months of expenses saved outside of retirement accounts			
_	Low	Intermediate	High
None	37	37	16
Insufficient	58	59	71
Sufficient	5	4	12
Retirement savings relative to age and income (see formula in text)			
_	Low	Intermediate	High
Low	69	52	33
Moderate	13	17	19
High	18	31	48
All values expressed in percentage of total in test score cohort			

Financial Knowledge and Sophistication



Study Evidence

Cohort Study

Details of Cohort Study

- Increase in use of budgets*
- Substantial reduction in number paying bills late
- Share paying off cards every month increased by 50%
- Most credit card balances declined, compared to 11.2% increase nationally over same period
- Significant reduction in 401(k) loans at retail site
- Some large debt pay-offs

Details of Cohort Study

- Modest increase in numbers holding mutual funds and certificates of deposit (lower holding stocks)
- Many reported that they "had more money than they thought"
- Increases for most in savings outside of retirement
- Retirement planning
 - Most reported more retirement planning
 - Share of income saved for retirement increased 13%
 - Money balances in 401(k)s increased by 70%
 - □ In one company, 401(k) enrollment increased from 65% to 100%
 - Increased contributions for many who had previously enrolled in a 401(k)

Details of Cohort Study

- Many reported less stress in their lives
 - after getting financial house in order
 - improved relationship with spouse because of reduced money concerns
 - Large increase in satisfaction with financial situation
- Some reduction in garnishments
- Enrollment in health care FSA increased from 45% to 70%
- □ Fewer payday advances and 401(k) loans

Federal Reserve Bank of Kansas City

Community Affairs
Department

1 Memorial Drive Kansas City, MO 64198-0001 Kelly D. Edmiston Senior Economist

Tel: (816) 881-2004

Email: kelly.edmiston@kc.frb.org