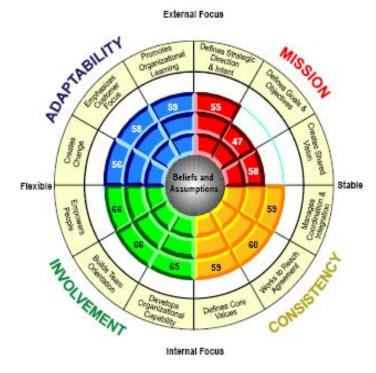
# DLA – Overall Composite (2006)

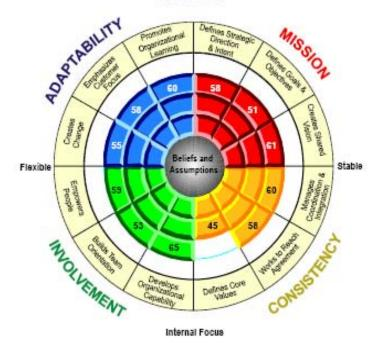


Self

### Leaders' Perceptions of Themselves:

- 10 of 12 (83%) attributes in the 3<sup>rd</sup> quartile.
- 2 of 12 (17%) attributes in the 2<sup>nd</sup> quartile.
- Team Orientation/Empowerment, Involvement, and Internal Focus are the strongest leadership skills.
- Goals and Objectives, Mission, and External Focus are the most challenging leadership skills.
- Average Percentile Score: 58.3

External Focus

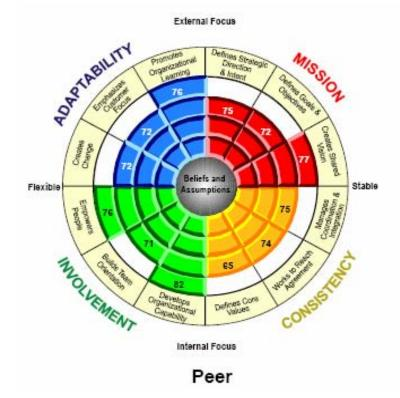


**Combined Other** 

## **Others' Perceptions of Leaders:**

- 11 of 12 (92%) attributes in the 3<sup>rd</sup> quartile.
- 1 of 12 (8%) attributes in the 2<sup>nd</sup> quartile.
- Organizational Capability, Involvement, and Flexibility are the strongest leadership skills.
- Core Values, Consistency, and Stability are the most challenging leadership skills.
- Average Percentile Score: 56.9

# DLA – Overall Composite (2006)



reaction of the second second

External Focus

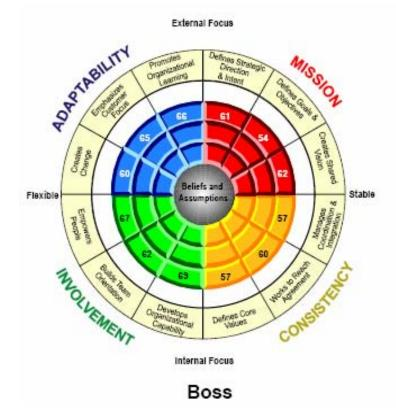
#### **Peers' Perceptions of Leaders:**

- 4 of 12 (33%) attributes in the 4<sup>th</sup> quartile.
- 8 of 12 (67%) attributes in the 3<sup>rd</sup> quartile.
- Organizational Capability, Involvement, and Flexibility are the strongest leadership skills.
- Core Values, Consistency, and Stability are the most challenging leadership skills.
- Average Percentile Score: 73.9

## **Direct Reports' Perceptions of Leaders:**

- 12 of 12 (100%) attributes in the 2<sup>nd</sup> quartile.
- Organizational Capability/Vision, Involvement, and Flexibility are the strongest leadership skills.
- Core Values, Consistency, and Stability are the most challenging leadership skills.
- Average Percentile Score: 43.1

# DLA – Overall Composite (2006)



response of the second second

External Focus

### **Boss' Perceptions of Leaders:**

- 12 of 12 (100%) attributes in the 3<sup>rd</sup> quartile.
- Organizational Capability, Involvement, and Flexibility are the strongest leadership skills.
- Goals and Objectives, Consistency, and Stability are the most challenging leadership skills.
- Average Percentile Score: 61.7

## **Others' Perceptions of Leaders:**

- 2 of 12 (17%) attributes in the 3<sup>nd</sup> quartile.
- 10 of 12 (83%) attributes in the 2<sup>nd</sup> quartile.
- Organizational Capability/Vision, Involvement, and Flexibility are the strongest leadership skills.
- Core Values, Consistency, and Stability are the most challenging leadership skills.
- Average Percentile Score: 45.8