Jason Henderson Vice President and Branch Executive Federal Reserve Bank of Kansas City – Omaha Branch www.kansascityfed.org/omaha October 21, 2010

Transforming Nebraska's Economy: Building on the Recovery



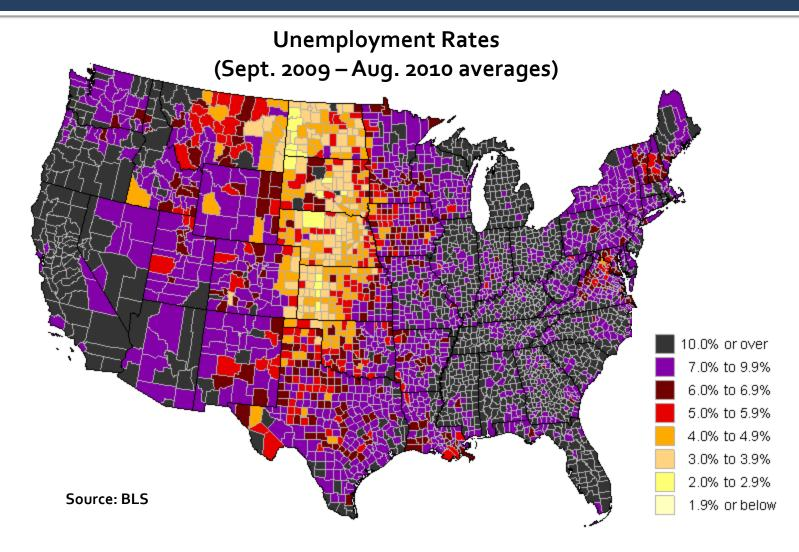
The views expressed are those of the author and do not necessarily reflect the opinions of the Federal Reserve Bank of Kansas City or the Federal Reserve System.

Today's Roadmap

- Nebraska's economy shakes off the summer lull.
- Agriculture rebounds with strong demand and lean supplies.
- Seizing opportunities in the recovery.



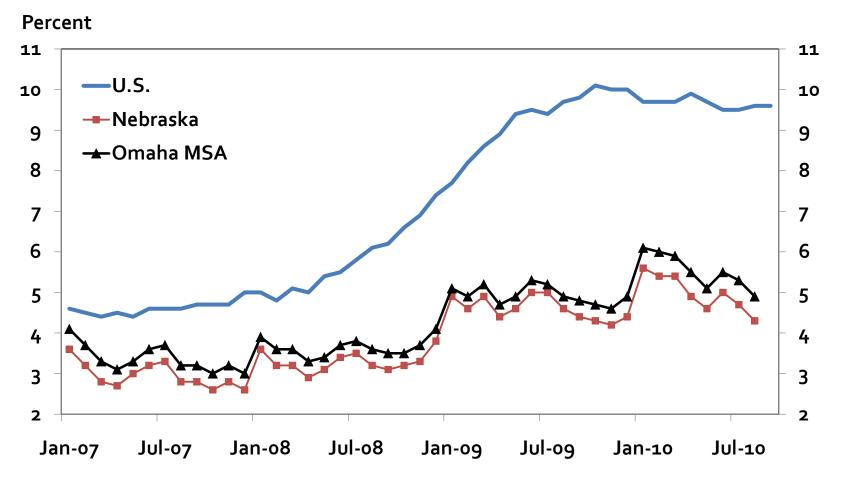
The Great Plains has withstood the recession better than the rest of the nation.





Job losses have not been as sharp as the nation as a whole.

U.S. and Nebraska Unemployment Rates

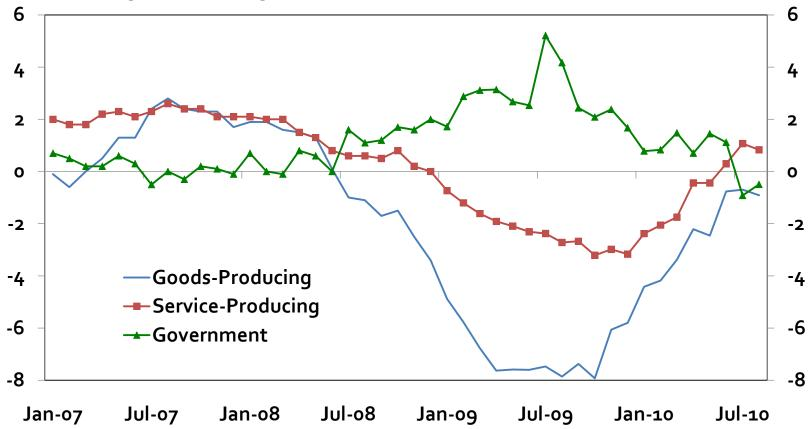




Private-sector service jobs pace the recovery with stabilizing goods-producing sectors.

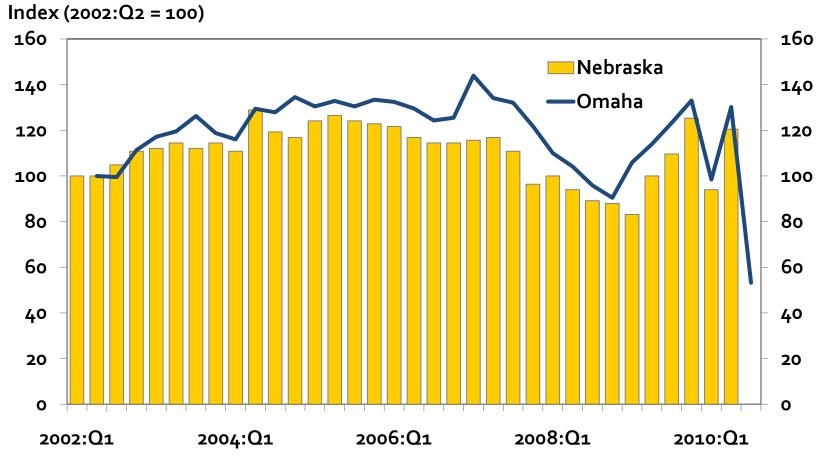
Nebraska Job Growth by Sector

Percent change from year ago



Home sales plummet after the end of the tax credit.

Nebraska and Omaha Home Sales



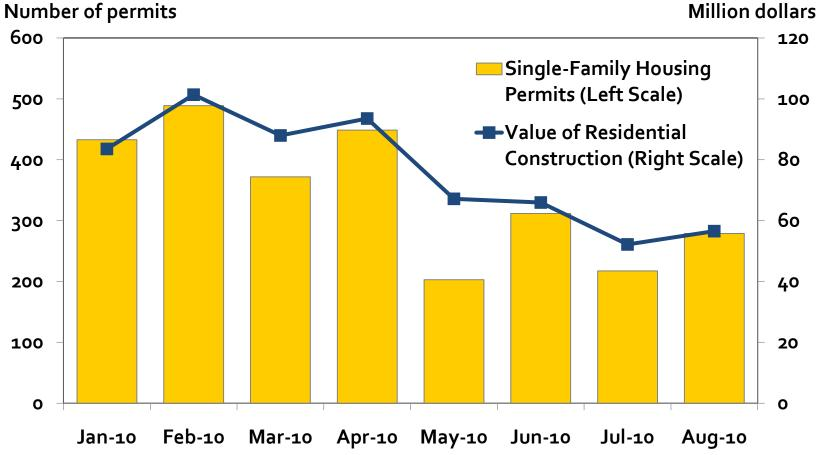
Source: National Association of Realtors and local realtors association

Federal Reserve Bank of Kansas City – Omaha Branch Regional, Public and Community Affairs Division



Has housing construction activity hit bottom?

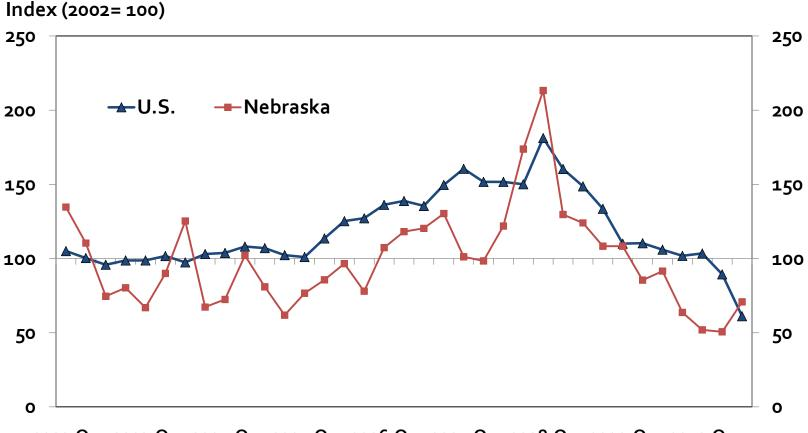
Nebraska Housing Permits and Value of Residential Construction



Source: National Association of Realtors and local realtors association

Is the uptick in commercial construction sustainable?

U.S. and Nebraska Non-residential Construction

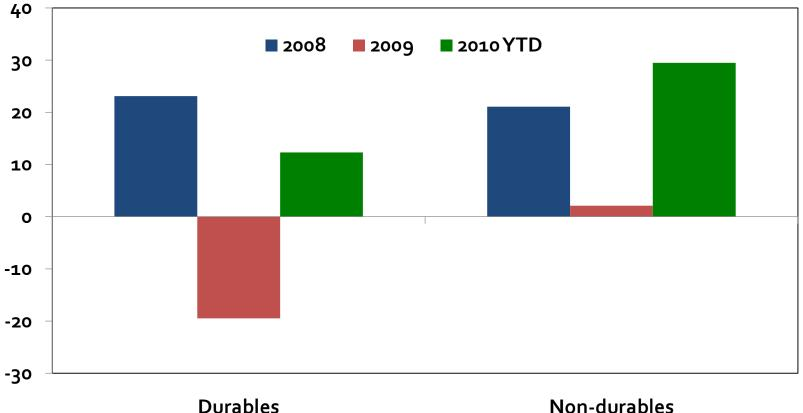


2002:Q1 2003:Q1 2004:Q1 2005:Q1 2006:Q1 2007:Q1 2008:Q1 2009:Q1 2010:Q1

Manufactured exports rebound led by ag-related firms.

Nebraska Manufactured Export Growth





Non-durables

Source: WISERtrade 2010 data are through June



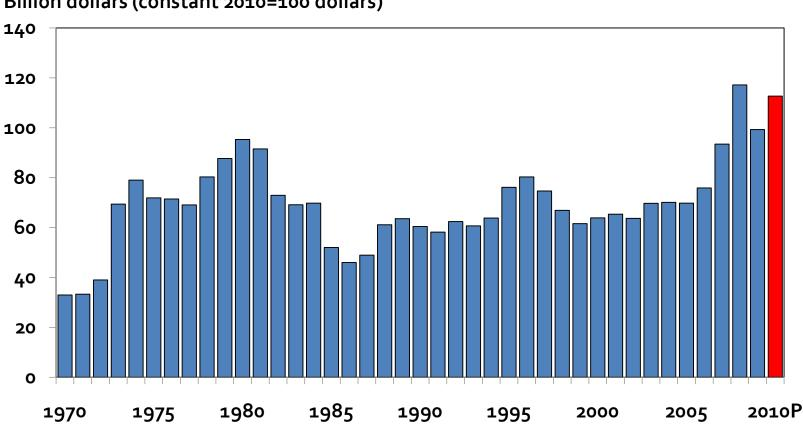
Today's Roadmap

- Nebraska's economy shakes off the summer lull.
- Agriculture rebounds with strong demand and lean supplies.



U.S. agricultural exports have rebounded.

Real U.S. Agricultural Exports



Billion dollars (constant 2010=100 dollars)

Source: USDA

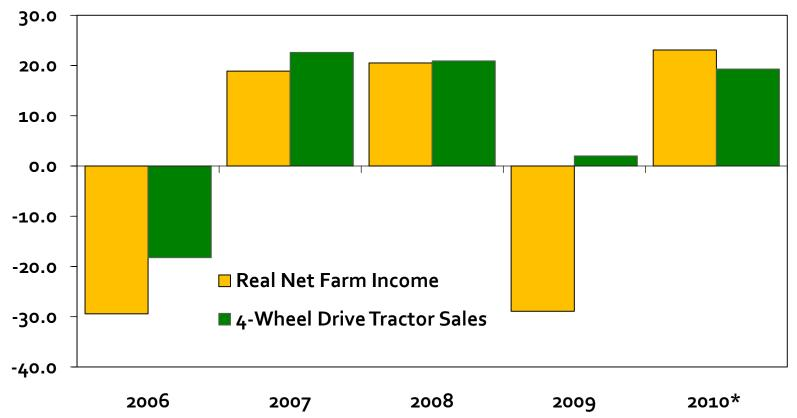
* 2010 projection based on export growth through July 2010



Stronger farm incomes boost agricultural equipment sales.

U.S. Real Net Farm Income and Agricultural Equipment Sales





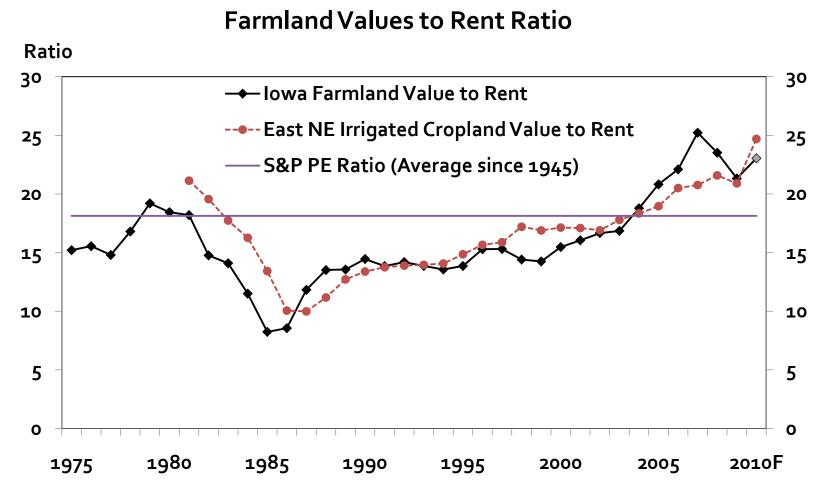
Source: Association of Equipment Manufacturers and USDA

* Tractor Sales data are year-to-date through July and Net Farm Income forecast for 2010 dated August 31, 2010.

Federal Reserve Bank of Kansas City – Omaha Branch Regional, Public and Community Affairs Division



Is a farmland bubble brewing? Are farmland values too high or rents too low?



Calculations based on Iowa State University and University of Nebraska data



Today's Roadmap

- Nebraska's economy shakes off the summer lull.
- Agriculture rebounds with strong demand and lean supplies.
- Seizing opportunities in the recovery.



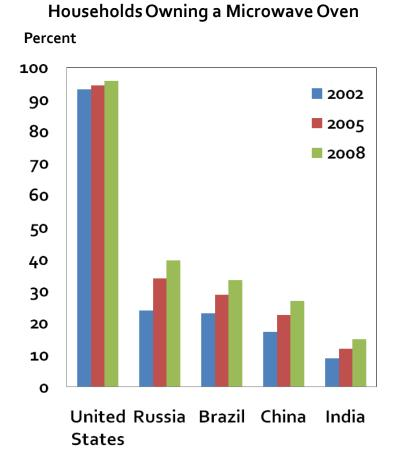
1) Recognize that the Consumer is King.

Rising demand lifts all boats. From where will demand emerge?

What types of products do they want?

The Example of Food

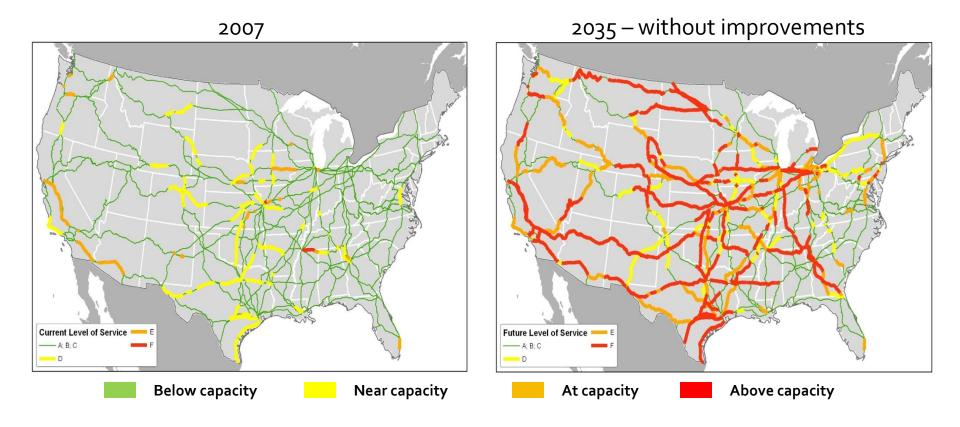
- In 2008, almost half of the world's population earns less than \$2.50 per day.
- At \$2.50 per day, most hunger problems are solved and people start incorporating proteins into their diet.
- Household amenities, such as microwave ovens, also shift food demand.





2) Infrastructure investments are needed to connect Nebraska to the global economy.

Railroad Capacity



Source: U.S. Dept. of Transportation



3) Entrepreneurs are the foundations for revitalization.

- Communities with stronger entrepreneurial activity have stronger economic growth.
- The benefits of entrepreneurship spill over to neighboring communities.
- The benefits of entrepreneurship build over time.
- Entrepreneurship is "creative destruction". A business closing is not a failure, if it is replaced by a new business.

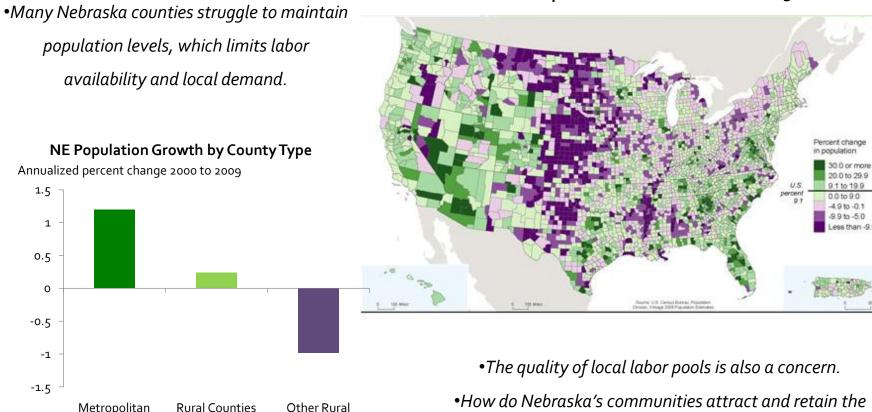
Entreprenurship Index – 2008

<u>State</u>	<u>Rank</u>
Wyoming	7
Kansas	17
Colorado	18
Minnesota	23
Nebraska	24
South Dakota	36
lowa	46

Source: Bureau of Business Research, U. of Nebraska-Lincoln Index is composed of employer establishment growth, business formation rate, patents, and gross receipts of sole proprietorships and partnerships.



4) Attracting and retaining labor is key.



U.S. Population Growth: 2000 to 2009

best and brightest?

Calculations based on U.S. Census data

Metropolitan

Counties

Containing a City

with More than 10,000 residents Counties

1.5

1

0.5

0

-0.5

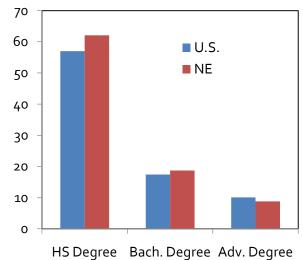
-1

-1.5



5) High-quality labor is imperative for global competitiveness

U.S. and Nebraska Educational Attainment



Percent of population

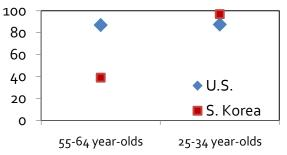
Source: Census Bureau

- •The rest of the world is closing the education gap in secondary and college education.
- •As the quantity gap closes, we need to focus on quality.
- •But what does quality mean?

Educational Attainment by Age Group

Secondary Education

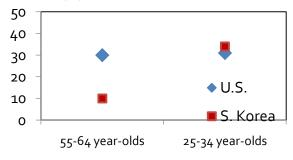
Percent of population in 2007



Source: OECD, Brookings Institution

4 –year College Degree

Percent of population in 2007



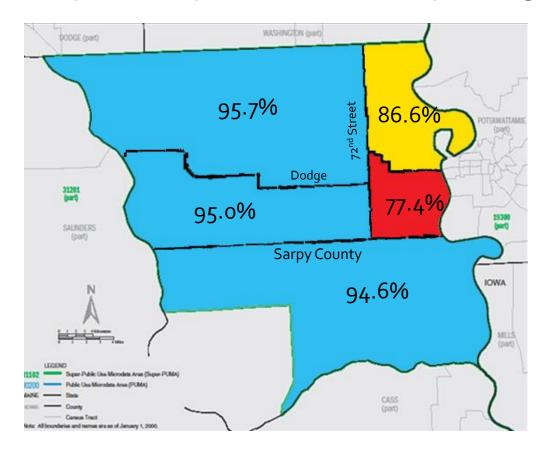
Source: OECD, Brookings Institution



Educational attainment varies across the city.

Educational Attainment

(Percent of Population 25 years or older who completed high school)



Source: American Community Survey, 2009



Conclusions

The recovery is underway in Nebraska, led by agriculture.

- Modest job gains and low unemployment.
- Stronger export activity offers opportunities in a global market.
- To compete globally, Nebraska must ...
 - Be entrepreneurial and innovative,
 - Provide the infrastructure for businesses to thrive, and
 - Contain great communities where people want to live, work, and play.

"It is not the strongest of the species that will survive, nor the most intelligent, but the most responsive to change."

Charles Darwin

Federal Reserve Bank of Kansas City Omaha Branch

For additional information on the Nebraska economy

www.kansascityfed.org/omaha

