Jason Henderson
Vice President and Branch Executive
Federal Reserve Bank of Kansas City — Omaha Branch
www.kansascityfed.org/omaha
December 1, 2010

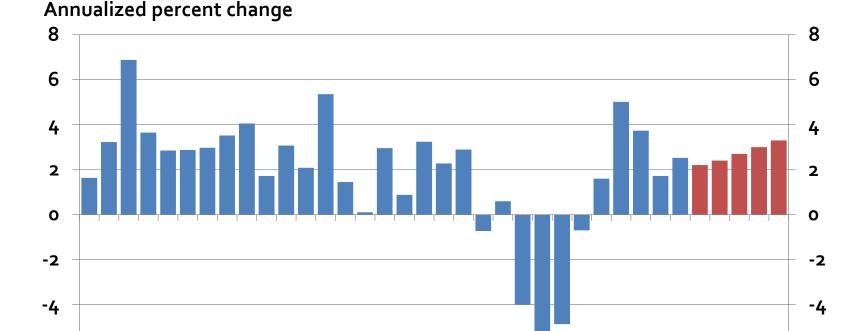
Economic Update



The views expressed are those of the author and do not necessarily reflect the opinions of the Federal Reserve Bank of Kansas City or the Federal Reserve System.

Economic conditions are expected to strengthen in 2011.

Real U.S. GDP Growth



2003:Q1 2004:Q1 2005:Q1 2006:Q1 2007:Q1 2008:Q1 2009:Q1 2010:Q1 2011:Q1

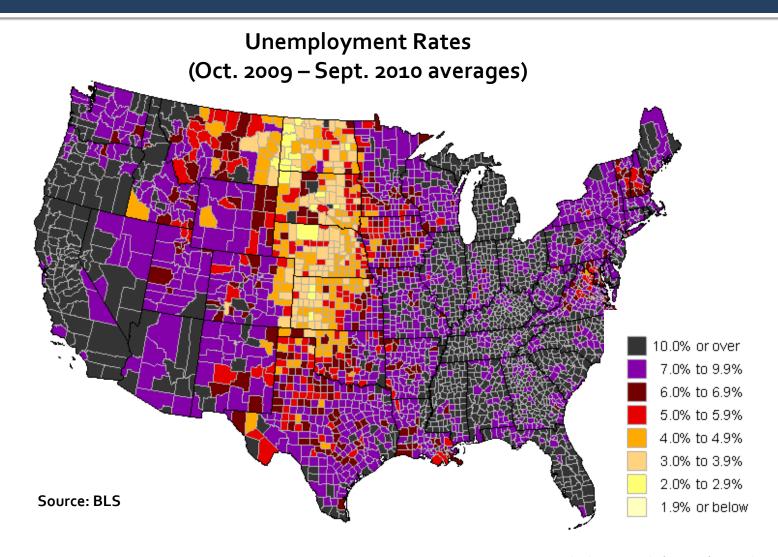
Calculations based on Bureau of Economic Analysis data

-6

-8

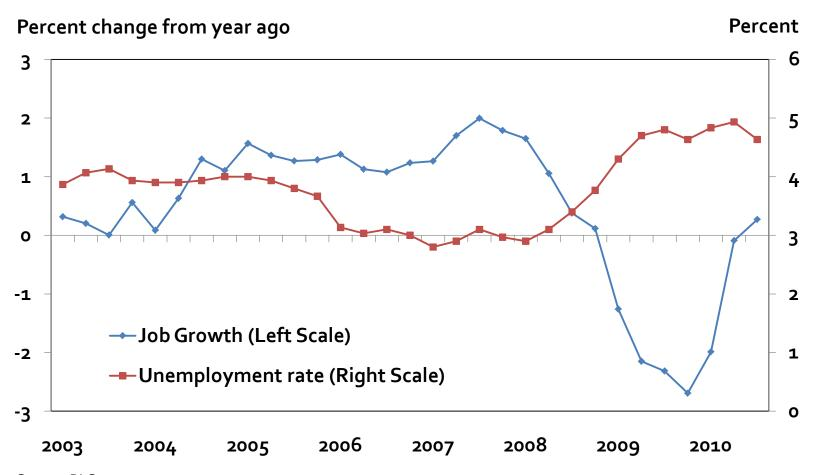


Economic moods are often based on jobs, jobs, or lack of jobs.



Nebraska's challenge is a lack of surplus workers.

Nebraska Job Growth and Unemployment Rates

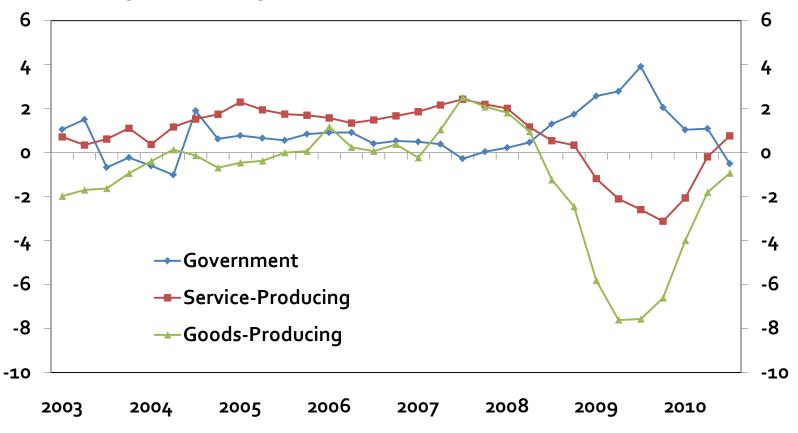




Similar to national trends, the private sector has been adding jobs since the beginning of the year.

Nebraska Job Growth by Sector

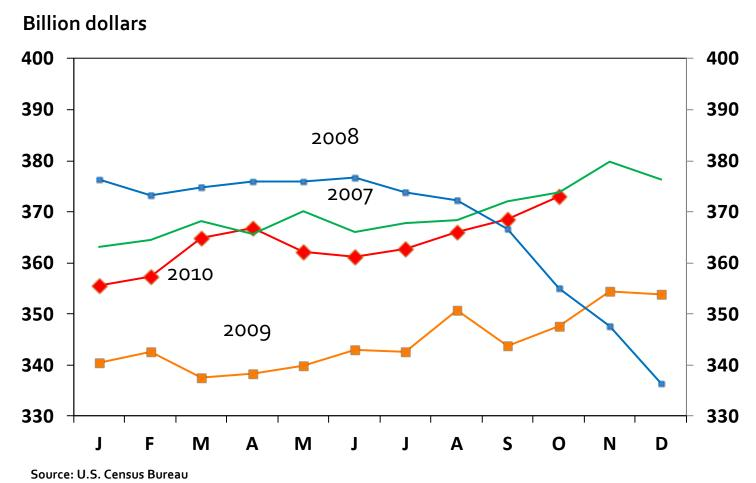
Percent change from year ago



Source: BLS

Consumer spending is on the rise.

U.S. Monthly Retail and Food Sales

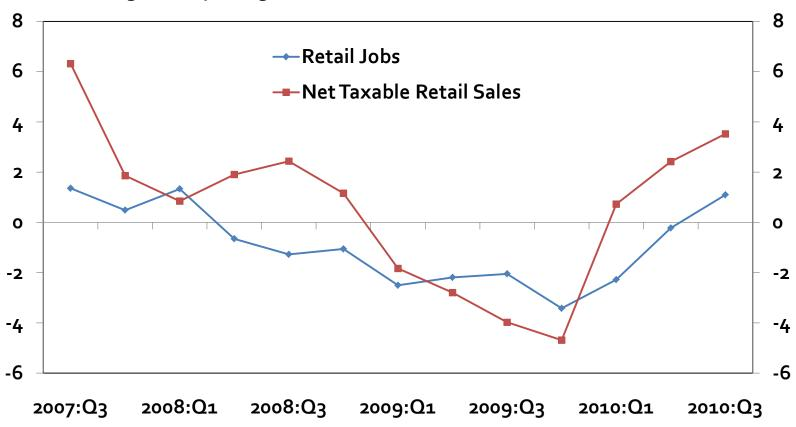


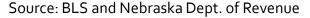


Retail spending and jobs are rising, just in time for the holidays.

Nebraska Retail Jobs and Sales Growth

Percent change from year ago

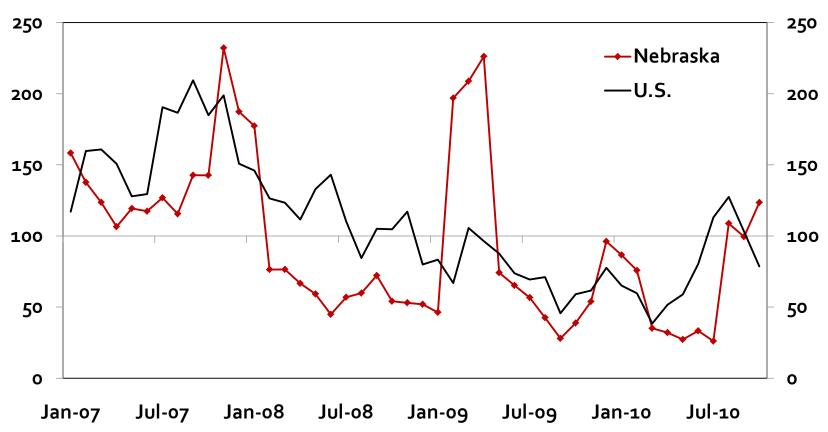




Commercial construction activity rebounded.

Value of Commercial Construction Contracts

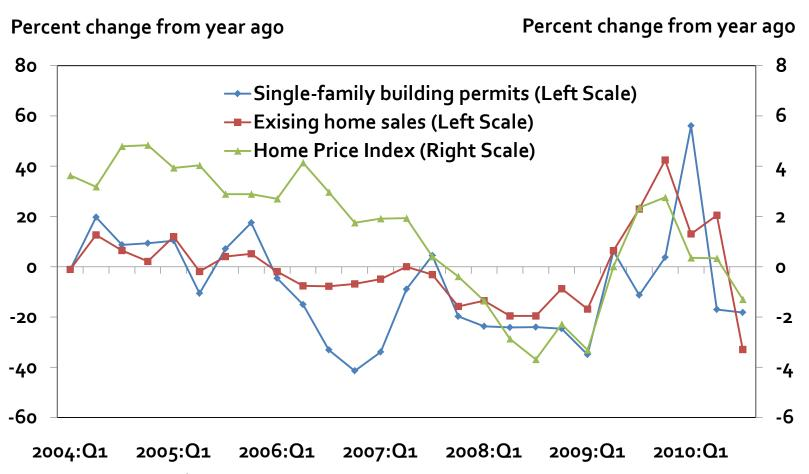
Index (Oct 2005=100)

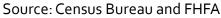


Source: FW Dodge

Residential markets are a big drag on the Nebraska economy.

Nebraska Residential Real Estate Markets

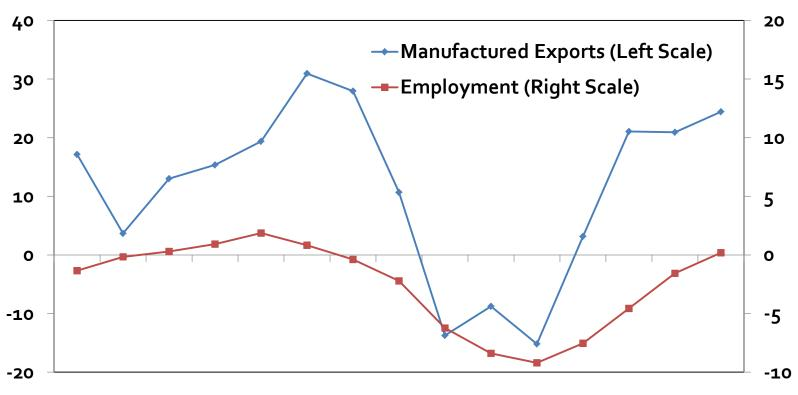




Manufacturing activity is on the rebound.

Manufactured Export and Employment Growth

Percent change from year ago



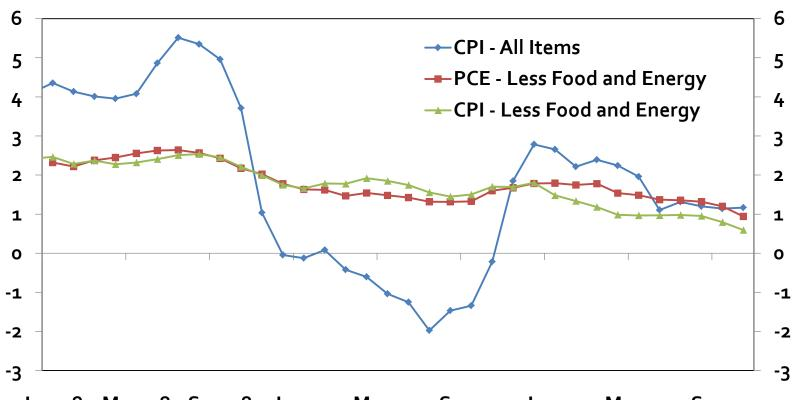
2007:Q1 2007:Q3 2008:Q1 2008:Q3 2009:Q1 2009:Q3 2010:Q1 2010:Q3



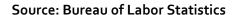
Consumer prices continue to edge down.

Consumer Price Inflation

Percent change from year ago

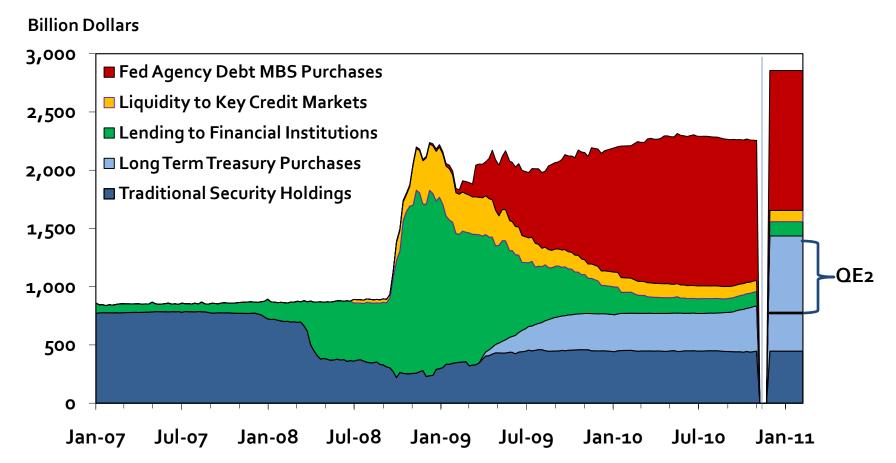


Jan-o8 May-o8 Sep-o8 Jan-o9 May-o9 Sep-o9 Jan-10 May-10 Sep-10



Quantitative easing (QE) is designed to expand the Federal Reserve balance sheet to lower long term rates.

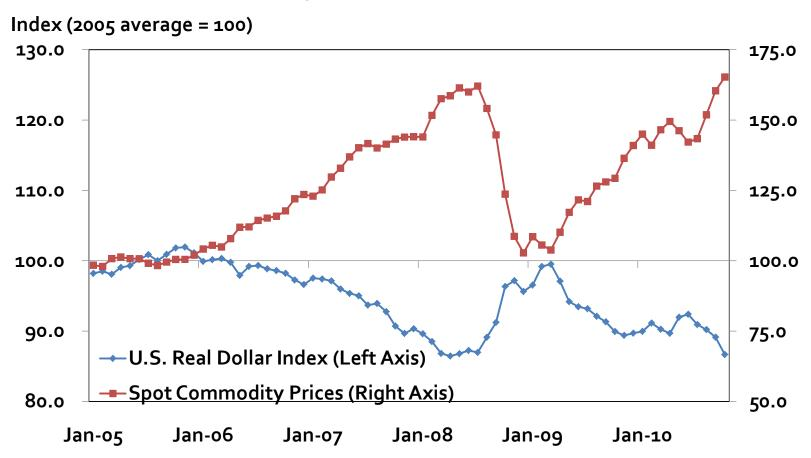
Federal Reserve Balance Sheet: Assets

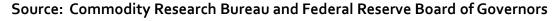


Source: Federal Reserve Bank of Cleveland

A side effect of QE is a weaker dollar, which is associated with higher commodity prices.

U.S. Exchange Rates and Commodity Prices

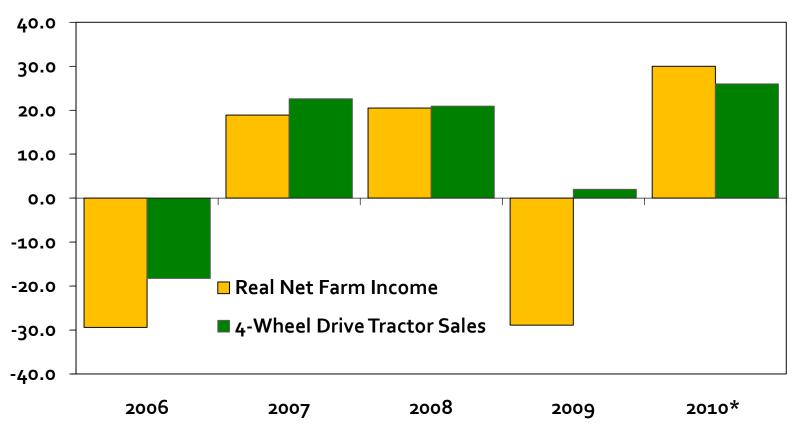




Stronger farm incomes boost agricultural equipment sales.

U.S. Real Net Farm Income and Agricultural Equipment Sales

Percent change from previous year



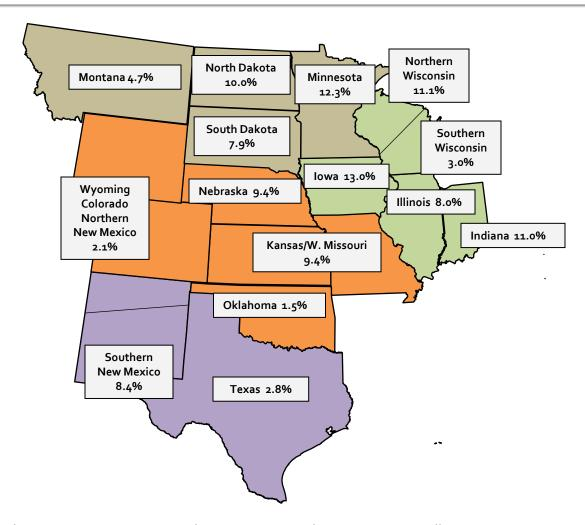
Source: Association of Equipment Manufacturers and USDA

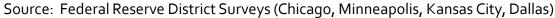


^{*} Tractor Sales data are year-to-date through October and Net Farm Income forecast for 2010 dated November 30, 2010.

Good Quality Farmland (Non-irrigated Cropland) Values

(Percent change Third Quarter 2009 to Third Quarter 2010)







Conclusions

- The modest recovery is underway, led by rural Nebraska.
 - Consumers are spending.
 - Service industries are expanding.
 - Manufactured exports are rising, led by agricultural exports
 - But, national unemployment rates remain high and inflation is low.
- Quantitative easing is having an impact.
 - The yield curve has steepened since June.
 - Side effects are emerging exchange rates have fallen, pushing up commodity prices.
- Success will be determined by the exit strategy.



Federal Reserve Bank of Kansas City Omaha Branch

For additional information on the Nebraska economy

www.kansascityfed.org/omaha

