# The U.S. and 10<sup>th</sup> District Economy

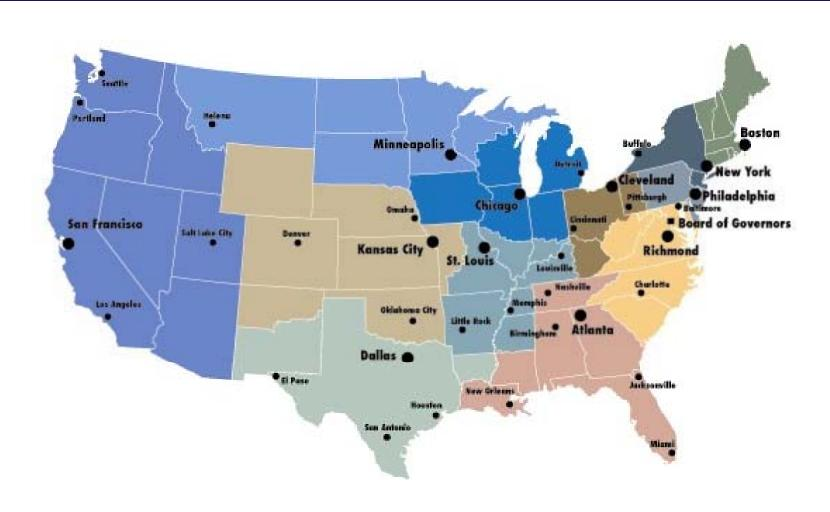


Alison Felix
Economist
Federal Reserve Bank of Kansas City

#### The Federal Reserve System

- Primary Functions
  - Monetary Policy
  - Payments Services
  - Banking Supervision and Regulation
- Structure
  - Board of Governors
    - □ Consists of seven members who are appointed by the President and confirmed by the Senate to serve 14-year terms.
  - Federal Reserve Banks
    - ☐ There are 12 Banks, each serving a unique district.
  - Federal Open Market Committee (FOMC)
    - □ Comprised of the 7 members of the Board of Governors and the 12 Reserve Bank presidents (only 5 presidents are voting member on a rotating basis).
    - Charged with conducting monetary policy to promote economic growth and price stability.

#### The Federal Reserve's Tenth District





#### U.S. Economic Outlook

	2008: Q1	2008: Q2	2008: Q3	2008: Q4*	2009: Q1*	2009*
Real GDP Growth	0.9	2.8	-0.5	-6.2 to -3.8	-4.6 to -1.9	-2.3 to -0.8
Unemployment Rate	4.9	5.4	6.1	6.9	7.1 to 7.7	7.6 to 8.4
Consumer Price Index	4.2	5	6.9	-10.0 to -4.0	-5.1 to 1.6	-1.6 to 1.1
Producer Price Index	9.2	10.6	8.6	-24.7 to -9.1	0.0 to -13.6	n/a

Source: Blue Chip Economic Indicators



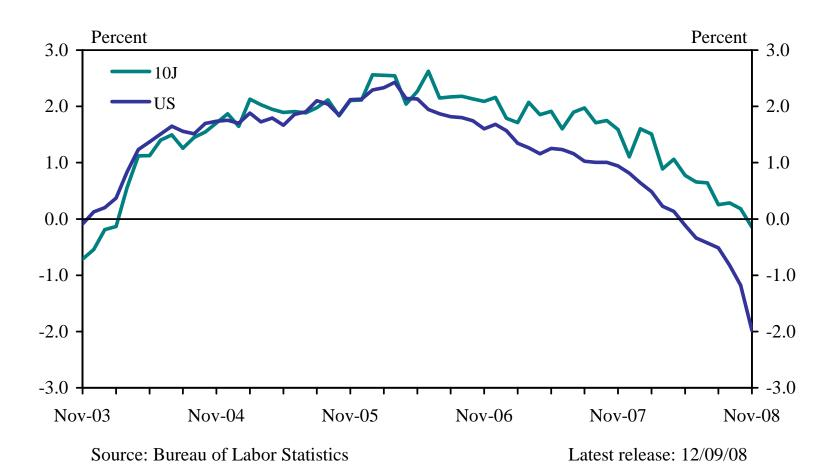
<sup>\*</sup> Forecasted January 10, 2009

### Labor Market



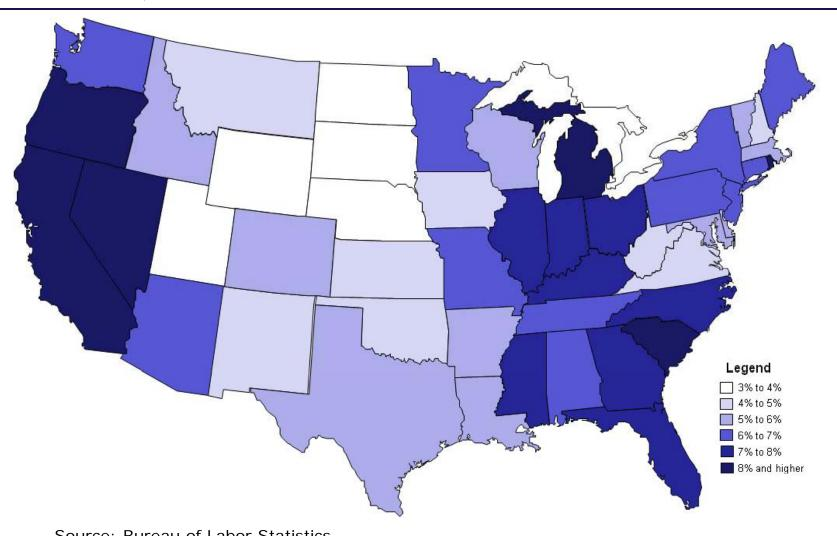
#### Growth in Private Nonfarm Employment

Year-over-year



#### Unemployment Rate, November 2008

Seasonally adjusted

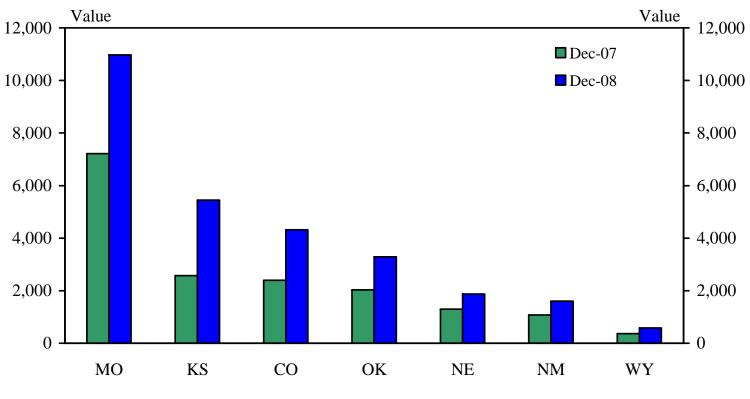


Source: Bureau of Labor Statistics



#### Initial Unemployment Claims

Seasonally adjusted; weekly average

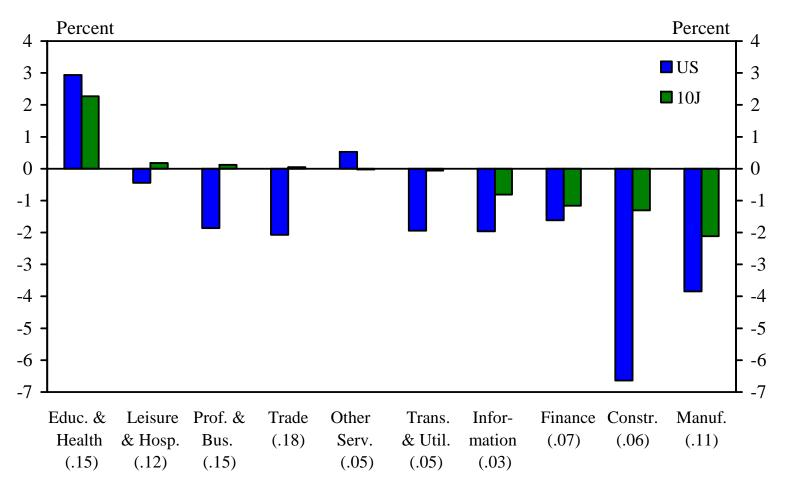


Source: Department of Labor

Latest Release: 01/09/2009

#### Private Job Growth by Industry

November 2008 over November 2007



Source: Bureau of Labor Statistics Latest release: 12/09/08

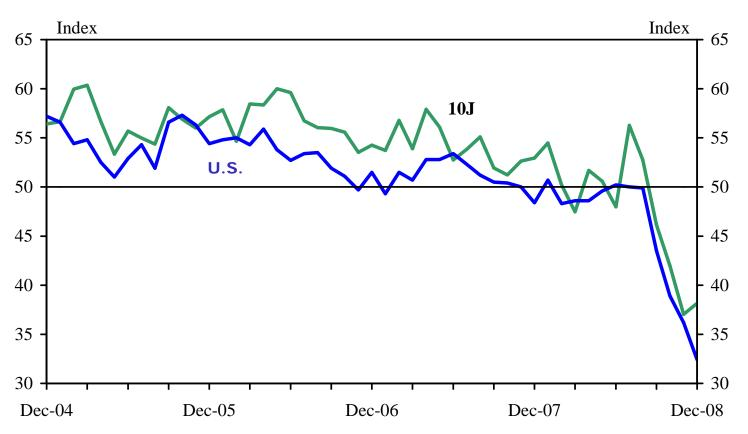


# Economic Activity



#### Manufacturing Activity

Month-over-month PMI indexes (seasonally adjusted)



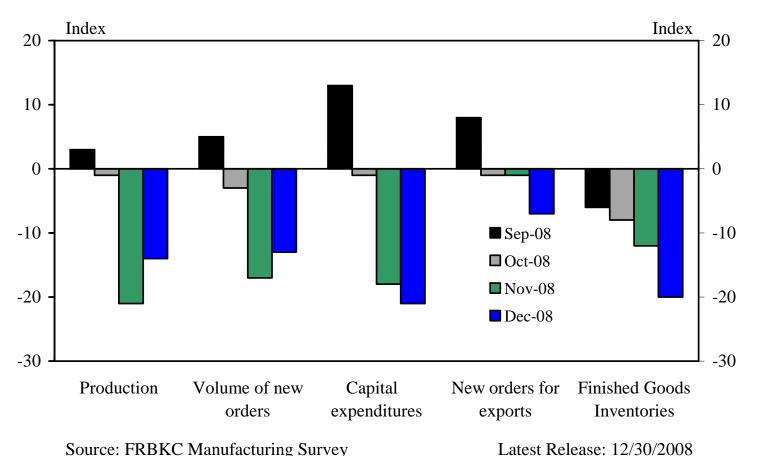
Source: FRBKC Manufacturing Suvery and ISM

Note: 10J index is computed on ISM basis (50 = zero change)



#### Manufacturing Activity in the 10<sup>th</sup> District

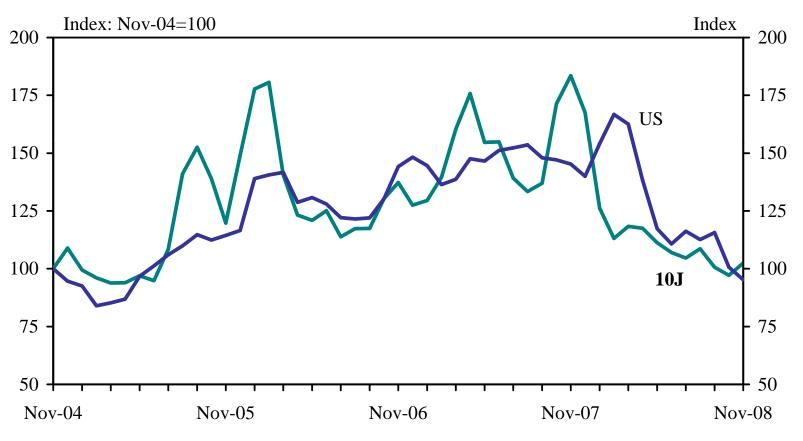
Six-month-ahead expectation indexes (seasonally adjusted)



Source: FRBKC Manufacturing Survey

#### Value of Commercial Construction Contracts

#### Seasonally adjusted



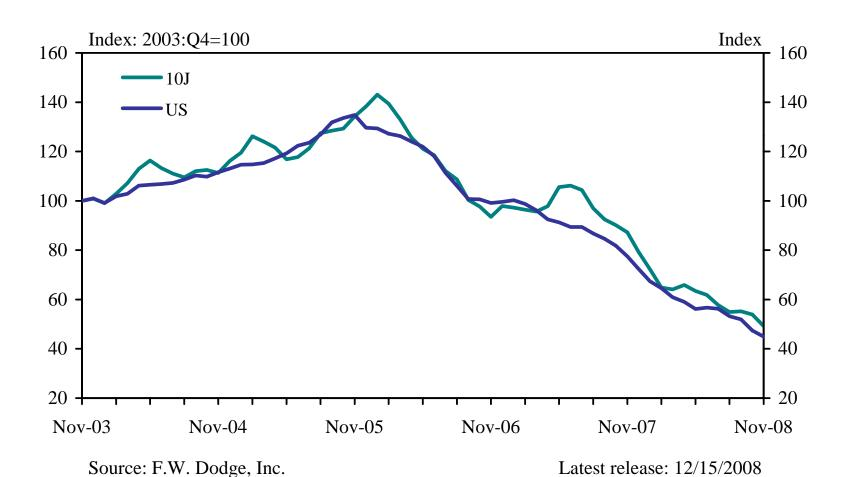
Source: F.W. Dodge, Inc.

Latest release: 12/15/2008



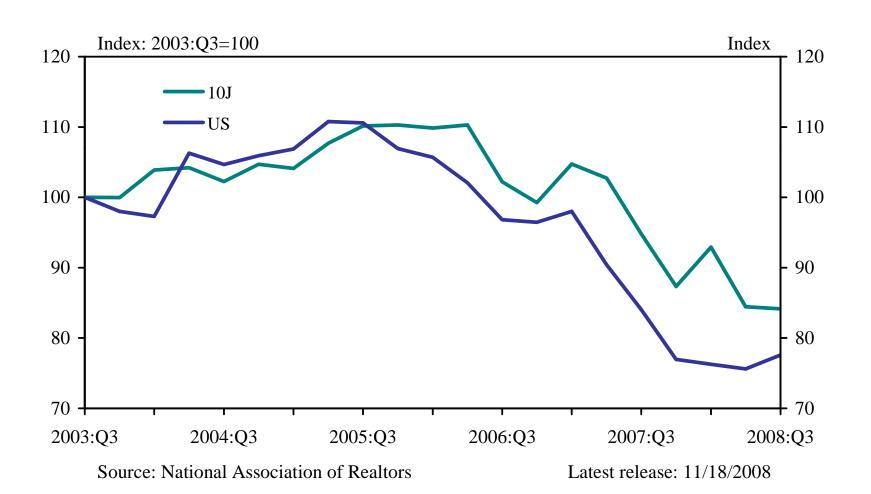
#### Value of Residential Construction Contracts

#### Seasonally adjusted



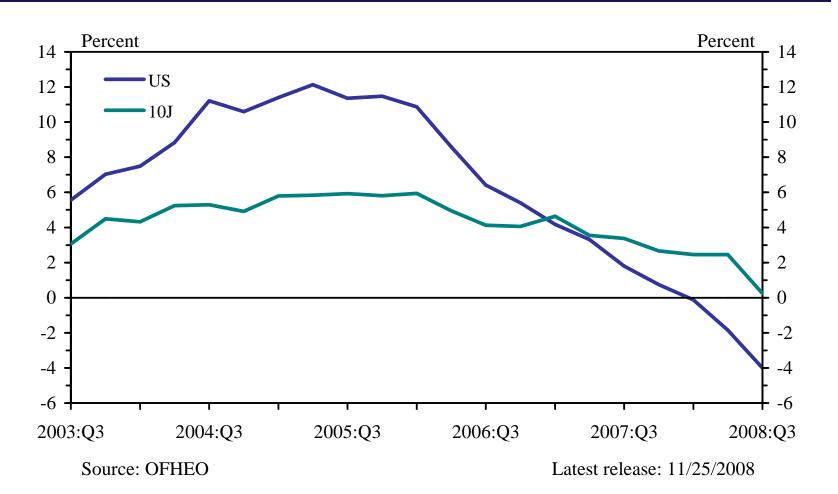
#### Sales of Existing Homes

Seasonally adjusted



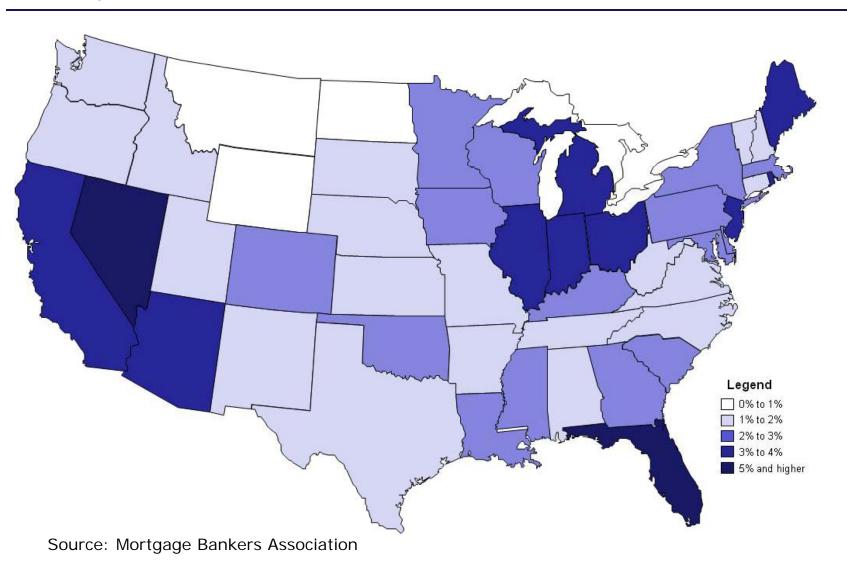
#### Home Price Appreciation

Year-over-year



#### Foreclosure Inventory

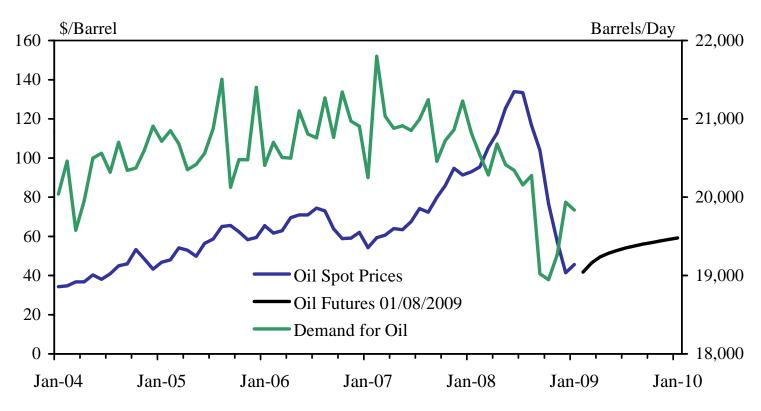
Third Quarter 2008



## Prices



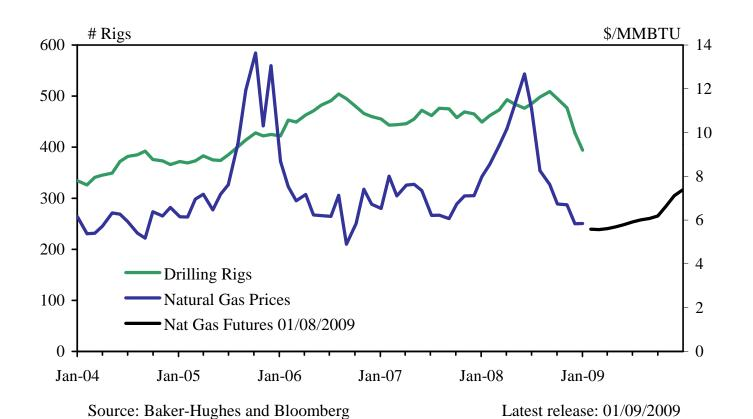
#### Oil Prices and U.S. Demand for Oil



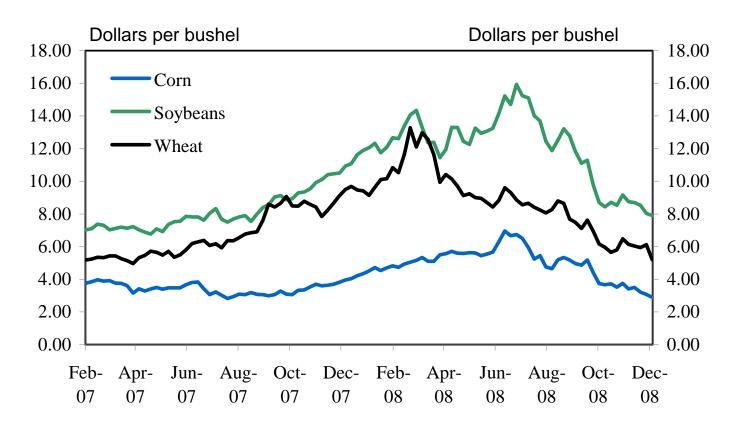
Source: EIA and Bloomberg



# Natural Gas Prices and 10<sup>th</sup> District Active Drilling Rigs



#### U.S. Crop Prices

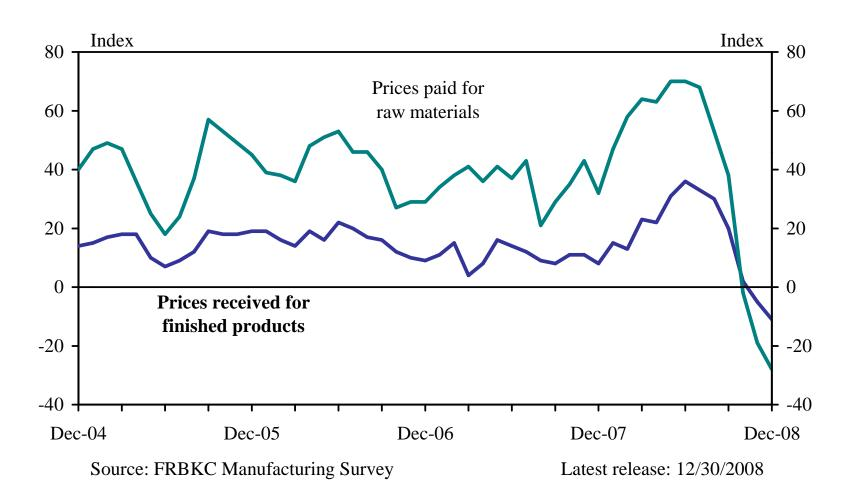


Source: Commodity Research Bureau



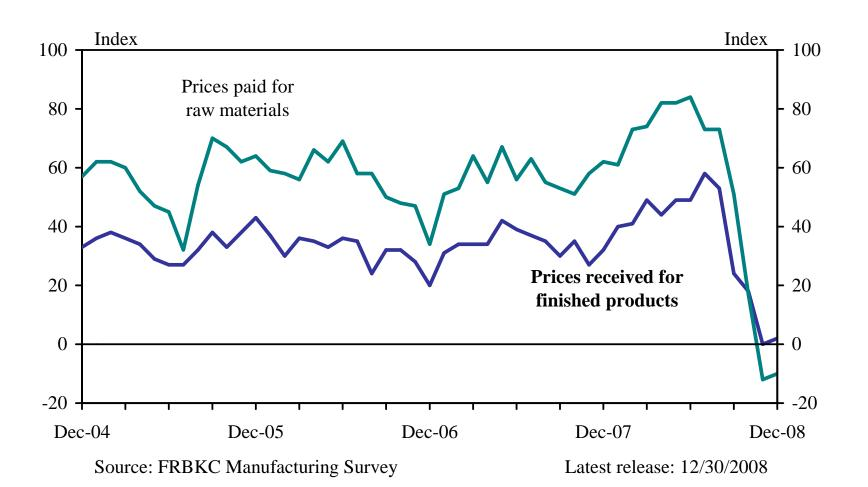
#### Manufacturing Price Pressures

Month-over-month price diffusion index for the Tenth District



#### Manufacturing Price Pressures

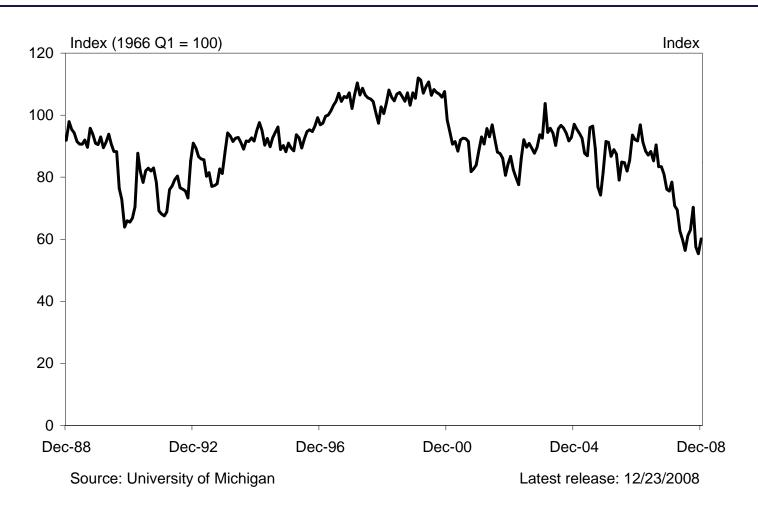
Six-month-ahead price diffusion index for the Tenth District



# Consumer Confidence and Consumer Spending

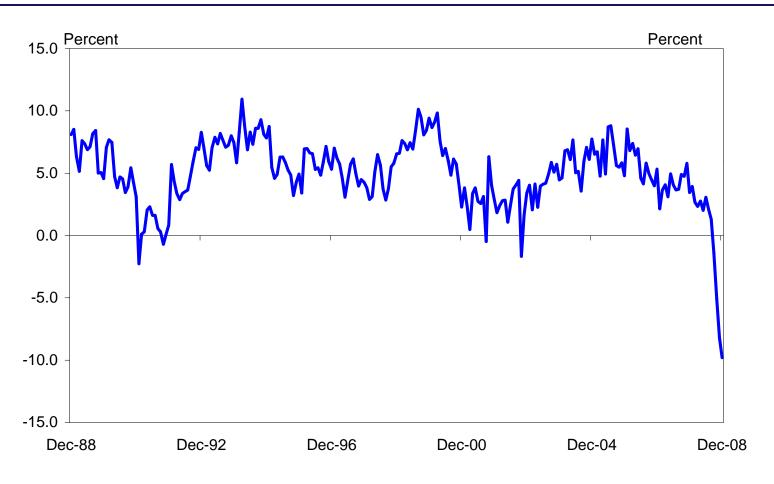
#### Consumer Confidence

#### Seasonally adjusted



#### National Retail Sales

Year-over-year, seasonally adjusted



Source: US Census Bureau Latest release: 01/14/2009



#### Conclusions

- The 10<sup>th</sup> District economy continues to outperform the nation but economic activity is slowing sharply.
- District private employment growth was negative in 2008 and leading employment indicators suggest that labor conditions will worsen in the months ahead.
- Activity in the manufacturing and construction industries has weakened.
- Price pressured eased substantially in the fourth quarter of 2008.
- Consumer confidence is one key component to an economic rebound.

### Questions?

