

## NCUSIF and TCCUSF Quarterly Statistics June 30, 2012

Mary Ann Woodson Chief Financial Officer National Credit Union Administration

### **AGENDA**

- I. NCUSIF
- II. TCCUSF

7/30/2012

(Preliminary & Unaudited)

2

### NCUSIF Revenue and Expense June 30, 2012

### (In Millions)

	Qu	Quarter Ending June - 2012			YTD		YTD	
		Actual		Budgeted		Actual	I	Budgeted
Gross Income:								
Investment Income	\$	52.5	\$	53.2	\$	106.2	\$	106.4
Other Income		1.0		1.2		1.9		2.5
Less Expenses:								
Operating Expense		34.6		36.1		66.4		72.2
Insurance Loss Expense		32.3		-		36.2		-
Net Income (Loss)	\$	(13.4)	\$	18.3	\$	5.5	\$	36.7

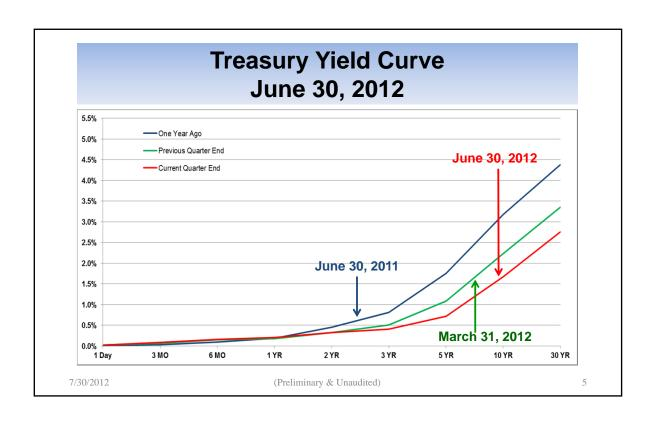
7/30/2012 (Preliminary & Unaudited)

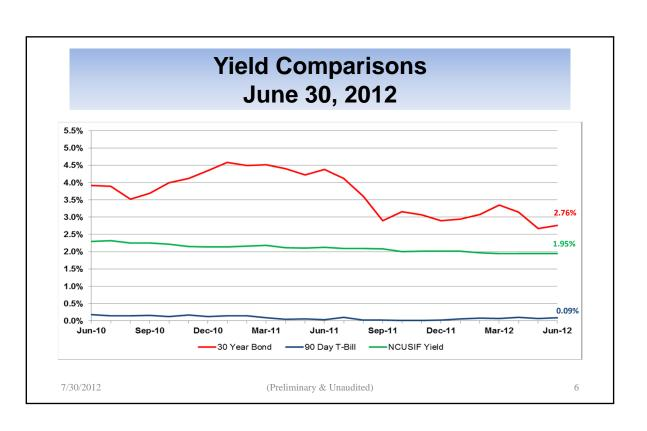
# NCUSIF Insurance Loss Expense And Changes to the Reserves June 30, 2012

#### (In Millions)

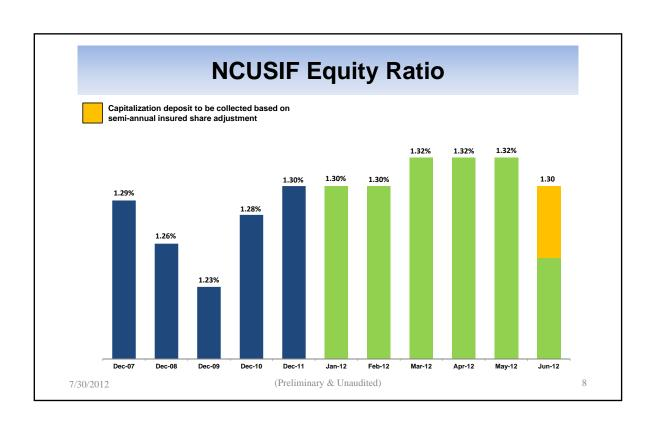
	Quarter Ending Jun.30	YTD		
Beginning Reserve Balance	\$ 609.3	\$ 606.6		
Insurance Loss Expense	32.3	36.2		
Less Charges for Assisted Mergers	(0.1)	(1.3)		
Less Transfer to AMAC	-	•		
Less Transfer to Allowance	-	-		
Ending Reserve Balance	\$ 641.5	\$ 641.5		

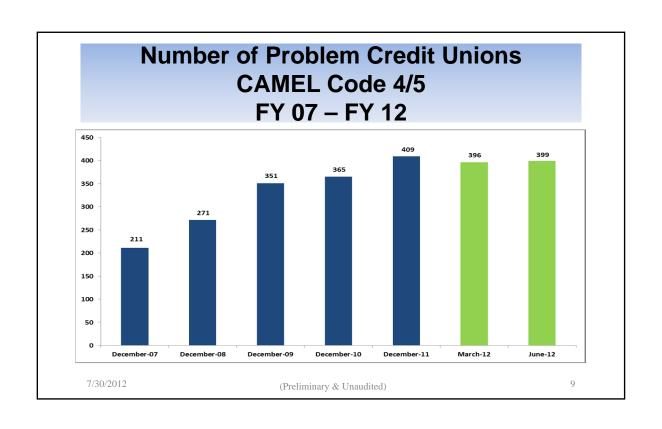
7/30/2012 (Preliminary & Unaudited)

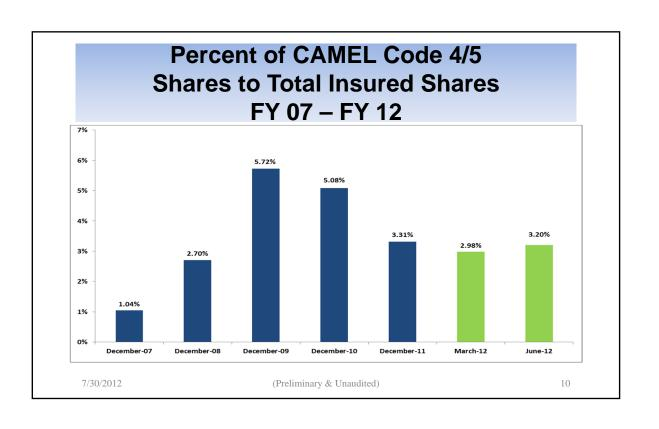


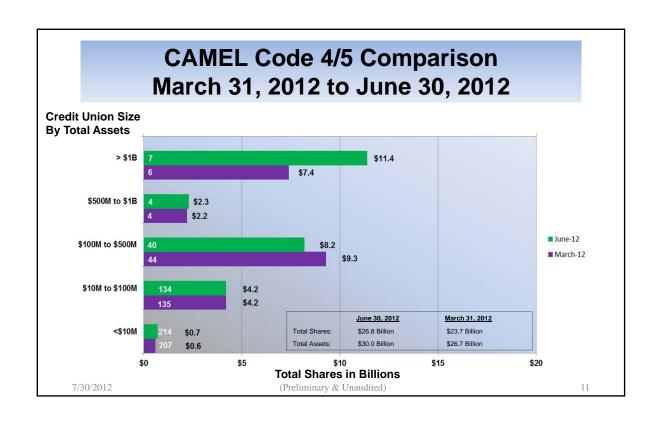


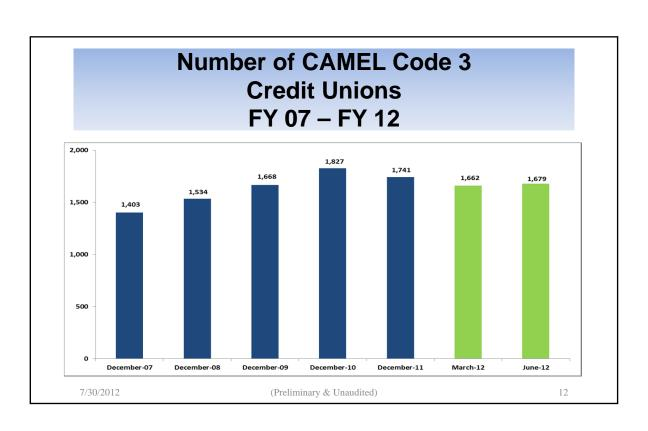


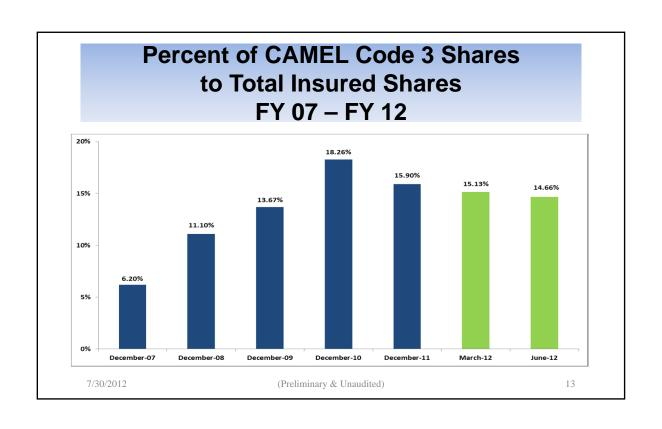


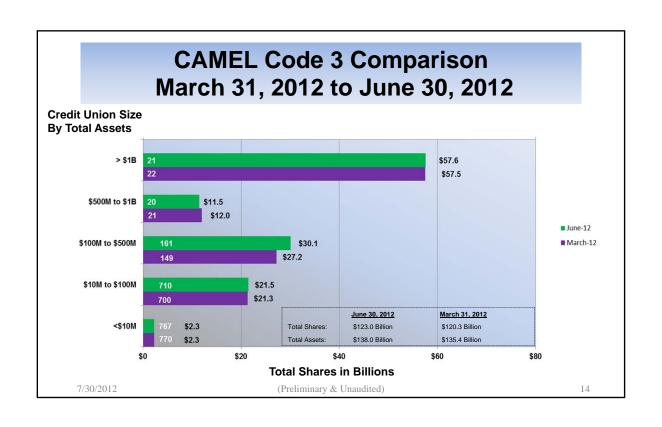


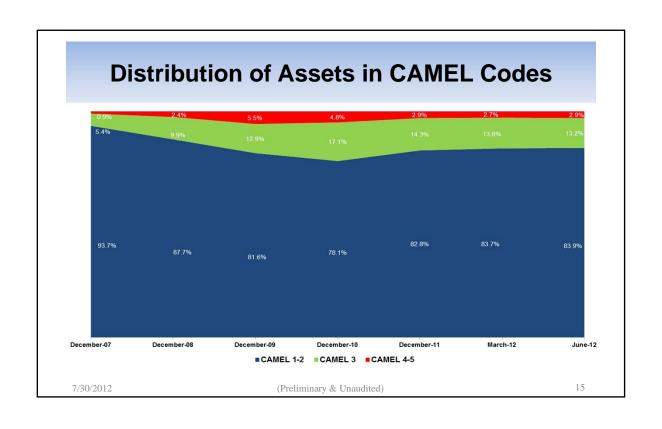


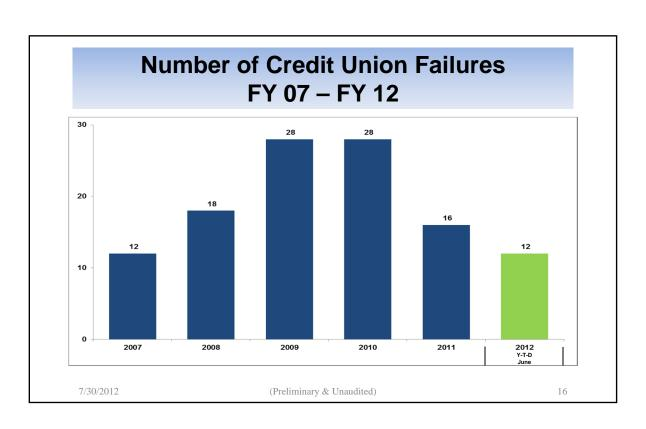












AS OF June 30, 2012	PRELIMINARY & UNAUDITED BALANCE SHEETS As of June 30, 2012 (Dollars		in Thousands)			
		(Solidio III Tilododildo)				
ASSETS	Jun	e 2012	March 2012			
INTRAGOVERNMENTAL						
Fund Balance with Treasury	\$	999	\$	1.174		
Investments, Net U.S. Treasury Securities		323,310	-	605,920		
Accounts Receivable - Due from NCUSIF		65		558		
Total Intragovernmental Assets		324,374		607,652		
PUBLIC						
Accounts Receivable - Guarantee Fee on						
Temporary Corporate Credit Union Liquidity Guarantee Program		432		446		
Accounts Receivable - Guarantee Fee on						
NCUA Guaranteed Notes		4,329 638,108		4,543		
Other - Receivable from Asset Management Estates, Net			-	644,545 649,534		
Total Public Assets TOTAL ASSETS	\$	642,869 967,243	\$	1,257,186		
TOTAL ASSETS	Φ	967,243	Φ	1,237,186		
LIABILITIES						
INTRAGOVERNMENTAL						
Accounts Payable - Due to the NCUSIF	\$	69	\$	252		
Accounts Payable - Due to the NCUA Operating Fund		119		<del>-</del>		
Debt - Borrowings from the U.S. Treasury		3,200,000		3,500,000		
Other - Interest Payable to the U.S. Treasury		84		3,913		
Total Intragovernmental Liabilities	-	3,200,272		3,504,165		
PUBLIC		4.000		222		
Accounts Payable Accounts Payable - Asset Management Estates		1,209		3.831		
Other Liabilities				712		
Other Liabilities Other - Insurance and Guarantee Program Liabilities (Reserves)		2,893,065		2,893,065		
Total Public Liabilities		2,894,274		2,897,830		
TOTAL LIABILITIES		6,094,546		6,401,995		
NET POSITION						
Cumulative Result of Operations		(5,127,303)		(5,144,809)		
Total Net Position		(5,127,303)		(5,144,809)		
TOTAL LIABILITIES AND NET POSITION	\$	967,243	\$	1,257,186		

	For the Period Ended June 30, 2012 (Dol			lars in Thousands)		
		Quarter Ended June 30, 2012		CY to Date 2012		
GROSS COSTS						
Insurance Loss Expense		\$	-	\$	(88,511)	
Interest Expense on Borrowings			1,349		2,810	
Administrative Expenses			2,887		3,418	
Total Gross Costs			4,236		(82,283)	
LESS EARNED REVENUES						
Guarantee Fee Revenue - NCUA Guara	anteed Notes		(20,377)		(41,798)	
Guarantee Fee Revenue - Temporary C	Corporate Credit Union					
Liquidity Guarantee Program			(1,309)		(2,618)	
Interest Revenue - Investments			(56)		(103)	
Total Earned Revenues			(21,742)		(44,519)	
TOTAL COST/(INCOME) FROM OPERAT	TIONS	\$	(17,506)	\$	(126,802)	
7/30/2012	(Preliminary & Unaudited)				18	



## This presentation is available to the public at:

http://www.ncua.gov/DataApps/Pages/SI-Reports.aspx

### Audited 2011 TCCUSF Financial Statements: http://go.usa.gov/vJu

7/30/2012 (Preliminary & Unaudited)

19