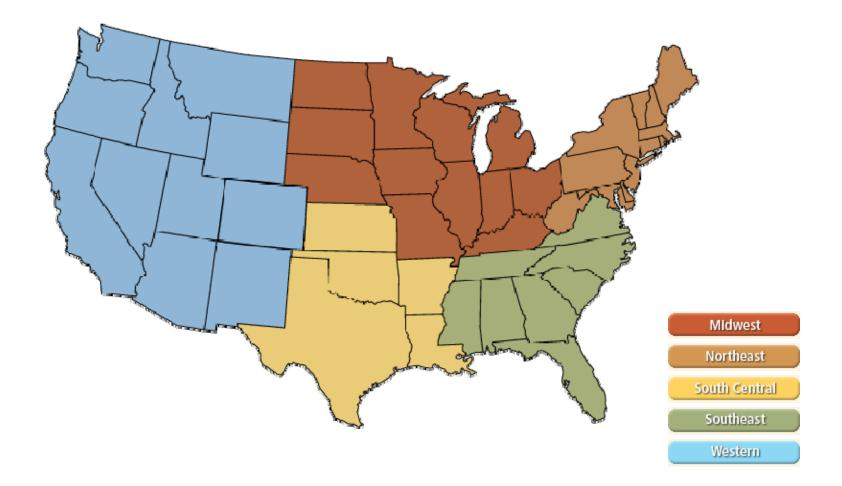
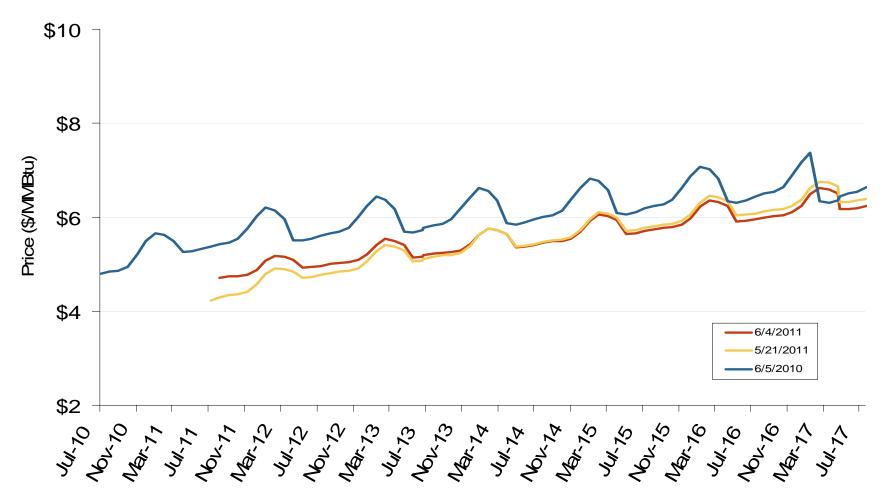
Federal Energy Regulatory Commission • Market Oversight • <u>www.ferc.gov/oversight</u>

Natural Gas Futures Trading Markets



Federal Energy Regulatory Commission • Market Oversight @ FERC.gov

NYMEX Natural Gas Forward Price Curve



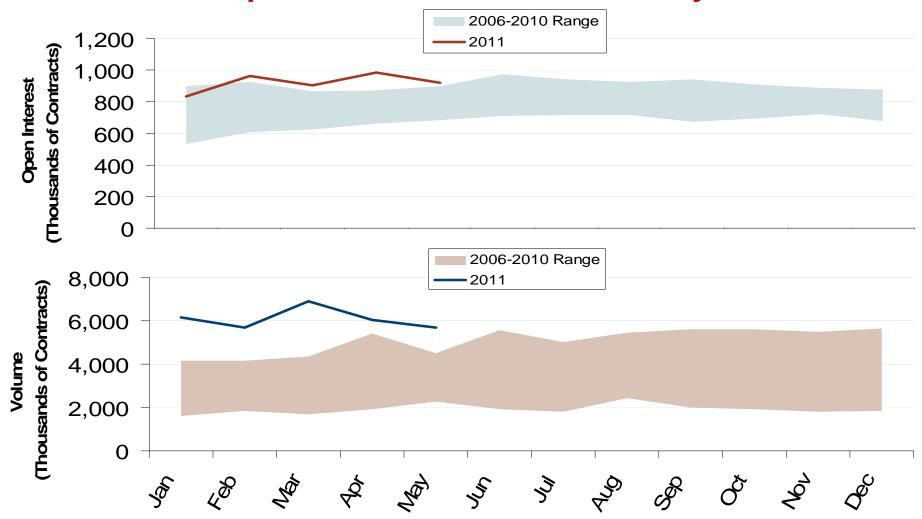
The NYMEX futures contract trades in 10,000 million Btu units. The blue series shows the forward price curve for these contracts 1-year ago. The red and yellow curves show prices for contracts traded on the current and previous months.

2009

Natural Gas Trading: Futures Open Interest and Volume

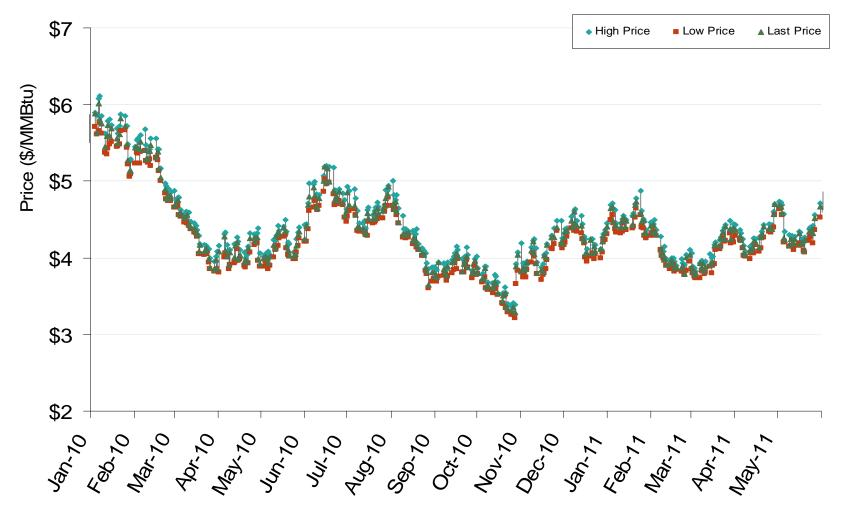
Federal Energy Regulatory Commission • Market Oversight • <u>www.ferc.gov/oversight</u>

NYMEX Natural Gas Futures Month-End Open Interest and Total Monthly Volume



Federal Energy Regulatory Commission • Market Oversight • www.ferc.gov/oversight

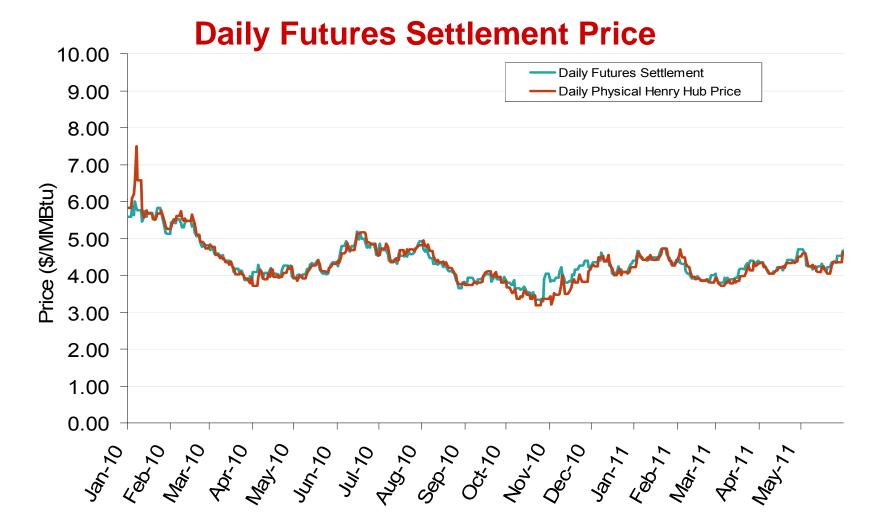
NYMEX Natural Gas Futures Prompt Month Daily Settlement Price and Price Range



Source: Derived from NYMEX data.

Federal Energy Regulatory Commission • Market Oversight • www.ferc.gov/oversight

Daily Physical Index Price and



Source: Derived from Bloomberg data.

Federal Energy Regulatory Commission • Market Oversight @ FERC.gov

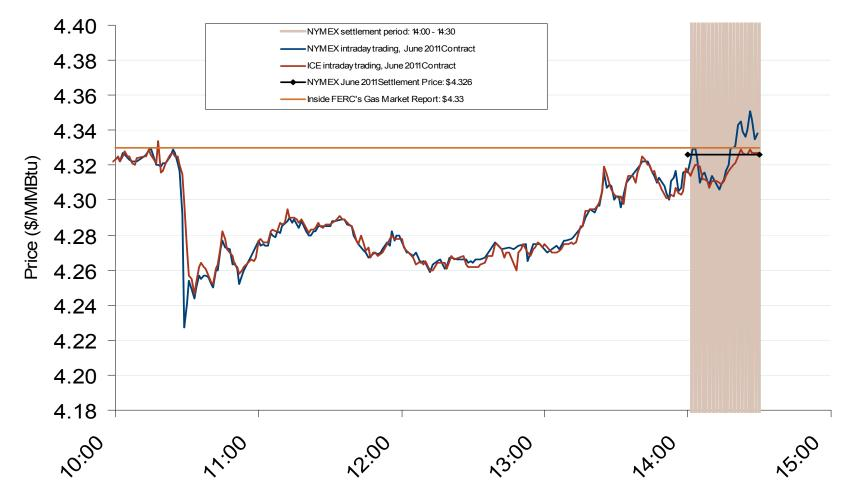
Deviation Between Monthly Physical Index and Monthly Futures Expiration Price at Henry Hub



Gas Futures Trading: NYMEX Contract and ICE Look-alike Settlement

Federal Energy Regulatory Commission • Market Oversight • www.ferc.gov/oversight

May 2011 NYMEX and ICE Contract Final Settlement Day



Source: Derived from Nymex and ICE data.

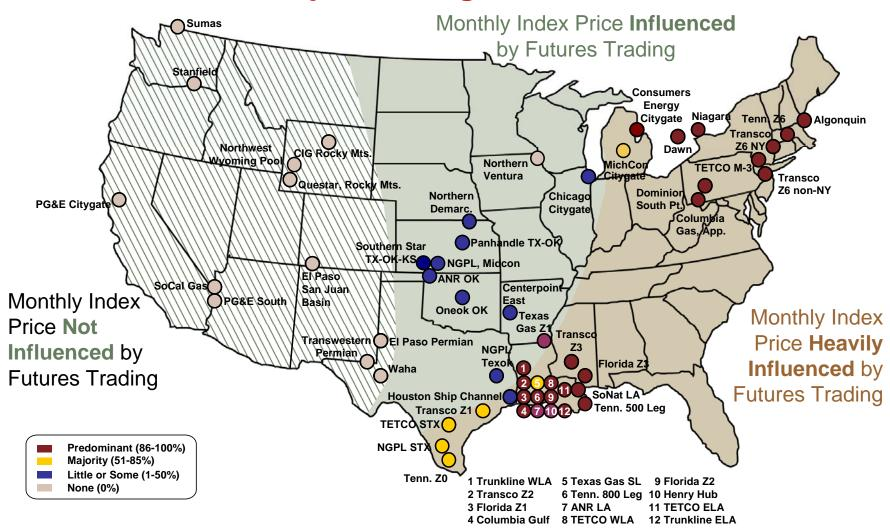
May 26, 2011 Trade Time

Note: The final settlement day for the Nymex contract is three business days before the start of the contract term (which is the 1st day of the month).

Updated June 6, 2011

Federal Energy Regulatory Commission • Market Oversight @ FERC.gov

Use of Physical Basis in Natural Gas Price Indices at Major Trading Points, 2009



Source: Derived from Platts data for January through June 2009 indices.