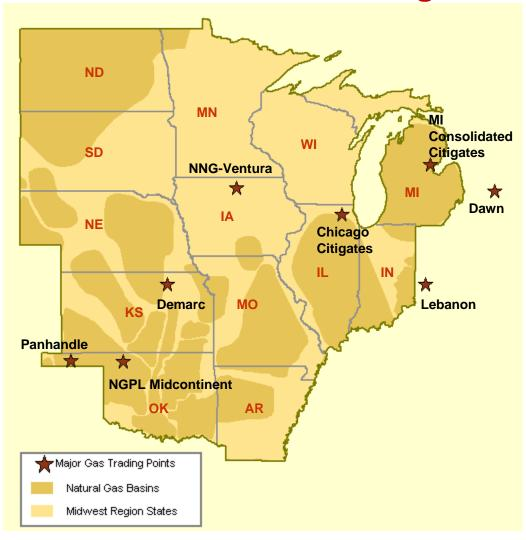
Midwest Natural Gas Region

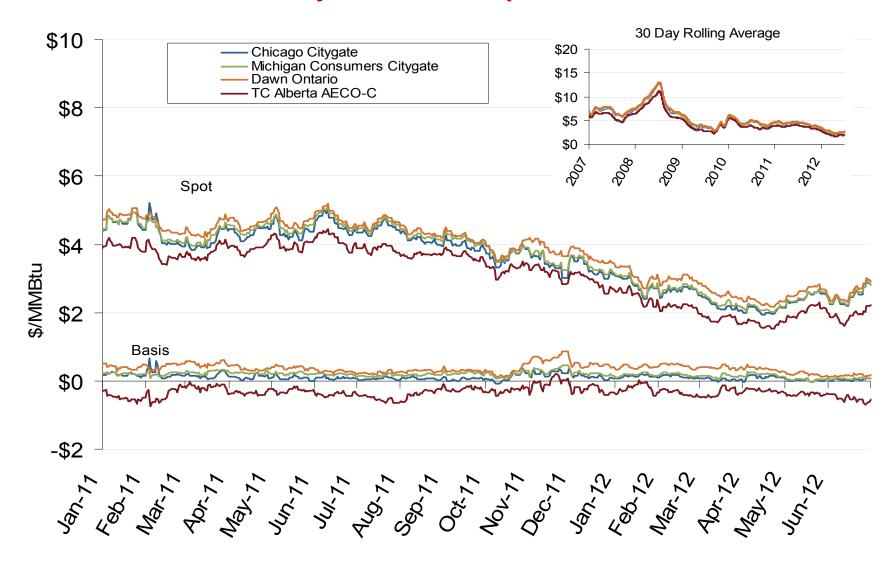


Federal Energy Regulatory Commission • Market Oversight • www.ferc.gov/oversight

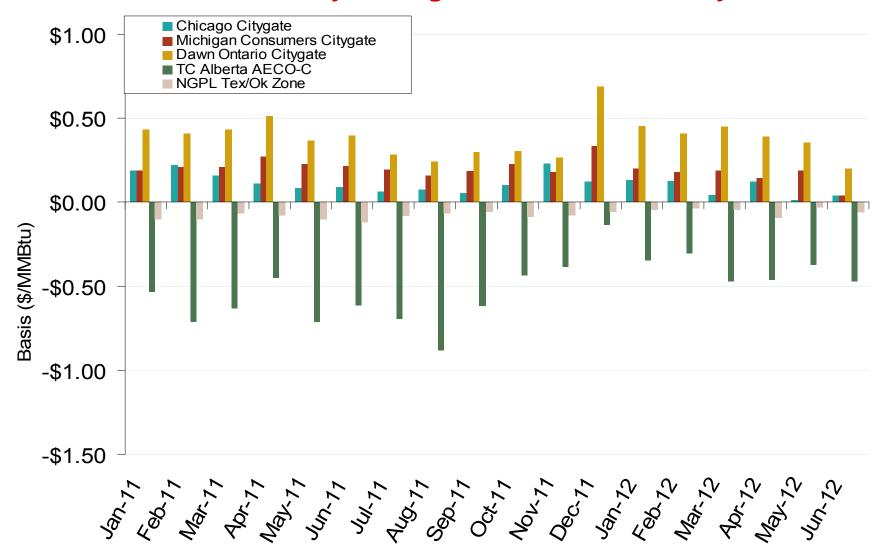
Midwest Annual Average Spot Hub Prices

Annual Average Day Ahead Prices (\$/MMBtu)						
	2007	2008	2009	2010	2011	5-Year Avg
Chicago Citygate	\$6.83	\$8.79	\$3.92	\$4.46	\$4.11	\$5.62
Dawn	\$7.12	\$9.12	\$4.24	\$4.74	\$4.37	\$5.92
MichCon Citygate	\$7.02	\$9.02	\$4.09	\$4.54	\$4.20	\$5.78
AECO	\$5.99	\$7.76	\$3.48	\$3.88	\$3.67	\$4.96
Northern Ventura	\$6.62	\$8.28	\$3.86	\$4.38	\$4.03	\$5.43

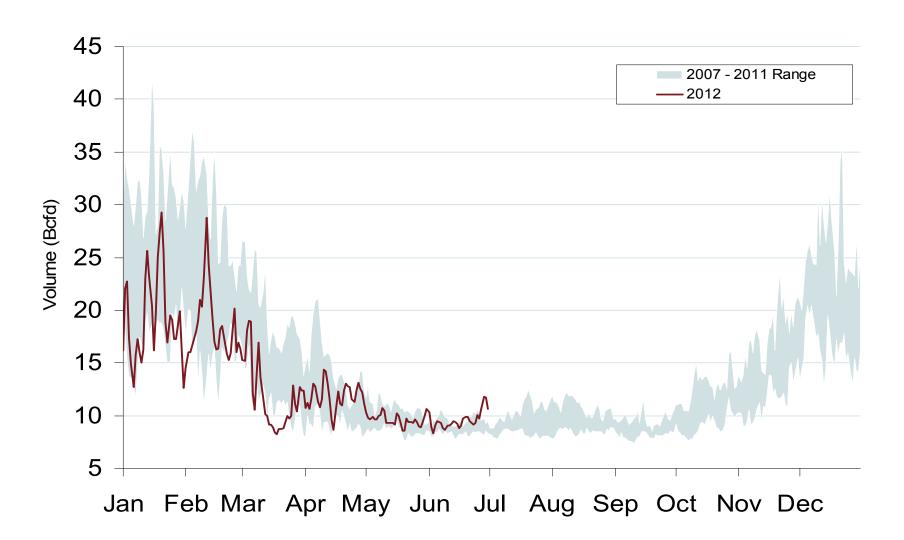
Midwestern Day-Ahead Hub Spot Prices and Basis



Midwestern Monthly Average Basis Value to Henry Hub



Daily Midwest Natural Gas Demand All Sectors



Midwest Natural Gas Consumption for Power Generation

