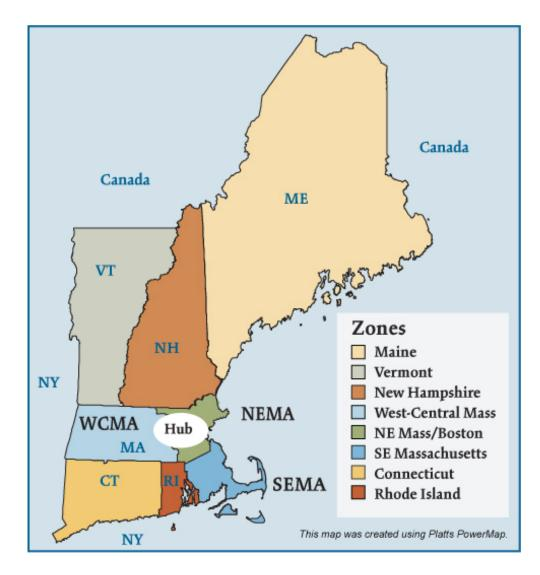
# **New England (ISO-NE) Electric Regions**



### New England Electric Market: Overview and Focal Points

### Federal Energy Regulatory Commission • Market Oversight • <u>www.ferc.gov/oversight</u>

### Overview

### Geography

States covered: Connecticut, Maine, Massachusetts, New Hampshire, Rhode Island and Vermont

Reliability region: ISO New England (ISO-NE) sub-region of the Northeast Power Coordinating Council (NPCC)

Balancing authority: ISO New England (ISO-NE)

Load zones: Connecticut, Maine, New Hampshire, Rhode Island, Vermont, Northeastern Massachusetts/Boston (NEMA), Southeastern Massachusetts (SEMA) and Western/Central Massachusetts (WCMA).

Hub: Mass Hub

### **RTO/ISO**

ISO New England (ISO-NE) (established 1997) operates the region's power grid and wholesale electric markets:

• Energy market: two-settlement (day ahead and real-time) spot market with locational marginal pricing (an internal hub, eight load zones and more than 500 nodes),

- Capacity market,
- Forward reserves market,
- Regulation market, and
- Financial transmission rights market.

### ISO-NE 2009 State of the Markets Report

Market Monitor: David LaPlante - Internal Market Monitor

### New England Electric Market: Overview and Focal Points

### Federal Energy Regulatory Commission • Market Oversight • www.ferc.gov/oversight

### **Generation/Supply**

Marginal fuel type: natural gas

Generating capacity (summer 2007): 30,879 MW

Very little new generation has been brought on line recently in New England. The ISO states that it, "...has adequate installed capacity to meet regional capacity needs through 2009. The ISO is optimistic that adequate demand and supply resources will be purchased and installed in time to meet the projected capacity needs and the resource adequacy requirements for 2010 and beyond."

Capacity reserve (summer 2007): 4,736 MW

Reserve margin (summer 2007): 18.1%

#### Demand

All time peak demand: 28,130 MW (set August 2, 2006)

In summer of 2006, demand reached record levels on several occasions due to extremely hot weather.

Peak demand growth: 7.1% (2007-2006) (weather-normalized peak increased by 1.9%)

	2004	2005	2006	2007					
Summer Peak Demand (MW)	24,116	26,885	28,130	26,143					
Source: Derived from ISO-NE Data									

Load pockets: Southwest Connecticut, Southeastern Massachusetts (SEMA), and Northeastern Massachusetts/Boston (NEMA).

### New England Electric Market: Overview and Focal Points

Federal Energy Regulatory Commission • Market Oversight • <u>www.ferc.gov/oversight</u>

### Prices

### Annual Average Price (RTO Day-Ahead Mass Hub)

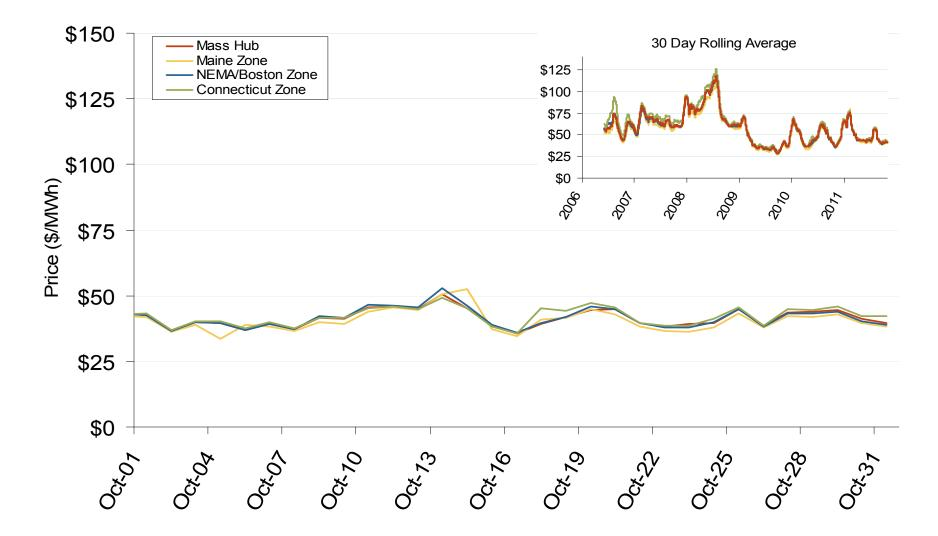
2004: \$53.74/MWh 2005: \$78.63/MWh 2006: \$60.88/MWh 2007: \$67.97/MWh

1018

# **New England Annual Average Bilateral Prices**

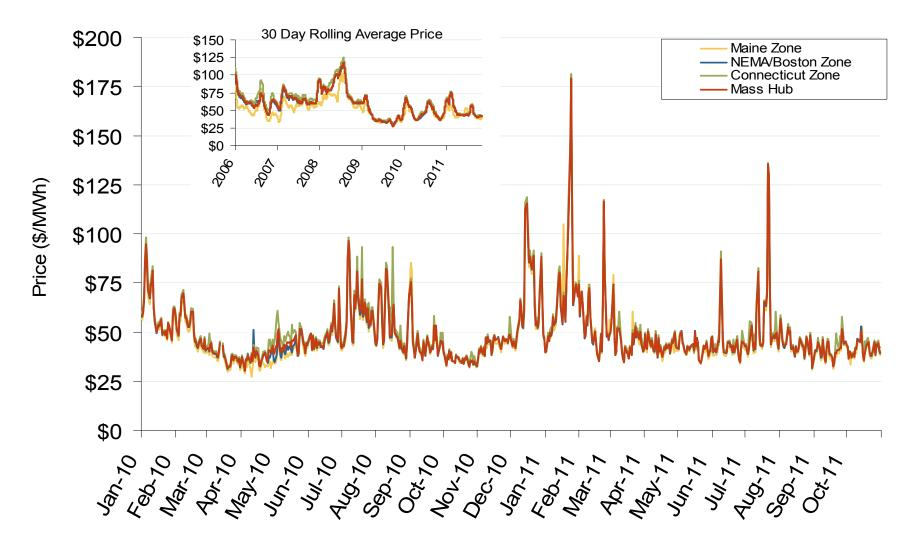
Annual Average Day Ahead On Peak Prices	(\$/MWh)					
	2006	2007	2008	2009	2010	5-Year Avg
Mass Hub	\$69.85	\$77.39	\$91.55	\$46.24	\$56.18	\$68.23
Ny Zone G	\$75.95	\$83.51	\$100.99	\$49.80	\$59.48	\$73.94
NY Zone J	\$85.96	\$94.15	\$112.63	\$55.77	\$65.76	\$82.84
NY Zone A	\$58.70	\$64.02	\$68.34	\$35.54	\$43.89	\$54.09
PJM West	\$61.90	\$71.15	\$83.70	\$44.60	\$53.68	\$63.00

## Daily Average of ISO-NE Day-Ahead Prices - All Hours

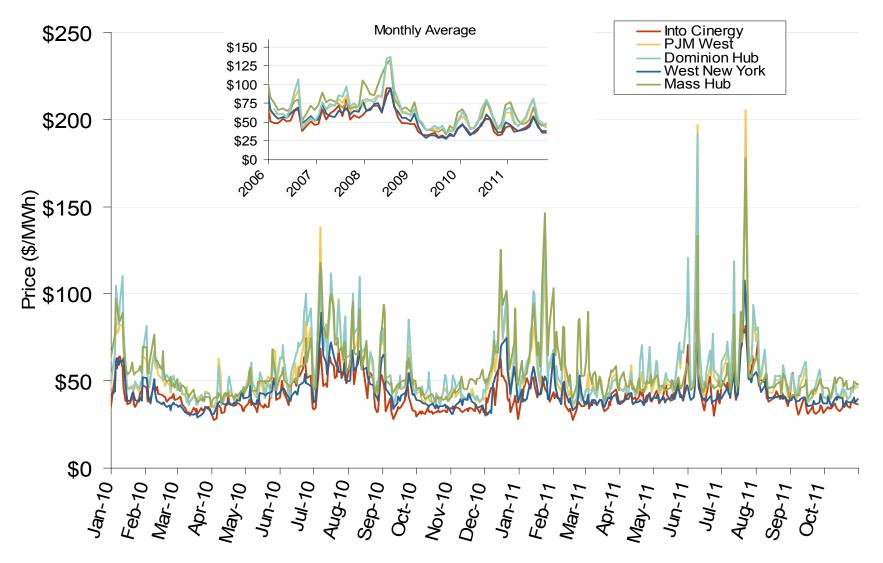


November 2011

## Daily Average of ISO-NE Day-Ahead Prices - All Hours



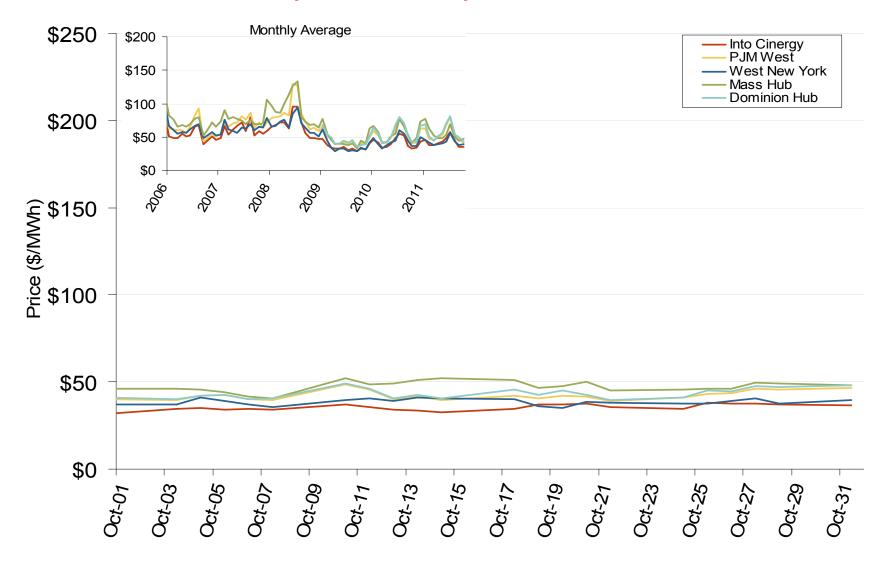
## Eastern Daily Bilateral Day-Ahead On-Peak Prices



### New England Electric Market: Last Month's Eastern Bilateral Prices

Federal Energy Regulatory Commission • Market Oversight • <u>www.ferc.gov/oversight</u>

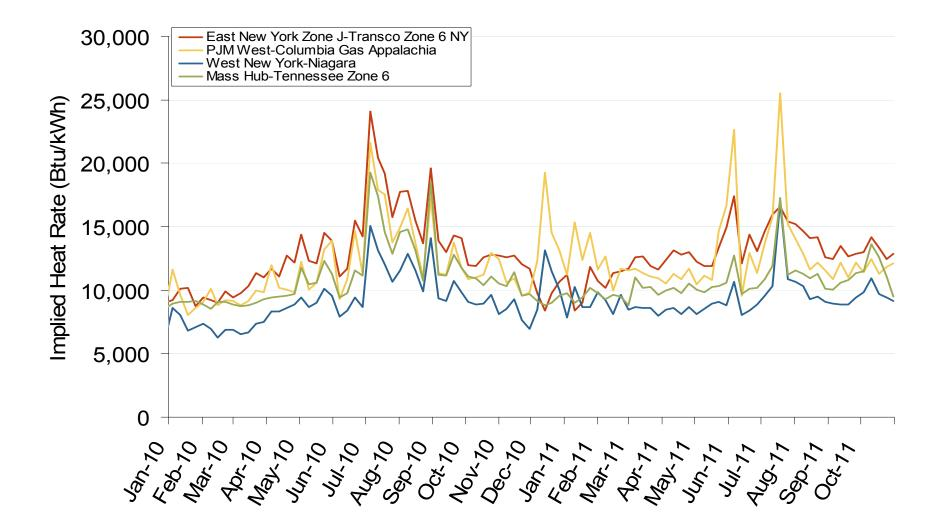
## Eastern Daily Bilateral Day-Ahead On-Peak Prices



### New England Electric Market: Eastern Implied Heat Rates

Federal Energy Regulatory Commission • Market Oversight • www.ferc.gov/oversight

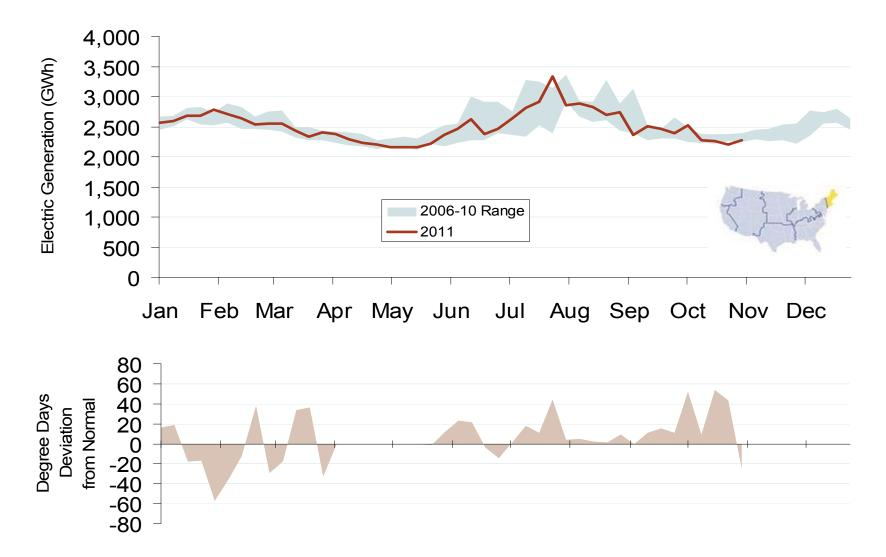
### Implied Heat Rates at Eastern Trading Points - Weekly Avgs.



### **New England Electric Market: Generation Output and Temperatures**

Federal Energy Regulatory Commission • Market Oversight • www.ferc.gov/oversight

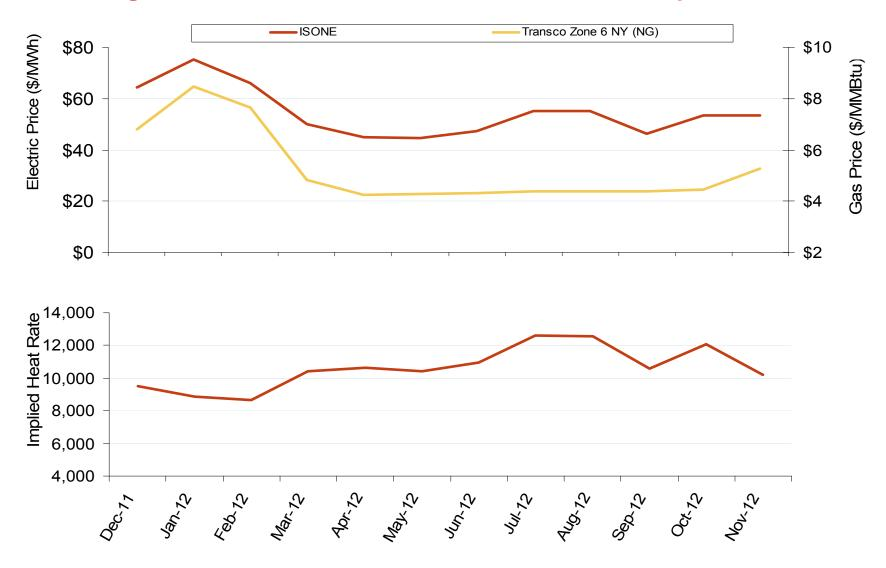
## **Weekly Generation Output and Temperatures New England**



### New England Electric Market: Forward Price Curves

Federal Energy Regulatory Commission • Market Oversight • www.ferc.gov/oversight

### New England Electric Forward Price Curves and Implied Heat Rate



## **New England Forward and Swap Volumes**

