

### A Grassroots Renewable Fuels Revolution



#### **Presenters**

Forrest Jehlik -Argonne National Laboratory

#### **Contributors**

Danny Bocci (Argonne National Laboratory). Bob Bolles (Circle Track Magazine). Rob Fisher (Circle Track Magazine). Dave Kalen (Sensors, Inc.). Horace Mast (Mast Motorsports). Jim McFarland (Engineer, Performance Professor). Zehr Racing.







#### **Project objectives**

- Demonstrate using renewable fuels and modern technology:
  - 1) Significant petroleum displacement
  - 2) Significant well-to-wheel (WTW) greenhouse gas reduction
  - 3) Significant criteria emission reduction
  - 4) Increased performance
  - 5) Greatly reduced operational cost



#### Generate significant educational outreach:

- 1) Supply a market for sustainable renewable fuels
- 2) Reduce apprehension for adopting the use of newer fuels/technologies
- 3) Increase the numbers of racers, spectators, and open new business opportunity's













#### **Engine testing**

- LS3 based 6.2L GM CT-525 engine was tested at Mast Motorsports
- Testing benchmarked technologies and fuels:
  - 1) Fuel injection vs. carburetion
  - 2) E85 vs. 100 octane race fuel
  - 3) Catalyst vs. non catalyst
- Sensors, Inc. SEMTECH DS was used for emissions/fuel consumption analysis (portable emissions measurement system- PEA





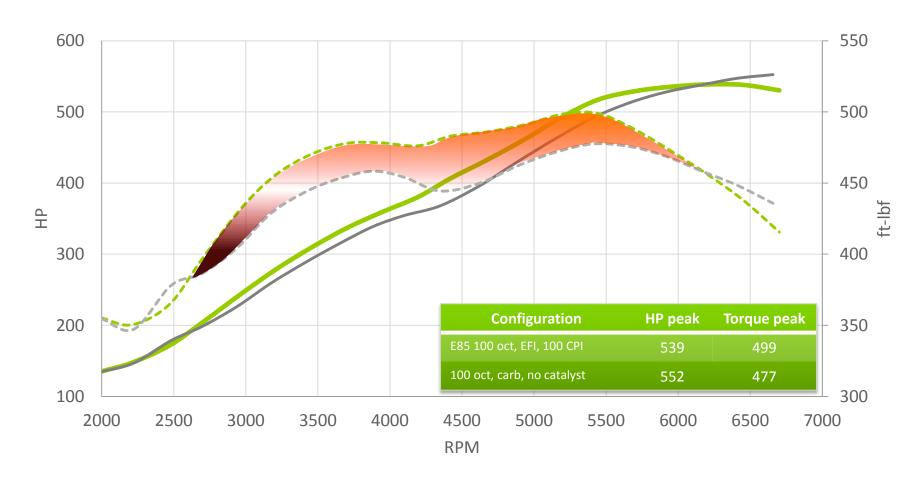








#### E85 EFI w/ catalysts vs. 100 octane carburetor



E85, fuel-injection, 100 CPI

— 100 octane, carburetor, no catalyst

EFI = Electronic Fuel Injected E85 = ethanol fuel (85% ethanol, 15% petroleum) carb = carbureted nocat = no catalyst 100CPI = 100 cell per inch catalyst 300CPI = 300 cell per inch catalyst 100oct = 100 octane race fuel





#### Track testing

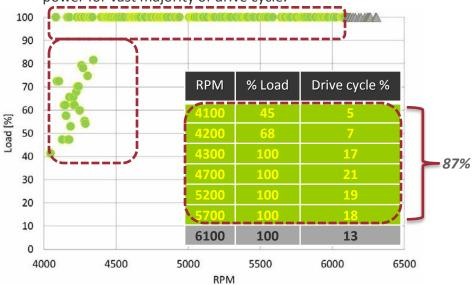
- The same 6.2L GM CT-525 engine was used in a Chevrolet Camaro circle track car and tested at New Smyrna raceway
- Sensors, Inc. SEMTECH DS portable emissions measurements system was used for emissions/fuel consumption analysis
- Testing matrix benchmarked technologies and fuels:
  - 1) E85 vs. 100 octane race fuel
  - 2) Fuel injection vs. carburetion
  - 3) Catalyst vs. non catalyst



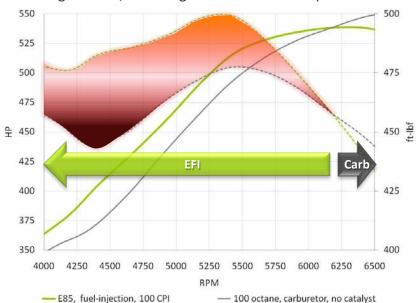


#### Dynamometer/track tests detail increased performance

On track recorded engine speed/load points. Data points color coded between EFI/E85 and carburetor. E85 more power for vast majority of drive cycle.



E85, EFI configuration with catalysts makes more power and torque 87% of the time weighted engine RPM/load range: Results = faster lap times.

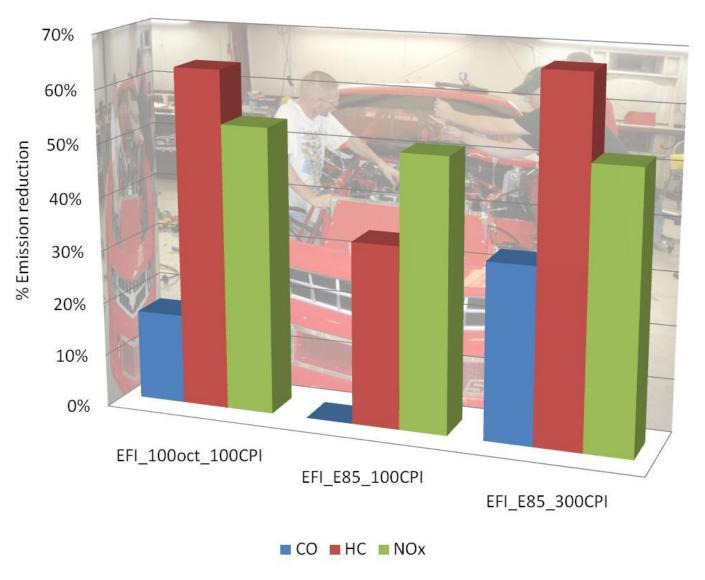








#### Catalyst emission reduction - EFI configuration



EFI = Electronic Fuel Injected E85 = ethanol fuel (85% ethanol, 15% petroleum) carb = carbureted nocat = no catalyst 100CPI = 100 cell per inch catalyst 300CPI = 300 cell per inch catalyst 100oct = 100 octane race fuel





#### Race demonstration

- The Chevrolet Camaro circle track race car using the same 6.2L GM CT-525 engine was raced at the La Crosse-Wisconsin Oktoberfest, 2010
- Data acquisition system measured real time fuel flow, CAN parameters, GPS
- Race car ran exclusively on E85, fuel injection, catalytic convertors (100 CPI)
- Data was analyzed and the petroleum displacement/GHG reduction determined







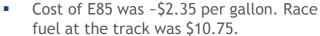


# La Crosse Speedway - ½ mile asphalt track



#### ...and what did it cost us? E85 + tech saved \$31,593





- Consuming just over 16 gallons of E85, our fuel cost for the weekend was \$38.
- Accounting for the per gallon E85 energy deficit, race fuel would have cost \$131.





- The GM production CT-525 engine costs approximately \$8500 (our engine).
- Custom built fuel injected LS3 engines cost approximately ~\$14,000 (605 HP).
- Race engines at the event cost approximately \$40,000.

These cost savings would grow the market size and support for renewable fuels

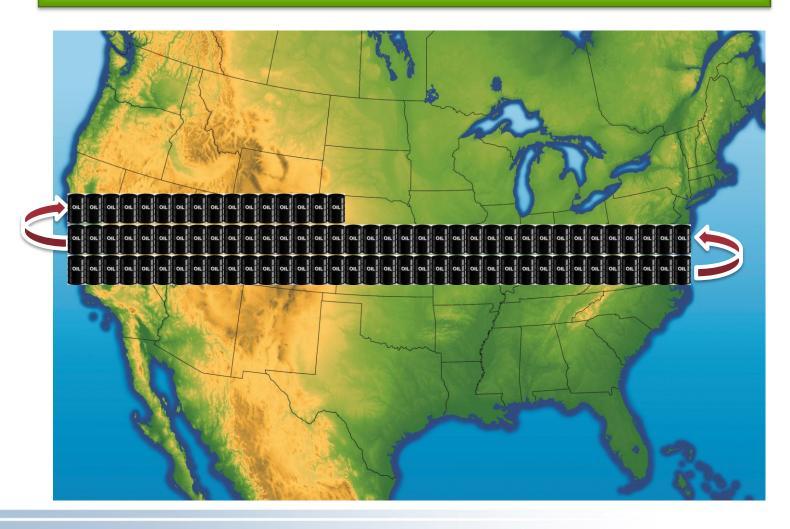




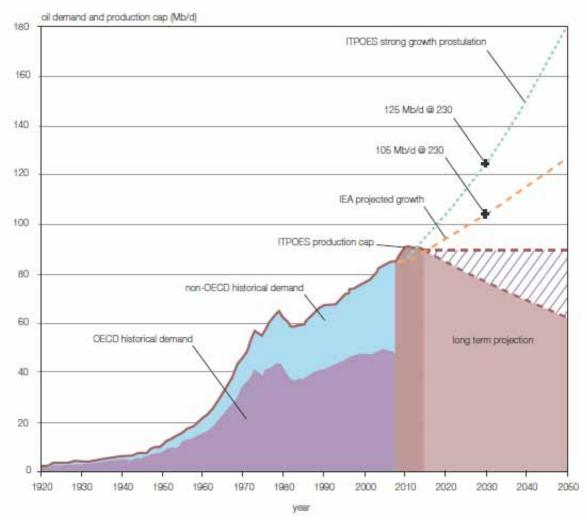


# The U.S. consumes over 20 million barrels of oil per day, ¼ the worlds total. How much is that?

One day of U.S. consumption, 20 million barrels side-by-side, would stretch from California to the east coast, back to the west coast, then back to Nebraska.



# The upcoming global oil gap<sup>[1]</sup>



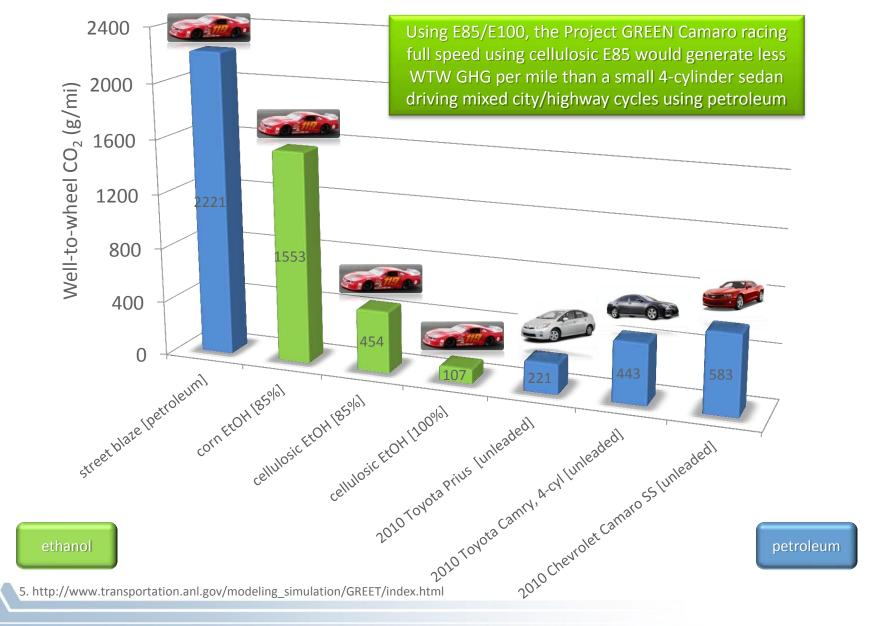
1. <u>The Oil Crunch- A wake-up call for the UK economy</u>, Industry Taskforce on Peak Oil & Energy Security Second report of the UK Industry Taskforce on Peak Oil & Energy Security (ITPOES). February 2010.

Fig 6.6 Oil demand for the historical period 1920-2008, with extrapolations to 2050 for the IEA 'Reference Case' (1% growth rate) and the ITPOES 'strong growth' case. Also shown are two projections for production: a plateau (based on Shell's paper in the first ITPOES Oil Crunch Report, 2008), and the ITPOES production cap (Section 3) followed by a 1 percent per annum net depletion rate. (Sources: BP Statistical Review of World Energy and the IEA's World Energy Outlook 2009).

## Petroleum displacement - 33 laps of racing (~21 mi)

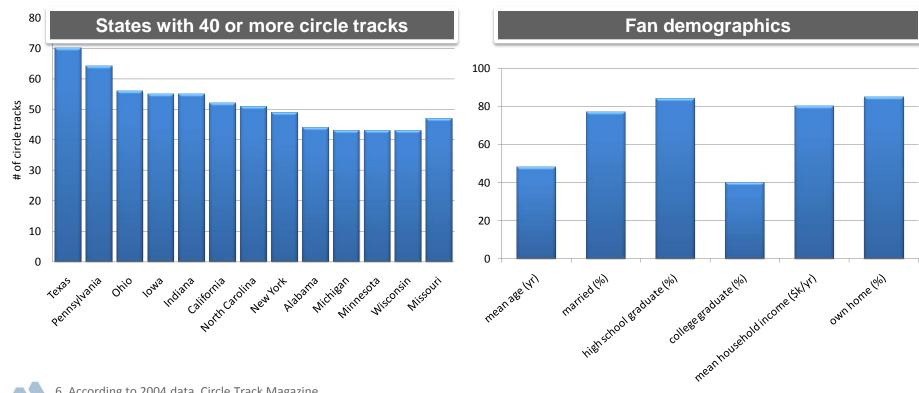


### GREET modeled greenhouse gas results<sup>[5]</sup>



#### Circle track racing has tremendous renewable fuels and advanced technology outreach potential!

- 20+ million people attend grassroots oval track races (annually)
- Auto racing is the #2 television audience sport in the U.S. (second to the NFL)
- There are approximately 443,000 participants (teams/drivers) in the United States [6]
- There are over 1,100 oval tracks in the U.S.- every state has an oval race track







# Faster. Cheaper. Cleaner. Sustainable. There are no Compromises

- Going green and going faster <u>are</u> synonymous
  - increased performance at a ~75% cost reduction
  - reduced petroleum consumption ~ 80% with domestically generated renewable fuels
  - reduced GHGs by ~75%
  - criteria emissions by ~60%
- Circle track racing offers tremendous audience for renewable fuels and sustainability
- Tremendously powerful message if cellulosic E85/advanced technology used:
  - In a 100 lap race, E85 would consume roughly 2.0 gallons of petroleum, less than a 4-cylinder small sedan, using petroleum, covering the same distance in mixed city/highway driving
  - GREET analysis shows that less WTW GHG would be emitted, per mile, using cellulosic E85 than a 4cylinder small sedan using petroleum





# **Environmentalists?**







## **Environmentalists!**



