Gifted Education Program Guide

Section I: Identification

Section II: Services

Department of Defense Education Activity 4040 North Fairfax Drive Arlington, VA 22203-1635

FOREWORD

This guide contains guidance for gifted education programs in the Department of Defense Education Activity (DoDEA) and is intended to update and provide DoDEA areas, districts, and schools with information to assist them in identifying students eligible for gifted education services and in providing those services. The guide was revised to clarify identification and service options and to emphasize procedures and strategies that meet high standards for gifted programs within the framework of the total educational program.

This guide applies to all DoDEA personnel, parents, and sponsors and affects the process by which students are determined to be eligible for gifted education services and provided those services in DoDEA schools. The guide is intended to provide assistance to DoDEA personnel and is not intended to, and does not create any right or benefit, substantive or procedural, enforceable by law. Where there is conflict between the guide and the DoD Regulation 2590.1 "Program for Gifted Students", the Regulation prevails. Teachers, administrators, and related service providers are encouraged to become familiar with and promote the content of this guide and to assure that policy and procedures are consistently followed.

The goal of the DoDEA Gifted Education Program is to identify students with high potential and exceptional performance and to develop challenges that match their strengths within core academic areas. The guide presents assistance from pre-referral/referral though implementation of service options. It is intended to be a flexible working document allowing for future revisions and additions of clarifying instructions, directives, and/or decisions.

This guide supersedes and replaces the DoDEA 2590.2-M, "Gifted Education Procedural Manual- Section I- Identification," dated October 2001, and the DoDEA 2590.2-M, "Gifted Education Procedural Manual -Section II-Services", dated November 2002.

Elizabeth Middlemiss Associate Director for Education and Principal Deputy Director, DoDEA

Table of Contents

	<u>Page</u>
SECTION I: IDENTIFICATION	2
PROCEDURAL GUIDELINES 1.1	3
Introduction to Identification and Services	3
Overview of Identification	3
Overview of Services	3
Identification	4
Definition of Gifted Learners	4
Guiding Principles for the Identification of Gifted Learners	4
Characteristics of Gifted Learners	5
Identification Procedures	6
Steps in the Identification Process	7
Referral	8
Assessment	9
Guidelines for Determining Eligibility	10
The Committee Review	11
Annual Review	12
Appeals	12
Maximizing Student Strenghts	12
School Responsibilities	13
Responsibilities of Principal	13
Responsibilities of Committee Chairperson	14
Responsibilities of Gifted Review Committee Members	15
Responsibilities of Teachers	15
TIMELINE AND SUMMARY 1.2	16
DoDEA Gifted Education Identification Time Line	17
Summary of Steps in the Identification Process	18
IDENTIFICATION FORMS 1.3	19
Request for Permission for Referral and Assessment	20
Educator Rating Scales	
DoDEA Gifted Rating Scale (K–1)	21
DoDEA Gifted Rating Scale (2–6)	23
DoDEA Gifted Rating Scale (6–8)	25
DoDEA Gifted Rating Scale (9–12)	27

	<u>Page</u>
Parent Rating Scales D. DEA GIG LELL (I. D. C.	20
DoDEA Gifted Education Parent Rating Scale (K-1)	29 30
DoDEA Gifted Education Parent Rating Scale (2–6) DoDEA Gifted Education Parent Rating Scale (6–8)	31
6 ,	32
DoDEA Gifted Education Parent Rating Scale (9–12) DoDEA Gifted Education Student Rating Scale	33
DODEA GITTED Education Student Rating Scale	33
Gifted Education Descriptor Bank	34
Gifted Education Assessment Guide	35
Quality of Student Work	36
Referral Forms	
DoDEA Gifted Education Referral through Test Scores	37
DoDEA Gifted Education Referral through Nomination	38
DoDEA Gifted Education Referral through Transfer Records	39
DoDEA Gifted Education Eligibility Status Record	40
DoDEA Gifted Education Profile of Strengths	41
DoDEA Gifted Education Gifted Review Committee Eligibility Decisions	42
2 02 2.1 0.1.0 2 200 1.0 0 0 0 1.1. 0 0 2.1. 0 1.0 1.0 1.0 1.0 1.0 1.0 1.0 1.0 1.	
Parent Letters	40
Eligible	43
Ineligible	44
Monitored	45
GIFTED REVIEW COMMITTEE 1.4	46
Steps in the Eligibility Review Process	47
Assessment Strategies and Data Collection	48
INFORMATION SHEETS ON IDENTIFICATION 1.5	49
A Parent's Guide to Identification of Gifted Students	50
Questions and Answers for School Administrators	53
DoDEA Information Sheet for Superintendents	55
DoDEA Information Sheet for Principals	56
DoDEA Information Sheet for Teachers	57
DoDEA Information Sheet for Counselors	58
DoDEA Gifted Education Philosophy and Guiding Principles	59
PROGRAM STANDARDS AND ONLINE RESOURCES 1.6	60
DoDEA Gifted Education Program Standards: Identification	61
Online Resources	62

	Page
GIFTED EDUCATION PROGRAM GUIDE SECTION II: SERVICES	63
Overview of DoDEA Gifted Education Services	64
GIFTED EDUCATION SERVICES 2.1	65
DoDEA Program Standards for Service Delivery	65
Selection of Services for Identified Students	65
Identification Procedures and Support for Middle and High School Students Service Options	66 67
GIFTED EDUCATION CURRICULUM AND INSTRUCTION 2.2	73
DoDEA Gifted Education Program Standards for Curriculum and Instruction	73
Matching Differentiation to the Needs of Gifted Learners	75
The Integrated Curriculum Model	78
Differentiation in the Content Areas	79
PLANNING INSTRUCTION FOR GIFTED LEARNERS 2.3	82
TEACHING STRATEGIES FOR DIFFERENTIATION OF INSTRUCTION 2.4	85
Overview of Differentiation Strategies	85
Suggested Grade Levels for Using Teaching Strategies	87
<u>Differentiation Strategies</u>	88
Adjusted Questions	88
Agendas, Choice, and Task Cards	91
Concept Mapping	92
Curriculum Compacting	93
Discussion Formats	93
E-Learning Discourse Control of the	94
Entry Points	96
Graphic Organizers and Webs	96
Hamburger Model	97
Literature Web Model	99
Vocabulary Web Model	100
Independent Study	102
Instructional Grouping	102
Learning Centers	103
Social Action Projects	104

	<u>Page</u>
Tiered Assignment	104
TEACHING MODELS FOR DIFFERENTIATION 2	106
Overview of Teaching Models	106
Teaching Models	107
Concept Development Mode	107
Problem-Based Learning Model	109
Reasoning Mode	110
Research Model	114
Socratic Seminar Model	115
GLOSSARY	117
BIBLIOGRAPHY	125

Section I: Identification

"Giftedness appears in many different forms in every cultural group at every level of society... Yet, it remains a potentiality until it has been discovered and developed. In coming to grips with more effective approaches to identify giftedness, the promise is that educators will better understand how to identify and nurture the potential of all learners." (Passow & Frasier, 1996.)

PROCEDURAL GUIDELINES 1.1

Introduction to Identification and Services

DoDEA is committed to provide an educational program in which students may grow to be fulfilled, productive, and contributing members of society according to their promise. The unique worth, ability, and dignity of each student should be recognized and cultivated. Children need a school environment that helps them realize their potential and instills in them a desire to develop their talents and abilities. To encourage optimum achievement, the school must provide varied and challenging learning opportunities matched to the needs and talents of students with high potential.

OVERVIEW OF IDENTIFICATION

The Department of Defense Education Activity (DoDEA) provides exemplary educational programs that inspire and prepare all students for success. The goal of the DoDEA Gifted Education Program is to identify students with high potential and exceptional performance and to develop challenges that match their strengths and needs.

OVERVIEW OF SERVICES

Students found eligible for gifted education services have demonstrated areas of unusual strength(s). Services are provided because identified students have a documented need for differentiation and challenge in their instructional program. This differentiation provides daily academic challenge and social-emotional support to ensure continued intellectual growth and development. DoDEA schools determine the most effective methods to meet the needs of students identified for gifted education services. Schools consider individual strengths in matching student to services because each student has a unique profile of strengths.

IDENTIFICATION

Definition of Gifted Learners

In 1993, the United States Department of Education defined gifted learners as children and youth with outstanding talent who perform or show the potential for performing at remarkably high levels of accomplishment when compared with others of their age, experience, or environment.

Guiding Principles for the Identification of Gifted Learners

- Intelligence is multifaceted and manifested in many ways.
- Instruments used should measure diverse abilities and talents.
- Student identification should be based on valid and reliable measures.
- No single instrument or score should be used to determine eligibility.
- Assessment of students should continue over time.
- A profile of each student's strengths and areas of need should be developed and maintained.
- A knowledgeable committee should review student assessments and determine eligibility.
- Written procedures should include matters of consent, eligibility, retention, and appeals.
- Once a student has been identified as eligible, the services, not the status, may change to meet needs.

CHARACTERISTICS OF GIFTED LEARNERS

Gifted students reveal themselves in many ways and in a variety of settings. Informal observations of students by parents, peers, teachers, and others in the school community are often rich with telltale signs of giftedness. Differences in the expression of characteristics occur developmentally. Other differences result from the diversity of cultural, ethnic, economic, and environmental backgrounds of youngsters.

Certain traits appear to distinguish gifted students from those in the average range. Students considered gifted in a specific area usually exhibit the majority of the following traits in addition to advanced skills in their main area or areas of competence. For additional information on characteristics of gifted learners, see the Online Resources page in this guide.

General characteristics most often found in research studies include the following:

- Rapid learning
- Extensive stores of information
- Strong problem-solving abilities
- Long attention span
- Sensitivity
- Perfectionism
- High degree of energy
- Wide range of interests
- Preference for older companions
- Well-developed sense of humor
- Early reading; avid reading
- Ease with puzzles and mazes
- Maturity in judgment, at times
- Perseverance
- Imagination/creativity

(Rogers, 1986; Silverman, Chitwood, & Waters, 1986)

When considering any particular characteristic, it is useful to focus on the *degree* to which a student's behaviors are atypical. Along a continuum typical for a particular age, certain students exhibit extremes of the characteristic. For example, a seven-year-old with an extremely extensive store of information may have a depth of knowledge about spiders that rivals that of some experts. An older student concerned about homeless people may develop and initiate a community plan for action.

IDENTIFICATION PROCEDURES

Purpose

The purpose of **identification** for gifted program services is to find students whose potential and/or performance is so extraordinary that they require differentiation in their instructional program.

Note: Underachieving gifted students should be considered because they meet the criteria of having the potential for extraordinary performance.

Goals

- ♦ Identification of students in grades K-12 with extremely strong learning profiles in these areas:
 - Intellectual ability
 - Academic achievement (general or specific)
- ♦ Use of multiple criteria for eligibility
- ♦ Alignment of program services with student needs

The School Gifted Review Committee

A Gifted Review Committee is formed at each school to facilitate the identification process. Membership consists of at least three representatives selected by the principal. Members should include those with expertise in characteristics and behaviors of gifted students. Members generally serve for one school year and may be reappointed the following year. The chairperson of the committee may be the gifted resource teacher or another school educator selected by the principal.

It is understood that at the discretion of the principal or designee, parents and classroom teachers may be invited to share information about a particular student. However, all decisions are made by the committee after data has been gathered and discussed.

The Gifted Review Committee receives and considers referrals on a regular basis throughout the school year. Transferring students should be considered as soon as possible after the transfer. Other referrals should be considered on a quarterly basis, at a minimum.

STEPS IN THE IDENTIFICATION PROCESS

- **1. Referral** of students for consideration by the Gifted Review Committee will be completed through the following means:
 - Screening Available TerraNova data on students is used to find likely candidates for gifted program services. Screening *never* excludes a student from consideration in the identification process. Students not referred through screening may be referred through nomination.
 - Information from testing records of transferring students may indicate achievement similar to that of students with high TerraNova scores. These students should also be considered.
 - Nomination Individual students may be recommended by professional staff members, parents/guardians, or through self-nomination. No qualifying test scores are required for nomination.
- Transfer Records Students whose records from schools outside of DoDEA indicate eligibility for a gifted program are recommended for immediate review. Note: Already identified students transferring from DoDEA schools should be matched with gifted program services as soon as their program records become available.
- **2. Permission of the parent or guardian** must be obtained *before* gathering additional information and completing assessment of each referred student.
- 3. Data gathering and/or assessment with development of student profile. The InView Cognitive Abilities Test and the Naglieri Nonverbal Abilities Test (NNAT) may be used as part of the data collection phase of student profile development. These assessments of ability may support the data received from other measures such as rating scales, anecdotal information, observations, performance assessments and tests of achievement. These ability tests are administered on a case-by-case basis.
- **4.** A **decision** for each candidate is made through a committee review of the student's profile. A student's eligibility for gifted education services is based on a documented need for modifications in the student's instructional program to ensure continuous academic challenges and supporting services.
- **5. Determination of gifted program services** for eligible students is the decision of the Gifted Review Committee. Services are matched to the individual student's needs and the local school options.

REFERRAL

The purpose of referral is to provide the Gifted Review Committee with names and profiles of students who should be considered for eligibility for gifted program services. Students are referred through the screening process; by individual recommendation of a teacher, parent/guardian, or professional staff member or by self-nomination; or as the result of previous eligibility in a non-DoDEA school. If no ability or achievement scores are available for a student, the student may be referred without such data. Parent or guardian permission for review must be received before assessment and committee review of a student.

Referral through Screening

The purpose of screening is to quickly locate likely candidates for consideration by the Gifted Review Committee. A student whose total score on the TerraNova achievement test or another nationally normed achievement test is at or above the 97th percentile should be considered for referral. A student whose total score on the TerraNova achievement test is lower than the 97th percentile may be considered. Screening never excludes a student from consideration in the identification process.

Referral through Nomination

The purpose of nomination is to encourage consideration of students who may appear to be potential candidates for gifted education services and were not referred through screening. Candidates may have compelling evidence from ability tests, classroom additional performance, or other data. Professional staff members, parents/guardians, or students themselves may nominate candidates. Rating scales and accompanying narratives describing student strengths are completed for nominated students.

Referral through Transfer Records

Students who have been found eligible at a DoDEA school and have been receiving gifted education services shall be *automatically eligible* for services when transferring to another DoDEA school. The Gifted Review Committee should review the profiles of these DoDEA transferring students as soon as possible to recommend program services.

Students transferring from a non-DoDEA public or private school who provide evidence of participation in a gifted program should be referred to the Gifted Review Committee as soon as possible to be considered for eligibility. Participation in a non-DoDEA gifted program does not guarantee automatic eligibility in any DoDEA gifted program.

ASSESSMENT

The purpose of assessment for gifted program services is to provide the Gifted Review Committee with sufficient information to make a decision on eligibility. Assessment of referred students should use multiple measures. A profile of each student's strengths is developed through the use of these measures. Folders containing information on each student's strengths are prepared for committee consideration.

Strategies and instruments available for use by schools are defined in Table 1. Additional data available at the school may be included in the student's profile folder for committee review. Such information may come from teachers, parent/guardians, students, or others knowledgeable about the student's strengths.

Table 1. Assessment Options

Criterion-referenced tests Record of accomplishments

Grades Product/project reviews

Group (or individual) ability Portfolios

tests

Group achievement tests Rating scales Individual achievement tests Narratives

are available)

Eligibility

The Gifted Review Committee makes a decision on eligibility for each student. Profiles of students' strengths include data from multiple sources as indicated in Table 1. The folder prepared for each student should include all data gathered. Committee members review each child's strengths. If limited data is available, the committee chairperson should collect additional information before this review.

No single instrument or score should be used to determine eligibility for gifted program services. Rather, the committee should look at all available data to reach a professional decision on each student.

Parents/guardians may elect at any time not to have gifted education services provided for their identified children. Students who are not receiving services are still eligible and are recorded in the student information system database.

GUIDELINES FOR DETERMINING ELIGIBILITY

Table 2 provides guidance for interpreting student assessment data. Scores or levels defined in each area represent the expectation that a student is demonstrating strength at the highest levels, equivalent to the top 3 to 5 percent of students of similar age in a particular area or areas of ability or achievement. The Gifted Review Committee should note scores or indicators of student potential and/or performance at this high level in making an eligibility decision.

The committee should recognize that a student's profile of strengths may not be evidenced in a traditional manner. Linguistic and cultural differences may mask individual student strengths. It is important that the committee members look at all available data in determining a student's eligibility. The NNAT and the InView tests may be useful in providing supporting data.

Students found eligible should be demonstrating **more than one indicator** of exceptional performance or the capability of attaining high performance with the support of gifted program services. Although students in grades K–1 are not identified using standardized tests, it is recognized that young children may exhibit exceptional abilities. These young children should be provided with curriculum and instruction matched to their needs and opportunities to demonstrate exceptional abilities. Instruments such as classroom observations, samples of student work, and interviews with teachers, parents, and students can be used to determine learning strengths.

Table 2. Guidelines for Interpreting Student Assessments—Indicators of Highly Unusual Ability/Performance

The following guidelines have been developed to assist Gifted Review Committee members in making eligibility decisions.

Eligible students demonstrate more than one of the following indicators:

- Qualitative data (observations, anecdotal evidence, narratives, interviews) indicative of highly unusual ability or achievement
- A total battery score at or above 97th percentile on a nationally normed achievement test
- A total score at or above 95th percentile on a group ability test
- An average rating scale score of 40 or higher from two or more educator raters and specific evidence of gifted behaviors in written narratives
- Very strong indicators of gifted behaviors as noted in parent or self ratings and narratives

THE COMMITTEE REVIEW

An individual student's profile of strengths provides the Gifted Review Committee with data for decision making about eligibility. Information from the assessment profile as well as any other relevant data provided to the committee should be used. No single score and no summed scores from a matrix shall be used for identification. Rather, the committee reviews the profile of student strengths and makes a professional decision about eligibility.

Each member of the Gifted Review Committee independently reviews a student's profile. At a convened meeting, the Gifted Review Committee then determines that the child is eligible for services, ineligible for services, or is to be monitored until additional information can be gathered to support a decision.

Monitoring is a term applied only to students in the pre-eligibility stage. Students selected for monitoring are those whose profiles indicate strong potential but who do not appear ready to participate in a gifted program. Students who are underachieving are typical candidates in this category. The gifted resource teacher and other school professionals should carefully follow each monitored student during the semester. Additional data on these students should be collected and reviewed by the Gifted Review Committee the next semester. Like those students found ineligible, students to be monitored should be given opportunities to use and enhance their abilities in the general education classroom. Students should remain in a monitored status for one semester and a determination of status should be made at the end of that semester. If however, the monitoring begins more than half way through the first semester, the process may extend for two semesters. In that case, a decision on status must be made at the final Gifted Review Committee meeting for the school year.

Services for students found **eligible** are recommended by the Gifted Review Committee and coordinated through the school principal, the gifted resource teacher, classroom teachers, and other school professionals as appropriate. All schools offer program options for students who have been identified as eligible for services. Gifted program options are defined in Section II, Services.

Students found **ineligible** for gifted program services may benefit from general enrichment activities within the school. Their profiles of strength should be shared with classroom teachers, parents, the students themselves, and other professionals in the school. The gifted resource teacher may be able to assist the school community in recognizing and maximizing the special strengths of students found ineligible. A student found ineligible may be referred the following year.

The Gifted Review Committee will make decisions on student eligibility in a timely manner after receiving permission for referral and assessment from parents/guardians.

ANNUAL REVIEW

The progress of students receiving gifted education services is reviewed annually by the Gifted Review Committee. The review is generally completed at the end of the school year to determine or recommend services for the upcoming school year. When students move from elementary to middle school or from middle school to high school, their needs are reviewed. Services are reconsidered in relation to programmatic differences at these levels.

Information about student performance and outcomes in the program is considered in the decision to continue or modify services for the next school year. Students who do not experience success through gifted program services may be recommended for alternate interventions. Although services may be modified, eligibility status typically does not change with fluctuations of grades or standardized test scores.

After the annual review, the Profile of Strengths/Eligibility Status Record (Blue Card) is updated to reflect the most recent standardized test scores and projected services for the following year. The card is placed in the cumulative file (901) for all reviewed students. The Blue Card is sent to the next school with official school records.

APPEALS

A parent or guardian of a student found ineligible for gifted program services may appeal the committee decision in writing to the school principal. The principal's decision will be rendered within 14 school days of parent or guardian appeal.

MAXIMIZING STUDENTS' STRENGTHS

Educators should use data gathered through the gifted screening and identification process to help students take advantage of school and community opportunities that match their particular strengths. Through the identification process, many students are recognized as having unusual strengths in specific areas, some of which are not directly served through the gifted program, such as leadership; fine and performing arts; and kinesthetic, spatial, interpersonal, and intrapersonal skills.

Schools and communities should recognize their responsibility to provide enriching experiences for all students. Such experiences may include before- and after-school activities, clubs, special events, mentorships, internships, exhibitions, performances, contests, publications, and other extensions of curriculum.

SCHOOL RESPONSIBILITIES

Responsibilities of Principal

The school principal shall do the following:

- 1. Ensure school compliance with DoDEA Regulation 2590.1, Program for Gifted Students.
- 2. Appoint a standing Gifted Review Committee for the school. A minimum of three members should include those who have expertise in the area being assessed and in general gifted characteristics and behaviors, as well as knowledge of the child being reviewed. A teacher, an administrator or administrative designee, and a counselor should be part of the committee. Input from all persons who know the student well, including self, peers, parents, teachers, and others in the school community, should be encouraged.
- 3. Articulate procedures for receiving referrals from students, parents, teachers, and administrators.
- 4. Plan eligibility committee meetings for each school year to be held at least quarterly, enabling students nominated within the quarter to be reviewed. Participate in Gifted Review Committee meetings or designate a replacement for these meetings.
- 5. Monitor record keeping for each student reviewed by the Gifted Review Committee.
- 6. Ensure that gifted program services are provided for eligible students in a timely manner and in accordance with Program Guide Section II on gifted program services, K–12.
- 7. Ensure that students currently eligible in any other DoDEA school are automatically eligible for gifted program services.
- 8. Ensure that the Profile of Strengths/Eligibility Status Record (Blue Card) is completed and placed in the cumulative file (901) for all reviewed students. Ensure that the Blue Card is sent to the next school with the student's official records.
- 9. Ensure that a list of referred students and their eligibility status is maintained at the school.
- 10. Receive and address appeals of Gifted Review Committee decisions within 14 school days.

Responsibilities of Committee Chairperson

The chairperson, Gifted Review Committee, shall do the following:

- 1. Facilitate the review of student screening at all grades.
- 2. Prepare referrals on all students found through screening and nomination.
- 3. Request parent or guardian permission for assessment and review of students.
- 4. Request individual referrals from professional staff.
- 5. Receive referral information from parents or guardians.
- 6. Prepare profile folders for each referred student. Information in the folders will be used by the Gifted Review Committee while the student is enrolled in the school.
- 7. Facilitate assessments of individual students as appropriate.
- 8. Chair committee meetings, if tasked to do so by the school's principal.
- 9. Maintain records of meetings and individual students.
- 10. Facilitate placement of students into program services.
- 11. Monitor the progress of students placed on the monitoring list and report those findings to the Gifted Review Committee every semester.
- 12. Facilitate the review of referred students on a quarterly basis, at a minimum, and of transferring students as soon as possible after a transfer.
- 13. Complete the Profile of Strengths/Eligibility Status Record (Blue Card) and place it in the cumulative file (901) for all referred students.
- 14. Provide necessary data to the student information system data clerk.
- 15. Maintain a current school list of referred students and their status.

Responsibilities of Gifted Review Committee Members

Members shall do the following:

- 1. Participate in all scheduled Gifted Review Committee meetings.
- 2. Review all available data on each student referred to the committee.
- 3. With other committee members, determine eligibility, ineligibility, or monitored status for each student considered by the committee.
- 4. Maintain confidentiality regarding information on students and on committee proceedings.

Responsibilities of Teachers

Teachers shall do the following:

- 1. Become familiar with indicators of giftedness.
- 2. Contribute to the referral process by considering all students' potentials and by completing rating scales as requested for students under consideration.
- 3. Refer individual students to the Gifted Review Committee as appropriate.
- 4. Provide evidence of student strengths for committee use.

TIME LINE AND SUMMARY

1.2

DoDEA Gifted Education Identification Time Line

Summary of Steps in the Identification Process

DoDEA Gifted Education Identification Time Line

Aug/Sept	 Begin gifted services for students previously found eligible in a DoDEA school. Review records of new students. Refer students previously eligible for gifted services in a non-DoDEA school to the Gifted Review Committee. 		
Sept/Oct	 Request referrals from classroom teachers at any time. Review all referred students, with parent/guardian permission. Refer students with completed profiles to the Gifted Review Committee. Determine services for newly eligible students. 		
End of First Quarter	 Review all newly referred students, with parent/guardian permission. Refer students with completed profiles to the Gifted Review Committee. Determine services for newly eligible students. 		
End of Second Quarter	 Review all newly referred students, with parent/guardian permission. Refer students with completed profiles to the Gifted Review Committee. Determine services for newly eligible students. Review status of monitored students. 		
End of Third Quarter	 Review all newly referred students, with parent/guardian permission. Refer students with completed profiles to the Gifted Review Committee. Determine services for newly eligible students. 		
Spring	 Review progress of eligible students. Review status of monitored students. Review all referred students, with parent/guardian permission. Refer students with completed profiles to the Gifted Review Committee. Determine services for upcoming school year. Complete the Profile of Strengths/Eligibility Status Record (Blue Card) and place in the cumulative file (901) for all referred students. 		

SUMMARY OF STEPS IN THE IDENTIFICATION PROCESS

Referral

Referral of individual students may occur through any one of three methods:

- <u>Screening</u> through group achievement test results
- Nomination by staff, parents/guardians, or self
- Transfer records indicating eligibility for gifted services in a non-DoDEA school

The Gifted Review Committee considers referrals on a quarterly basis, at a minimum. Students with documentation of gifted services in a non-DoDEA school should be reviewed as soon as possible.

Students transferring into a DoDEA school *from a public or private non-DoDEA school* who provide evidence of participation in a gifted program should be referred to the Gifted Review Committee as soon as possible to be considered for eligibility.

A letter is sent to the parents or guardians of each referred student, asking permission for further review and assessment of their child. The committee proceeds with the review of students with parent/guardian permission. No further student assessment is completed without permission.

Students who have been found eligible at a DoDEA school and have been receiving gifted education services shall be **automatically eligible** for services when transferring to another DoDEA school. The Gifted Review Committee should review the profiles of these DoDEA transferring students as soon as possible to recommend program services.

Assessment

Results of multiple measures are documented on the Profile of Strengths (Blue Card). The chairperson of the committee develops a profile folder for each student. The folder contains all available data including rating scales, transcripts, test information, student products, and other evidence. Sufficient data should be collected to facilitate committee review.

Eligibility

The Gifted Review Committee reviews profiles on individual students and determines eligibility status. A student may be found ineligible or eligible, or be placed on monitored status. Students who are monitored are automatically referred to the committee for review the following semester.

IDENTIFICATION FORMS1.3

Request for Permission for Referral and Assessment	Form 1	
DoDEA Gifted Rating Scale (K–1)	Form 2	
DoDEA Gifted Rating Scale (2–6)	Form 3	
DoDEA Gifted Rating Scale (6–8)	Form 4	
DoDEA Gifted Rating Scale (9–12)	Form 5	
DoDEA Gifted Education Parent Rating Scale (K-1)	Form 6	
DoDEA Gifted Education Parent Rating Scale (2–6)	Form 7	
DoDEA Gifted Education Parent Rating Scale (6–8)	Form 8	
DoDEA Gifted Education Parent Rating Scale (9–12)	Form 9	
DoDEA Gifted Education Student Rating Scale	Form 10	
Gifted Education Descriptor Bank	Form 11	
Gifted Education Assessment Guide	Form 12	
Quality of Student Work	Form 13	
DoDEA Gifted Education Referral through Test Scores	Form 14	
DoDEA Gifted Education Referral through Nomination	Form 15	
DoDEA Gifted Education Referral through Transfer Records	Form 16	
DoDEA Gifted Education Eligibility Status Record	Form 17	
DoDEA Gifted Education Profile of Strengths	Form 17	
DoDEA Gifted Education Gifted Review Committee		
Eligibility Decisions	Form 18	
Parent Letter—Eligible	Form 19	
Parent Letter—Ineligible	Form 20	
Parent Letter—Monitored	Form 21	

Request for Permission for Referral and Assessment

St	udent Date				
Sc	chool Gifted Ed. Contact				
Re no	our child has been nominated as a candidate for gifted education services. The School Gifted eview Committee will consider information from several sources in determining whether or so your child will be eligible for services. The types of assessments to be considered are ted below.				
>	Parent rating scale. Please complete the attached rating scale and return it to your child's school.				
>	Teacher rating scale/s. Rating scales similar to the one for parents are completed by teacher/s who know your child well.				
>	Observations in the classroom. The gifted resource teacher, classroom teachers, and other school personnel will share information about classroom observations.				
>	Portfolio assessment. Samples of your child's work and accomplishments will be shared with the School Gifted Review Committee.				
>	Testing information. Currently available assessment information including results of standardized achievement and ability tests will be reviewed.				
>	Academic record. Currently available progress reports will be reviewed.				
>	Transfer records. Information from last school will be reviewed.				
$\tilde{P}l$	additional assessments are required, you will be notified before the committee review. ease sign below indicating your permission for your child to be evaluated as indicated above the school Gifted Review Committee.				
	oon completion of the reviews, you will be notified of your child's status regarding eligibility r gifted education services.				
Pl	ease indicate your decision regarding the referral of your child for committee review.				
	Yes, I give permission for my child to be assessed as indicated above to determine hether or not he/she is eligible for gifted education services. No, I do not give permission for my child to be assessed to determine eligibility for fted education services.				
Si	gnature Date				
Pr	rinted Name Relationship				

DoDEA Form 2590.2-G-F1, January 2006

DoDEA Gifted Rating Scale (K–1)

Please read before rating any students.

Dear Educator,

From a developmental perspective, characteristics associated with giftedness appear early in life. At times students who are gifted are overlooked. Consequently, their need for challenges may be compromised and their social and emotional vulnerabilities may be heightened. Early identification is key to recognizing and supporting unique patterns of learning in gifted children. You play an important role in the early identification of students who may need gifted education services. As a trained observer, you have significant information about the students in your class.

The Primary Rating Scale is an instrument designed to help you notice students who may be exhibiting behaviors indicative of giftedness. The 15 characteristics on the rating scale are traits that have been documented in a number of research studies as characteristics of gifted youngsters. Think about your students and the degree to which they exhibit behaviors that match each characteristic.

Remember that many characteristics of gifted learners can be exhibited both positively and negatively. For example, a student who asks many questions about your lesson may be seen as wonderfully knowledgeable and curious or bothersome and unfocused. Gifted children are not always easy to teach! Many times they question authority, stubbornly adhere to their own agenda, or make inappropriate comments and jokes. They may disrupt the class with their high energy or boss others around. Alternatively, they may exhibit extreme shyness, sensitivity, and perfectionism. They may worry about everything and everybody. Recognize that giftedness is not equated with good or poor behavior. Gifted students may be compliant or forceful, but the more important thing to consider is what they are revealing about their capabilities for deep, rich, and complex thought.

Please take time to consider each of your students as you complete the rating scale. By focusing on a profile of each child's strengths, you will be more empowered to work with everyone's potential.

(Signature of Gifted Resource Teacher)	(Date)

DoDEA Form 2590.2-G-F2 (FRONT), January 2006

DoDEA Gifted Rating Scale (K-1)

- Consider students in your class who come to mind when you think of giftedness. Consider children who seem to be doing things much faster or in more complex ways than other students. Do not hesitate to list a student. Use the definitions provided to rate each child selected.
- If another student comes to mind during the time you are completing your ratings, include that child.
- You may complete a rating scale at any time during the year for an individual child.
- Submit your ratings to the chairperson of the Gifted Review Committee.

1 = Typical for grade/age 2 = Above average for grade/age			3 = Quite advanced for grade/age	
Z = P	Above average for grade/age	Rating	4 = Remarkable for grade/age (1 in 50) Comments	
1.	Laama avialdy	Kaung	Comments	
1.	Learns quickly			
2.	Remembers easily			
2	S			
3.	Seems mature			
4.	Uses a large vocabulary			
	,			
5.	Reads independently			
6.	Prefers older playmates			
0.	Trefers older playmates			
7.	Experiments			
0	g ::-			
8.	Seems sensitive			
9.	Enjoys puzzles, mazes			
10.	Has a high energy level			
11.	Asks many questions			
11.	7 isks many questions			
12.	Displays a sense of humor			
12	II1			
13.	Has long attention span			
14.	Has many interests			
	-			
15.	Invents, creates			
	TOTAL			
	DENT		RADE	
EDU	UCATOR	I	OATE	

DoDEA Form 2590.2-G-2, (Back) January 2006

DoDEA Gifted Rating Scale (2–6)

Please read before rating any students.

Dear Educator,

Elementary students begin to reveal unique interests and patterns of learning. Because each child is unique, teachers often find it difficult to consider which students may benefit from gifted program services. A student's academic achievement is often equated with a degree of giftedness. However, gifted children may or may not be "good students." At times students who are truly gifted are overlooked because their interests and learning patterns do not necessarily match classroom activities. Consequently, their need for challenges may be compromised and their social and emotional vulnerabilities may be heightened. This is particularly true for youngsters with very strong potential who are not finding correlating success in academic work.

The Elementary Rating Scale is an instrument designed to help you notice students in your class who may be exhibiting behaviors indicative of giftedness. The 15 characteristics on the rating scale are traits that have been documented in a number of research studies as characteristics of giftedness. Think about the students in your class and the degree to which they exhibit behaviors that match the characteristics of giftedness.

Remember that many characteristics of gifted learners can be exhibited both positively and negatively. For example, a student who asks many questions about your lesson may be seen as wonderfully knowledgeable and curious or bothersome and unfocused. Gifted children are not always easy to teach! Many times they question authority, stubbornly adhere to their own agendas, or make inappropriate comments and jokes. They may disrupt the class with their high energy or boss others around. Alternatively, they may exhibit extreme withdrawal, sensitivity, and perfectionism. They may worry about everything and everybody. Recognize that giftedness is not equated with good or poor behavior. Gifted students may be compliant or forceful, but the more important thing to consider is what they are revealing about their capabilities for advanced, deep, rich, and complex thought.

You play an important role in the identification of students who may demonstrate exceptional abilities. As a trained observer, you have significant information about the students in your class. Please take time to consider each of your students as you complete the rating scale. By focusing on a profile of each child's strengths, you will be more empowered to work with everyone's potential.

(Signature of Gifted Resource Teacher)	(Date)

DoDEA Form 2590.2-G-F3 (FRONT), January 2006

DoDEA Gifted Rating Scale (2–6)

- Consider students in your class who come to mind when you think of giftedness. Do not hesitate to list a student.
- For each child you select, rate each characteristic on a 1–4 scale. Use the rating scale descriptors provided to select a rating.
- You may complete a rating scale on an individual child at any time.
- Submit your ratings to the chairperson of the Gifted Review Committee.

	Typical for grade/age		3 = Quite advanced for grade/age
2 = A	Above average for grade/age		4 = Remarkable for grade/age (1 in 50)
		Rating	Comments
1.	Learns quickly		
2.	Enjoys intellectual activity		
3.	Is verbally proficient		
4.	Shows power of concentration		
5.	Has storehouse of knowledge		
6.	Enjoys "adult" conversations		
7.	Experiments, explores		
8.	Exhibits sensitivity		
9.	Has many and/or intense interests		
10.	Has a high energy level		
11.	Asks many questions		
12.	Displays a sense of humor		
13.	Is expressive with words, numbers, symbols		
14.	Sees and solves problems		
15.	Invents, creates		
	TOTAL		
	DENT		_ GRADE
EDU	JCATOR		_ DATE

DoDEA Form 2590.2-G-F3 (BACK), January 2006

DoDEA Gifted Rating Scale (6–8)

Please read prior to rating any students.

Dear Educator,

Gifted middle school students present significant quandaries for educators. They often seek to blend into the social world of middle school, denying their abilities in order to fit in. They may have internal conflicts about the degree to which they will conform. Newly aware of their limitations, they may begin to question their capabilities and feel that being less than perfect is unacceptable. Confronted with many new activities and options, they may find themselves with too much to do and no focus.

The first step in helping gifted middle school students is to identify them. At times students who are truly gifted are overlooked because their interests and learning patterns do not necessarily match classroom activities. Some gifted students may exhibit negative behaviors. They may challenge authority and school routines. They may show little tolerance for others or extreme sensitivity to others. Gifted students may be compliant or forceful, but the more important thing to consider is what they are revealing about their capabilities for deep, rich, and complex thought. If not identified, their need for challenges may be compromised and their social and emotional vulnerabilities may be heightened. This is particularly true for youngsters with very strong potential who are not finding correlating success in academic work.

High-achieving students are frequently perceived as gifted. Although many gifted students exhibit strong academic performance, this is not always the case. Likewise, many bright, high-achieving students who are successful because of hard work and strong support do not require differentiation. Gifted program services are not a reward for good work and good behavior. Rather, the gifted program provides support and challenges for highly capable students whose needs are beyond the standard curriculum.

You play an important role in the identification of students who may have exceptional abilities. As a trained observer, you have significant information about the students in your class. The Middle School Rating Scale is an instrument designed to help you notice students in your classes who may be exhibiting behaviors indicative of giftedness. The 15 characteristics on the rating scale are traits that have been documented in a number of research studies as characteristics of giftedness. Think about the students in your class and the degree to which they exhibit behaviors that match characteristics of giftedness. Please take time to consider each of your students as you complete the rating scale. By focusing on a profile of each child's strengths, you will be more empowered to work with everyone's potential.

(Signature of Gifted Resource Teacher)	(Date)

DoDEA Form 2590.2-G-F4 (FRONT), January 2006

DoDEA Gifted Rating Scale (6–8)

- Consider students in your class who come to mind when you think of giftedness. Do not hesitate to list a student.
- For each student you select, rate each characteristic on a 1–4 scale. Use the rating scale descriptors provided to select a rating.
- If another student comes to mind during this time, include that child on your list. You may complete a rating scale on an individual child at any time.
- Submit your ratings to the chairperson of the Gifted Review Committee.

1 = Typical for grade/age		3 = Quite advanced for grade/age	
2 = A	Above average for grade/age	bove average for grade/age 4 = Remarkable for grade/age (1 in 50)	
		Rating	Comments
1.	Thinks abstractly, generalizes		
2.	Enjoys intellectual activity		
3.	Can persuade others		
4.	Shows power of concentration		
5.	Has storehouse of knowledge		
6.	Is intense, goal-directed		
7.	Experiments, explores		
8.	Exhibits sensitivity		
9.	Has many and/or intense interests		
10.	Adapts to new situations		
11.	Exhibits expertise in one or more areas		
12.	Displays subtle humor		
13.	Is expressive with words, numbers, symbols		
14.	Sees and solves problems		
15.	Invents, creates		
	TOTAL		
STU	TDENT	GRADE	

STUDENT	GRADE
EDUCATOR	DATE

DoDEA Form 2590.2-G-F4 (BACK), January 2006

DoDEA Gifted Rating Scale (9–12) Please read prior to rating any students.

Dear Educator,

Gifted high school students are uniquely poised to take advantage of academic offerings, college and career counseling, and leadership opportunities. Identification of students for gifted program services often becomes a function of self-referral at this level. Students request advanced courses and other opportunities that match their potential and performance. However, some gifted students have never been identified for services and may benefit from recognition by a knowing educator. Students who exhibit gifted characteristics should be identified and counseled into appropriate courses, mentoring, counseling, and other experiences that match their needs.

Although most high school students are identified for gifted program services because of past participation or academic records, some may be located through a current analysis of behaviors within and outside the classroom. Some remarkable individuals have not yet participated in advanced curricular experiences. Some have been overlooked because their strengths and learning patterns show up in extracurricular activities or in behaviors that may seem less than appropriate in the classroom. They may question teachers and challenge their opinions. They may exhibit extreme political or social positions. Some may be overly focused on success and perfectionism. Gifted adolescents may be compliant or forceful, but the more important thing to consider is what they are revealing about their capabilities for deep, rich, and complex thought. If not identified, their need for challenges and their social and emotional vulnerabilities may be compromised. This is particularly true for youngsters with strong potential who are not finding correlating success in academic work. Although many gifted students exhibit strong academic performance, this is not always the case. Likewise, many bright, high-achieving students who are successful because of hard work and strong support systems do not require differentiation. Gifted program services are not a reward for good work and good behavior. Rather, the gifted program provides support and challenges for highly capable students whose needs are beyond the standard curriculum.

You play an important role in the identification of students who may have exceptional abilities. As a trained observer, you have significant information about the students in your classes. The High School Rating Scale is an instrument designed to help you notice students in your classes who may be exhibiting behaviors indicative of giftedness. The 15 characteristics on the rating scale are traits that have been documented in a number of research studies as characteristics of giftedness. Think about your students and the degree to which they exhibit behaviors that match characteristics of giftedness. Please take time to consider each of your students as you complete the rating scale. By focusing on a profile of each child's strengths, you will be more empowered to work with everyone's potential.

(Signature of Gifted Education Program Designee) (Date)

DoDEA Form 2590.2-G-F5 (FRONT), January 2006

DoDEA Gifted Rating Scale (9–12)

- Use this form to nominate students for gifted education services.
- For each student on your list, rate each characteristic on a 1–4 scale. Use the rating scale descriptors provided to select a rating.
- You may complete a rating scale on an individual student at any time.

1 = Typical for grade/age		3 = Quite advanced for grade/age	
2 = Above average for grade/age		4 = Remarkable for grade/age (1 in 50)	
		Rating	Comment
1.	Demonstrates insight		
2.	Thrives on intellectual activity		
3.	Is persuasive; can influence others		
4.	Sustains concentration		
5.	Is widely informed		
6.	Enjoys interactions with adults		
7.	Experiments, explores, pursues ideas		
8.	Is concerned with justice, fairness		
9.	Has multiple and/or extended interests		
10.	Is self-motivated, goal-oriented, persistent		
11.	Exhibits expertise in one or more areas		
12.	Displays mature sense of humor		
13.	Uses subtleties of words, numbers, or symbols		
14.	Is resourceful, flexible		
15.	Is original, unconventional, and imaginative		
	TOTAL		
STUDENT		GRADE	
EDU	UCATOR	DATE	

DoDEA Form 2590.2-G-F5 (BACK), January 2006

DoDEA Gifted Education Parent Rating Scale (K–1)

Stud	lent	M	F
Gra	de School	Date of Birth	
Pare	ent or guardian (Please print)		
of the	se consider each of the 15 characteristics in this rating e characteristics are fairly typical of children this age. kly and all of them exhibit curiosity. What you are ask as different from the norm. To help you with this task,	For example, all young childrented to do is consider the degree to	n learn many things which your child
2 = N $3 = N$	My child acts/reacts in this area like a typical child of this age. My child seems above average for his/her age. My child seems quite advanced in this area compared to other My child's behavior seems extremely advanced in this area was	er children of this age.	his ogo
4 – IV	Ty child's behavior seems extremely advanced in this area v	viien compared to other children of t	Rating
1.	Learns things quickly		6
2.	Remembers things easily		
3.	Seems mature for his/her age		
4.	Uses a large vocabulary		
5.	Reads independently		
6.	Prefers older playmates		
7.	Enjoys experimenting and exploring		
8.	Is sensitive		
9.	Enjoys puzzles, mazes		
10.	Has a high energy level		
11.	Asks many questions		
12.	Conveys and picks up on humor well		
13.	Has a long attention span for certain things		
14.	Has many interests		
15.	Has creative ideas		
	TOTAL		
Thank you for completing this rating scale. Please add comments related to any of the characteristics your child exhibits. Examples of specific behaviors would be especially helpful. Comments: (Continue on reverse side)			
	(Signature of parent/guardian)	(Dat	e)
DoDl	EA Form 2590.2-G-F6, January 2006		

DoDEA Gifted Education Parent Rating Scale (2–6)

Stud	lent	F
Gra	de School	Date of Birth
Plea of the quick seem	ent or guardian (Please print) se consider each of the 15 characteristics in this rating scale in relate characteristics are fairly typical of children this age. For example the style and all of them exhibit curiosity. What you are asked to do is cost of different from the norm. To help you with this task, a rating scale	e, most children learn many things nsider the degree to which your child
2 = N $3 = N$	My child acts/reacts in this area like a typical child of this age. My child seems above average for his/her age. My child seems quite advanced in this area compared to other children of the child's behavior seems extremely advanced in this area when compared	
7 - IV	child's behavior seems extremely advanced in this area when compared	Rating
1.	Learns things quickly	
2.	Enjoys intellectual activity	
3.	Uses precise words and sophisticated language	
4.	Concentrates on things of interest for extended time periods	
5.	Has a storehouse of general knowledge	
6.	Seeks conversations with adults on topics of special interest	
7.	Experiments and explores	
8.	Is sensitive	
9.	Has many and/or intense interests	
10.	Has a high energy level	
11.	Asks many questions	
12.	Displays a sense of humor	
13.	Is expressive with words, symbols, and/or numbers	
14.	Sees and solves problems.	
15.	Has creative and inventive ideas	
	TOTAL	
Thank you for completing this rating scale. Please add comments related to any of the characteristics your child exhibits. Examples of specific behaviors would be especially helpful. Comments: (Continue on reverse side)		
-	(Signature of parent/guardian)	(Date)
DoD1	EA Form 2590.2-G-F7, January 2006	

DoDEA Gifted Education Parent Rating Scale (6–8)

Stud	lent	F
Grae	deSchool	_ Date of Birth
Pare	ent or guardian (Please print)	
of the quick seem. 1 = N. 2 = N.	se consider each of the 15 characteristics in this rating scale in relate characteristics are fairly typical of children this age. For example, and all of them exhibit curiosity. What you are asked to do is considerent from the norm. To help you with this task, a rating scale by son/daughter acts/reacts in this area like a typical student of this age. By son/daughter seems above average for his/her age.	le, most children learn many things onsider the degree to which your child e of 1–4 has been provided.
	Iy son/daughter seems quite advanced in this area compared to other stud Iy son's/daughter's behavior seems extremely advanced in this area comp	
	, and the second	Rating
1.	Thinks abstractly, generalizes	-
2.	Enjoys intellectual activity	
3.	Can persuade others	
4.	Shows power of concentration	
5.	Has storehouse of knowledge	
6.	Is intense, goal-directed	
7.	Experiments, explores	
8.	Exhibits sensitivity	
9.	Has many and/or intense interests	
10.	Adapts to new situations	
11.	Exhibits expertise in one or more areas	
12.	Displays subtle humor	
13.	Is expressive with words, numbers, symbols	
14.	Sees and solves problems	
15.	Invents and creates	
	TOTAL	
Thank you for completing this rating scale. On the reverse side, please add comments related to any of the characteristics your student exhibits. Examples of specific behaviors will be especially helpful.		
	(Signature of parent/guardian)	(Date)

DoDEA Form 2590.2-G-F8, January 2006

DoDEA Gifted Education Parent Rating Scale (9–12)

Stud	ent	_ M	F
Gra	deSchoolDate of	Birth	
Pare	ent or guardian (Please print)		
of the	se consider each of the 15 characteristics in this rating scale in relation to you characteristics are fairly typical of children this age. For example, most children this age is given and all of them exhibit curiosity. What you are asked to do is consider the stifferent from the norm. To help you with this task, a rating scale of 1–4 his	hildren led e degree t	ırn many things o which your child
2 = M $3 = M$	Ty son/daughter acts/reacts in this area like a typical student of this age. Ty son/daughter seems above average for his/her age. Ty son/daughter seems quite advanced in this area compared to other students of this ty son's/daughter's behavior seems extremely advanced in this area compared to other		of this are
4 – IV.	y son s/daughter's behavior seems extremely advanced in this area compared to our	lei students	Rating
1.	Demonstrates insight		Rating
2.	Thrives on intellectual activity		
3.	Is persuasive; can influence others		
4.	Sustains concentration		
5.	Is widely informed		
6.	Seeks interactions with adults knowledgeable in a particular field		
7.	Experiments, explores, pursues ideas		
8.	Is concerned with justice, fairness		
9.	Has multiple and/or extended interests		
10.	Is self-motivated, goal-oriented, and persistent		
11.	Exhibits expertise in one or more areas		
12.	Displays mature sense of humor		
13.	Uses subtleties of words, numbers, or symbols		
14.	Is resourceful, flexible		
15.	Is original, unconventional, and imaginative		
	TOTAL		
	nk you for completing this rating scale. On the reverse side, please of the characteristics your student exhibits. Examples of specific be ful.		
	(Signature of parent/guardian)		(Date)

DoDEA Form 2590.2-G-F9, January 2006

DoDEA Gifted Education Student Self-Rating Scale

Name of Student (Print)				
Gra	de School	Date of Birth		
	se use the numbers in the rating scale to rate the overall level of y emplishments, and activity related to each statement.	your personal commitment,		
$ 1 = A \\ 2 = C \\ 3 = S $	nis statement, the overall level of my commitment, accomplishments, and active bout the same as other students my age. Greater than most students my age. ignificantly greater than most students my age. Quite exceptional for students my age.	ity is		
		Rating		
1.	I enjoy learning new things.			
2.	I spend a great deal of time on areas of study that intrigue me.			
3.	I find it easy to influence others.			
4.	I know quite a bit about quite a lot of things.			
5.	I want to work with professional adults in my areas of interest.			
6.	I am concerned about fairness and justice for others.			
7.	I like to experiment and pursue new ideas.			
8.	I am self-motivated and persistent in pursuing my goals.			
9.	I have strong interests in certain areas.			
10.	I enjoy using my imagination.			
11.	I like to figure out solutions to problems.			
12.	I enjoy expressing my ideas in words, numbers, or symbols.			
13.	I am resourceful and flexible in my thinking.			
14.	I understand new concepts and make connections easily.			
15.	I am creative.			
	TOTAL			
	nk you for completing this rating scale. You may write on the bormation about yourself.	ack of this sheet to share other		
	(Signature of student)	(Date)		

DoDEA Form 2590.2-G-F10, January 2006

Gifted Education Descriptor Bank This sheet should accompany the rating scales.

4	Remarkable	Exemplary	
	Rare	Superb	
	One of a kind	Expert	
	Extraordinary	Extremely advanced	
	Phenomenal	Distinctive	
	Distinguished	World class	
	Exquisite	Superior	
3	Developmentally advanced	Accomplished	
	Excellent	Polished	
	Advanced	Masterful	
	Innovative	Outstanding	
	Exceeds standards	-	
	Exceeds standards		

2	Proficient Skilled Well done Meets standards	Qualified Solid Competent

1	Developing Satisfactory Progressing	Presentable Suitable	
---	---	-------------------------	--

DoDEA Form 2590.2-G-F11, January 2006

Gifted Education Assessment Guide

This sheet should accompany the rating scales.

Rating	Descriptors	
4	Remarkable Extraordinary	The student demonstrates knowledge, skills, abilities, or performance remarkable for this age or experiential background.
3	Accomplished Advanced	The student demonstrates knowledge, skills, abilities, or performance advanced for this age or experiential background.
2	Proficient High Quality	The student demonstrates knowledge, skills, abilities, or performance of high quality for this age or experiential background.
1	Expected Satisfactory	The student demonstrates knowledge, skills, abilities, or performance expected for this age or experiential background.

DoDEA Form 2590.2-G-F12, January 2006

Quality of Student Work

This sheet should accompany the rating scales.

PRODUCT QUALITY

- 4 Professional
- 3 Polished
- 2 Crafted
- 1 Presentable

DEGREE OF KNOWLEDGE

- 4 Deep Abstract
 - Insightful
- Focused Focused
 - Precise Clear
- 2 Accurate
 - Relevant
- 1 Limited
 - Some inaccuracies

LEVEL OF INDEPENDENCE

- 4 The student initiated the task.
- The student completed an open-ended requirement.
- 2 The student selected components of a task from options provided.
- 1 The student completed a task as defined by the teacher.

DoDEA Form 2590.2-G-F13, January 2006

DoDEA Gifted Education Referral through Test Scores (Screening)

This form may be used by educators as needed or requested.

Teacher	School
School Year	

Date	Student	Grade	Test	Total Score

Please submit to the chairperson of the Gifted Review Committee whenever you receive standardized test data indicating high performance by any of your students:

- TerraNova total battery at or above the 97th percentile
- Other standardized total test scores at or above the 97th percentile (include test name)

DoDEA Form 2590.2-G-F14, January 2006

DoDEA Gifted Education Referral through Nomination

This form may be used by educators as needed or requested.

Teacher	School
School Year	

Date	Student	Grade	Nominated By	Rating Scale Totals*

^{*}Please attach rating scales and narratives for each student nominated. List scores for each rating scale completed.

DoDEA Form 2590.2-G-F15, January 2006

DoDEA Gifted Education Referral through Transfer Records

This form may be used by educators as needed or requested.

Teacher	School
School Year	

Date	Student	Grade	Last School	Services

Submit a copy of this form to the chairperson of the Gifted Review Committee as soon as a student transfers to your class and has documentation of prior gifted education service.

DoDEA Form 2590.2-G-F16, January 2006

DoDEA Gifted Education Eligibility Status Record

To be completed and maintained in cumulative folder for all students referred for gifted education.

Student's Name ______Date of Birth _____

School	School	Referred	Statu	s Services if eligible only		
Year		By		(Use letters at bottom of form)		
		•				
Referral Codes: Screening = S Parent/guardian = P Educator = E Self = SR Transfer Records = T						
Status Codes: Monitored = M Eligible = E			$ible = \mathbf{E}$	Ineligible = \mathbf{I} Withdrawn by Parent = \mathbf{W}		
SMS Codes for Services:						
A. Additional Opportunities				G. Interdisciplinary Course		
B. Advanced Section of Course				H. Resource Class		
C. AP/Honors Courses				I. Regular Class with Cluster Group		
				J. Regular Class with Content Acceleration		
E. Grade Acceleration				K. Regular Class with Differentiation		
F. Individualized Services						

Multiple services are expected. All codes should be accompanied by a date. Any status change should be accompanied by the date of change.

DoDEA Form 2590.2-G-F17 (FRONT), January 2006

DoDEA Gifted Education Profile of StrengthsProvide scores and/or ratings for each area where information is available.

Student's Name	Date of Birth				
DATE of Review					
School					
Grade					
Available Data					
Parent Rating Scale /60					
Student Rating Scale /60					
Average Score on Two or More					
Teacher Rating Scales /60					
TerraNova Total Battery					
Terra Nova Subsets:					
Reading					
Language					
Mathematics					
Science					
Social Studies					
Achievement Test* -					
specify percentile					
Ability Test Percentile* -					
specify percentile					
Other Assessment* -					
specify percentile					
Gifted Review Committee R	Ratings at In	itial Referral	4 (remarkable)	- 1(expected)	
	Rating	Comments	3		
Observations Rating					
Interview Rating					
Performances Rating					
Accomplishments Rating					
Academic Grades Rating					
Portfolio Rating					
*Specify test administered; use ful	l name of test.				
Comments on initial eligibility d	ecision:				
Date:					

DoDEA Form 2590.2-G-F17 (BACK), January 2006

DoDEA Gifted Education Gifted Review Committee Eligibility Decisions

School	Date of Committee Meeting			
Principal's				
Signature				
Chairperson's				
Signature				

Student	Grade	Teacher		Decision		Services (Use code	
						letters from below)	
Referral Codes: Scree	ning = S P	arent/guardian = 1	P Ed	$ucator = \mathbf{E}$	$Self = \mathbf{SR}$	Transfer Records = \mathbf{T}	
Status Codes: Monitored = \mathbf{M} Eligible = \mathbf{E}			Ine	eligible = \mathbf{I}	Withdra	wn by Parent = \mathbf{W}	
SMS Codes for Services:							
A. Additional Opportunities				G. Interdisciplinary Course			
B. Advanced Section of Course				H. Resource Class			
C. AP/Honors Courses				I. Regular Class with Cluster Group			
D. Grade Acceleration in Content Area				J. Regular Class with Content Acceleration			
E. Grade Acceleration				K. Regular Class with Differentiation			
F. Individualized Services							

Multiple services are expected. All codes should be accompanied by a date. Any status change should be accompanied by the date of change.

DoDEA Form 2590.2-G-F18, January 2006

(Parent Letter—Eligible)

(SCHOOL LETTERHEAD)

Dear

The Gifted Review Committee has completed a review of your child's eligibility for gifted education services. The process included an overall assessment of available information about the potential and performance of (Name). The committee has determined that your child is eligible for gifted program services.

The services available for (Name) are (specify).

At the end of the school year, the committee will review (Name)'s progress to recommend appropriate services for the following school year.

Please sign below to give your permission for (Name) to receive the services outlined above. If you would like to discuss the results of the committee's review and/or the services to be provided, please call the school to schedule a time to speak with (Name), chairperson of the Gifted Review Committee.

Sincerely,	
Principal	Date
I give permission for gifted edu I do not give permission for gifted	·
Signed:	Relationship:
	ithin five days and keep one copy for your records.

Services will continue unless student is formally withdrawn from options or program.

DoDEA Form 2590.2-G-F19, January 2006

Parent letter—Ineligible)
(SCHOOL LETTERHEAD)
Dear
The Gifted Review Committee has completed its consideration of (Name)'s eligibility for gifted education services. The review process included an overall assessment of available information about the potential and performance of your child. At this time, the committee does not find your child eligible for gifted program services.
The committee recognized that (Name) exhibits strengths that should be addressed in the general education program. The assessment information used by the Gifted Review Committee will be shared with your child's counselor and teachers, so that they may become more aware of (Name)'s advanced areas and work to encourage (her, him) to take advantage of classroom and school-wide enrichment opportunities.
If you would like to discuss the results of the committee's review, please call the school to schedule a time to speak with (Name), chairperson of the Gifted Review Committee.
Sincerely,
Principal Date

DoDEA Form 2590.2-G-F20, January 2006

(Parent letter—Monitored)
(SCHOOL LETTERHEAD)
Dear
The Gifted Review Committee has completed its consideration of (Name)'s eligibility for gifted education services. The review process included an overall assessment of available information about the potential and performance of your child. At this time, the committee does not find your child eligible for gifted program services. However, because your child does exhibit significant strengths, the committee has asked that (Name)'s progress be monitored over the next semester. The committee will revisit (Name)'s candidacy for gifted education services in the future.
The committee recognized that (Name)'s strengths should be addressed in the general education program. The assessment information used by the Gifted Review Committee will be shared with your child's counselor and teachers, so that they may become more aware of (Name)'s advanced areas and work to encourage (her, him) to take advantage of classroom and school-wide enrichment opportunities.
If you would like to discuss the results of the committee's review, please call the school to schedule a time to speak with (Name), chairperson of the Gifted Review Committee.
Sincerely,
Principal Date

DoDEA Form 2590.2-G-F21, January 2006

GIFTED REVIEW COMMITTEE 1.4

Steps in the Eligibility Review Process

Assessment Strategies and Data Collection

GIFTED REVIEW COMMITTEE

Steps in the Eligibility Review Process

- 1. Receive referrals through screening, nominations, and transfer records. Each referral should include a gifted rating scale and a narrative.
- 2. Request parent/guardian permission for each student to be assessed by the committee. Include a rating scale for parent/guardian to complete.
- 3. Recommend specific gifted education services for students who transfer from another DoDEA school with eligibility for service.
- 4. Review folders on referred students as received or at least quarterly. Use the assessment tools to assist in decision making.
- 5. Make committee decisions regarding monitored, eligibility, or ineligibility status for each referred student.
- 6. Notify parent/guardian of decision and collect appropriate signatures for initiation of services.
- 7. On a semester basis, review the progress of monitored students and clarify eligibility status.
- 8. Maintain Eligibility Status Record for each referred student.
- 9. Provide a list of referred students' status to office for data entry.

Assessment Strategies and Data Collection

Products Checklists

Concept Mapping Cumulative Records

Diagnostic Testing Exhibits

Experiments Grades

Group Activities Independent Activities

Interviews Journals

K-W-L Chart Listening

Observations Performance Tasks

Performances Portfolios

Presentations Project Review

Questioning Rating Scales

Records Retesting

Self-assessment Tests

Work Samples Writing Assessments

INFORMATION SHEETS ON IDENTIFICATION

1.5

A Parent's Guide to Identification of Gifted Students

Questions and Answers for School Administrators

DoDEA Information Sheet for Superintendents

DoDEA Information Sheet for Principals

DoDEA Information Sheet for Counselors

DoDEA Information Sheet for Teachers

DoDEA Gifted Education A Parent's Guide to Identification of Gifted Students

Why do the DoDEA schools provide gifted education services?

The Department of Defense Education Activity (DoDEA) provides education to the children of eligible military and civilian family members, from preschool through grade 12, at sites in the United States and overseas. Our commitment is to offer an educational program in which students may grow according to their promise. Some students require gifted education services to optimize their potential. Members of the school community can work together to find students who may require such services.

How do people in the school community recognize students who may need gifted program services?

Parents often become aware of unusual behaviors in their children, some of them indicative of giftedness. A parent/guardian may refer his or her child for committee review. This request should be made to the child's classroom teacher or counselor.

Teachers and other professionals in the school see signs of exceptional performance in everyday school activities, some of them indicative of giftedness. School staff members may refer individual students. Students indicate their strengths through daily activities or test performance. Test scores, grades, and rating scales are also used to find likely program candidates.

Which students at our school should be considered for gifted program services?

Students who are recognized as demonstrating intellectual strengths that are highly unusual for their age or grade are referred to the school's Gifted Review Committee. Referrals can be made by parents, teachers, other school professionals, or the students themselves. The school Gifted Review Committee looks for students with high potential and unusual performance.

What things are considered when committee members review a student's potential and achievement?

The Gifted Review Committee considers all available information on students who are referred. Assessment data includes rating scales, observations, portfolio of student work, grades, test scores, and anecdotal information. Parents/guardians are asked to give permission for the review of information about their son or daughter as a potential candidate for gifted education services.

How do school personnel determine that a student is eligible for gifted program services?

Students who are found eligible for gifted program services have profiles that indicate potential and/or performance at the highest levels. A general guideline is performance and/or potential within the top 3 to 5 percent of our student population for any particular facet of intelligence. This means that a student's potential and/or performances are rather remarkable for that age or grade.

The school committee members review all available information on each student and recommend eligibility for those students who present extreme profiles of strength in intellectual/academic areas. No specific score or set of scores can validate eligibility for gifted program services. Students demonstrate their abilities in a wide variety of ways. It is the quality, intensity, and pattern of strengths that a student displays that provide the identification committee with the information necessary to significantly modify the regular education program for a child.

What happens for students who have been in a gifted program in another school?

Students coming from another DoDEA school are automatically found eligible for gifted program services if they were eligible at their previous school. Students coming from a public or private school outside of DoDEA are referred to the Gifted Review Committee for a determination of eligibility. Parents should provide information related to the gifted services the child received and the child's profile of strengths used for identification at the previous school.

What are the steps in the identification process?

There are four steps in the identification process. First, students are referred to the Gifted Review Committee by a parent, teacher, or someone who knows the student well. Some students are referred as the result of very high test scores; others are referred through nomination or prior participation. Second, parent/guardian permission is sought for the collection of information about a student's strengths, for any recommended testing, and for a committee review. The chairperson of the committee prepares a profile folder containing all available information about a student's strengths. Third, the committee reviews each student's profile and determines whether or not a child is eligible for gifted education services. Fourth, the committee recommends services for identified students. Parents are notified whether or not their son or daughter is eligible for services. Parents/guardians may accept or decline services for identified students.

What about students who are not found eligible for gifted services? Does this mean that they are not gifted?

Intelligence is multifaceted, and every child is quite remarkable in certain ways. All students benefit from enriching activities and educational experiences that recognize their strengths. When a student is found ineligible for gifted program services, it means that the student's strengths can be accommodated within the regular school program without extraordinary measures of differentiation.

School staff members recognize that classroom experiences and school activities must offer an array of opportunities for students to allow every child to reach for high standards and to participate in daily challenges. Each school offers multiple ways of enriching learning activities, both within and outside the classroom. Ask the child's principal and teachers about the variety of options available at his/her school.

Questions and Answers for School Administrators Regarding Regulation 2590.1 — Programs for Gifted Students

What is the purpose of regulation 2590.1?

The regulation cancels DS Manual 2590.2, Schoolwide Enrichment Guide. It establishes uniform policies and assigns responsibilities for the development and delivery of educational services for students identified as eligible in the DoDEA schools.

How does the regulation define giftedness?

The regulation uses the federal definition of giftedness as a descriptor for those students with outstanding talent who perform or show the potential for performing at remarkably high levels of accomplishment when compared with others of their age, experience, or environment.

What does the regulation require?

The regulation specifies that identified students shall experience a program that assesses their exceptional abilities and offers appropriately differentiated learning experiences.

How is the regulation being implemented?

A supporting procedural program guide, DoDEA Program Guide 2590.2, *Gifted Education Program Guide, Section I: Identification, and Section II: Services*, guides directors, superintendents, and school principals in the administration of the program. The procedural Program Guide specifies steps in the identification process, guidelines for the local school Gifted Review Committee, and tools for assessment, determination of eligibility, and record keeping.

Who can provide assistance in implementing new identification procedures?

Help is available in your area and at Headquarters.

DDESS http://www.ddess.org
Europe http://www.eu.dodea.edu
Pacific http://www.pac.dodea.edu
Headquarters http://www.dodea.edu

What is the requirement regarding programming for eligible students?

Regulation 2590.1 specifies that each school in the district offers eligible students appropriate education opportunities. Schools must provide varied and challenging learning opportunities matched to the needs and talents of these learners. Differentiated learning experiences adjust content, strategies, and expectations of student performance.

What are the first steps for school administrators in implementing regulation 2590.1?

School administrators should familiarize themselves with the regulation and its accompanying program guide. Principals should appoint a standing Gifted Review Committee. Committee members should participate in staff development opportunities so that they will be prepared to implement procedures. An information session or distribution of information materials to school registrars, counselors, and classroom teachers should be completed. Local schools should provide parents with information about gifted education services.

DoDEA Information Sheet for Superintendents DoDEA Gifted Education

- 1. DoDEA Regulation 2590.1 (Programs for Gifted Students) establishes a plan to ensure that each school provides eligible students educational opportunities matched to their strengths.
- 2. DoDEA Program Guide 2590.2, *Gifted Education, Section I: Identification and Section II: Services* is available for procedural guidance.
- 3. Eligible students are defined as those who exhibit high performance and/or capability, generally representing approximately 3 to 5 percent of the population. Students may exhibit giftedness in one or more areas. Eligible students will be provided differentiation in academic areas as well as social and emotional support.
- 4. Students may be referred to the Gifted Review Committee through high test scores, or through nomination by a teacher, parent, other educator, or by the students themselves.
- 5. A local school identification committee (Gifted Review Committee) considers multiple measures on each referred student to determine student eligibility for services.
- 6. A student currently eligible in any DoDEA school automatically retains eligibility when transferring to another DoDEA school.
- 7. A parent or guardian of a student found ineligible for gifted education services may appeal the committee decision in writing to the school principal. The principal's decision will be rendered within 14 school days of parent or guardian appeal. Standard administrative appeal procedures are used when required.
- 8. Help is available in your area and at Headquarters.

DDESS http://www.ddess.org
Europe http://www.eu.dodea.edu
Pacific http://www.pac.dodea.edu
Headquarters http://www.dodea.edu

DoDEA Information Sheet for Principals DoDEA Gifted Education

- 1. DoDEA Regulation 2590.1 (Programs for Gifted Students) establishes a plan to ensure that each school provides eligible students with appropriate educational opportunities matched to their strengths.
- 2. DoDEA Program Guide 2590.2, *Gifted Education, Section I: Identification and Section II: Services* is available for procedural guidance.
- 3. Eligible students are defined as those who exhibit extremely high performance and/or capability (3 to 5 percent of population). Students, identified through multiple measures, are provided differentiation in academic areas as well as social and emotional support.
- 4. Schools must have a standing identification committee (Gifted Review Committee) consisting of at least three members (administrator or designee, educator with expertise in gifted education, counselor or someone with knowledge of unique social and emotional needs of gifted students). The identification committee reviews a profile folder documenting a referred student's strengths. No single score or matrix total may define a student's eligibility.
- 5. All students found through the screening process and all others nominated directly by teachers, parents, or through self-referral are referred to the Gifted Review Committee.
- 6. A local school identification committee (Gifted Review Committee) considers multiple measures on each referred student to determine student eligibility for services. Student progress is reviewed every year.
- 7. A parent or guardian of a student found ineligible for gifted education services may appeal the committee decision in writing to the school principal. The principal's decision will be rendered within 14 school days of parent or guardian appeal. Standard administrative appeal procedures are used when required.
- 8. A student currently eligible in any DoDEA school is automatically eligible for gifted education services when transferring between DoDEA schools.

DoDEA Information Sheet for Teachers DoDEA Gifted Education

- 1. DoDEA Regulation 2590.1 (Programs for Gifted Students) establishes a plan to ensure that each school provides eligible students appropriate educational opportunities matched to their strengths.
- 2. DoDEA Program Guide 2590.2, *Gifted Education, Section I: Identification and Section II: Services* is available for procedural guidance.
- 3. Eligible students are defined as those who exhibit extremely high performance and/or capability (3 to 5 percent of population). Students, identified through multiple measures, are provided differentiation in academic areas as well as social and emotional support.
- 4. Students with high scores on the TerraNova will be automatically referred to the Gifted Review Committee.
- 5. Other students who appear to have high potential and/or performance may be referred to the Gifted Review Committee at any time by teachers, parents, other educators, or students themselves. A rating scale and a narrative are completed for each referred student.
- 6. A student currently eligible in any DoDEA school is automatically eligible for gifted education services when transferring between DoDEA schools.
- 7. The Gifted Review Committee will determine each student's eligibility status. After reviewing a folder outlining the student's strengths, the committee will determine if a student will be eligible for services, ineligible for services, or monitored until a decision can be made. Multiple measures must be used in the identification process.
- 8. Student progress is reviewed annually.

DoDEA Information Sheet for Counselors **DoDEA Gifted Education**

- 1. DoDEA Regulation 2590.1 (Programs for Gifted Students) establishes a plan to ensure that each school provides eligible students appropriate educational opportunities matched to their strengths.
- 2. DoDEA Program Guide 2590.2, *Gifted Education, Section I: Identification and Section II: Services* is available for procedural guidance.
- 3. Eligible students are defined as those who exhibit extremely high performance and/or capability (3 to 5 percent of population). Students, identified through multiple measures, are provided differentiation in academic areas as well as social and emotional support.
- 4. Counselors may be asked to serve on the school's Gifted Review Committee. Using data from multiple sources, committee members determine whether referred students will be eligible for services, ineligible for services, or monitored until a decision can be made.
- 5. Students currently eligible in a DoDEA school are automatically eligible when transferring to another DoDEA school.
- 6. Identified students may be out of sync with their age peers. Emotional maturity may not match intellectual ability. Students may need help with social skills, issues of sensitivity, and the establishment of realistic expectations.
- 7. Many parents of gifted students need support in setting reasonable expectations for their children.
- 8. Gifted secondary students require academic advising, help with scheduling, and career planning that recognizes their special issues and concerns.
- 9. A partnership between teachers of the gifted, school counselors, and parents should be established to identify specific needs at each school.

DoDEA Gifted Education Philosophy and Guiding Principles

- Intelligence is multifaceted and manifested in many ways.
- Instruments used should measure diverse abilities and talents.
- Student identification should be based on valid and reliable measures.
- No single instrument or score should be used to determine eligibility.
- Assessment of students should continue over time.
- A profile of each student's strengths and areas of need should be developed and maintained.
- A knowledgeable committee should review student assessments and determine eligibility.
- Written procedures should include matters of consent, eligibility, retention, and appeals.
- Once a student has been identified as eligible, the services, not the status, may change to meet needs.

PROGRAM STANDARDS AND ONLINE RESOURCES

1.6

DoDEA Gifted Education Program Standards: Identification

Online Resources

DoDEA Gifted Education Program Standards

Identification

- 1. The identification process is clearly articulated within the school community.
- 2. Specific procedures are defined and followed for student referral, assessment, and eligibility for gifted education services.
- 3. The assessment process is equitable in providing for the following differences: culture, disabilities, ethnicity, gender, and language.
- 4. Assessment data comes from multiple sources, representing a balance of reliable and valid qualitative and quantitative measures.
- 5. No single assessment instrument or its results determines eligibility or ineligibility for gifted education services.
- 6. A local school committee reviews an assessment profile of a referred student's unique characteristics, potential, and accomplishments.
- 7. Referral of students is ongoing, and a committee review of any student may occur at any time.
- 8. Guidelines for committee decision-making regarding eligibility are clearly defined and followed.
- 9. Guidelines for continuing services as well as guidelines for parent appeals are articulated.

Online Resources

Council for Exceptional Children

http://www.CEC.sped.org/

DoDEA Curriculum Content Standards

http://www.dodea.edu/instruction/curriculum/DoDEA_Content_Stand.htm

DoDEA Gifted Education Web Site

http://www.dodea.edu/instruction/curriculum/ge/index.htm

DoDEA Regulation 2590.1

http://www.dodea.edu/foia/iod/pdf/2590_1.pdf

National Association for Gifted Children

http://www.nagc.org

Additional University Resources:

College of William and Mary Center for Gifted Education http://www.cfge.wm.edu/

National Research Center on the Gifted and Talented, University of Connecticut, Storrs http://www.gifted.uconn.edu/nrcgt.html

National Research Center on the Gifted and Talented, University of Virginia http://curry.edschool.virginia.edu/gifted/projects/NRC/home.html

Rhode Island State Advisory Committee on Gifted and Talented Education http://www.ri.net/gifted_talented/rhode.html

Section II: Services

Overview of Gifted Education Services

Students found eligible by the Gifted Review Committee for gifted education services have demonstrated areas of unusual strength. Services are provided because the identified students have a documented need for differentiation in their instructional program. This differentiation provides daily academic challenges and social-emotional support to ensure continued intellectual growth and development.

DoDEA schools determine the most effective methods to meet the needs of students identified for gifted education services. Selecting from a list of gifted education service options, schools consider their current educational resources and make choices based upon the anticipated needs of their gifted learners. No matter which choices for service delivery are made, each school has in place several different ways eligible students may receive support. Each school's Gifted Review Committee considers individual strengths in matching students to services because each student has a unique profile of strengths. Some students require more intensive services than others.

DoDEA Gifted Education Standards guide school personnel in making decisions that support the continuous growth and development of gifted learners. Standards for the identification process can be found in the Identification Guide (Gifted Education Program Guide 2590.2, Section 1, Identification). Standards for service delivery, along with curriculum and instruction, are presented in the Services Guide (Gifted Education Program Guide 2590.2, Section 2, Services) with accompanying guidance on implementation. Curriculum and content standards can be found at (http://www.dodea.edu) under the heading Standards and Curriculum.

GIFTED EDUCATION SERVICES 2.1

DoDEA Gifted Education Standards guide the decisions to be made for identified students. A provision for the delivery of services is the first step in the decision process. More important is the differentiation of curriculum and instruction that occurs within the service setting. Educators should guide students in learning and provide educational activities that keep students well connected to the DoDEA curriculum standards while offering differentiation that moves students into greater depth of content, advanced inquiry, and more challenging explorations of issues and themes. Differentiation should be understood to mean different kinds of work, not just a greater quantity of the same type of work. Daily activities should be carefully planned with these extensions in mind.

PROGRAM STANDARDS FOR SERVICE DELIVERY

- 1. A continuum of gifted education services, matched to the needs of gifted learners, is available at each school.
- 2. Different instructional arrangements are considered in determining each school's options for services.
- 3. Several service delivery options are available at each school to meet the needs of students identified for gifted education services.
- 4. Differentiated learning experiences for gifted students are designed to supplement and build upon the DoDEA curriculum content standards.
- 5. Gifted learners are included in flexible grouping arrangements that ensure the availability of intellectual peers.
- 6. Gifted learners have access to social/emotional guidance and counseling appropriate to their unique development.

SELECTION OF SERVICES FOR IDENTIFIED STUDENTS

Students identified for gifted education services should be provided with services that appropriately match their areas of strength and needs. The local school Gifted Review Committee makes recommendations for services for each eligible student. Each school provides several service delivery options. The range of program services available is defined by the options selected for each school.

Students may participate in more than one service option, depending on their individual needs. When the Gifted Review Committee has completed recommendations for an eligible student, the recommendations are presented for the approval of the principal. With principal approval, the parents/guardians of the student receive a letter indicating which services are available to the student. With parent permission, the services are begun for the eligible student. Services are provided on an ongoing basis unless the parent withdraws permission or the Gifted Review Committee seeks a reevaluation. A notation of the services provided is made on the student's Eligibility Status Record and data entry in the student information system is completed.

The following is a summary of the steps in the process of determining services for a particular student:

- 1. Gifted Review Committee makes service recommendations, selecting from the school's available program options.
- 2. The school principal reviews the recommendations of the Gifted Review Committee.
- 3. Parents are informed of available services and are requested to give permission for services.
- 4. With parent permission, services begin for an eligible student.
- 5. Services are documented on the student's Profile of Strengths and Eligibility Status Record.
- 6. Data entry of services is completed in the DoDEA student information system.

Identification Procedures and Support for Middle and High School Students

Students in secondary grades present areas of strength that are more content specific. Thus, the emphasis on the use of the identification procedures at the secondary level becomes lessened. Educators use the tools of the identification process to facilitate discussion of individual students for whom services are less evident. For most students, the match to services is within content area offerings (honors courses, AP courses) and is automatic upon course enrollment. When students seem to require more or different services, the Gifted Review Committee should use the Identification Procedures to guide discussion and recommendations for services for individual students as well as for the gifted program.

At the high school level, the Gifted Review Committee serves students more effectively when members of the committee represent different content areas and have an awareness of opportunities in the community. Discussions of a specific student should also focus on effectively matching student strengths to opportunities that may include interning, job shadowing, mentoring, participation in academic contests, competitions, and serving as school representative in community events and opportunities.

SERVICE OPTIONS

Figure 1 outlines the program service options for identified students. A description of each of the options is included following the chart. Schools select program services from the options shown in Figure 1.

Figure 1. DoDEA Gifted Education Services

Elementary School	Middle School	High School	
Regular classroom with	Regular course with	Regular course with	
differentiation of instruction	differentiation of instruction	differentiation of instruction	
Regular classroom with cluster grouping and differentiation	Regular course with cluster grouping and differentiation	Regular course with cluster grouping and differentiation	
Regular classroom with grade acceleration of specific content	Interdisciplinary course	Interdisciplinary course	
Resource sessions outside the	Grade acceleration for specific	Advanced Placement and	
classroom	content	honors courses	
Grade acceleration for specific content	Grade acceleration	Individualized services	
Grade acceleration	Individualized services	Additional opportunities	
Individualized services	Additional opportunities		
Additional opportunities			

Elementary School Options

Regular classroom with differentiation of instruction

The student receives additional academic challenges within the regular classroom and through supplemental experiences available in the school and in the community. Content, process, and products are expanded in alignment with DoDEA curriculum content standards being taught in the classroom.

The gifted education resource teacher collaborates with the regular classroom teacher to facilitate differentiation. This may include working directly with identified students and/or collaborative teaching. The resource teacher assists the regular classroom teacher with ways to differentiate academic work, including activities, resources, and assessment. This arrangement provides the opportunity for the student to experience differentiated activities directly related to the daily learning in the classroom.

Regular Classroom with Cluster Grouping and Differentiation

The student is placed in a regular classroom with one or more other students identified for gifted education services. Along with the other identified students, the student receives additional challenges within the regular classroom. Content, process, and product are expanded in alignment with the DoDEA curriculum content standards being taught in the classroom.

Clustering students facilitates teacher planning for differentiation and provides academic peers for the student. Clustering also makes scheduling any out-of-class activities for identified students easier. The gifted resource teacher collaborates with the classroom teacher in selecting ways to differentiate academic work, including activities, resources, and assessment. This may include working directly with identified students and/or cooperative teaching to ensure ongoing rigor and challenge.

Regular Classroom with Grade Acceleration of Specific Content

The student who has unusual strengths in a particular content area receives advanced instruction in the specified area(s) at another grade level. Generally such instruction occurs in a classroom at the next grade level. The student is expected to meet standards for the grade level of instruction. Differentiated instruction is provided as appropriate. The gifted education resource teacher works to assist both teachers and the student with the arrangement. This arrangement facilitates consistency in the presentation of advanced content and requires minimal additional teacher planning.

Resource Sessions outside the Classroom

The student participates in a resource class focused on interdisciplinary curriculum in support of DoDEA content standards or in instruction targeted to a specific academic area and aligned with DoDEA content standards.

The student leaves the regular classroom at a scheduled time and is taught by the gifted resource teacher. The gifted resource teacher aligns instruction in the resource setting with the individual strengths of the students and with the DoDEA curriculum standards. This arrangement provides students with extended rigorous learning experiences with academic peers and does not replace differentiated instruction in the general classroom.

Grade Acceleration

The student is advanced to and instructed at the next grade level. Instruction occurs as usual in the grade-advanced classroom. Differentiation is provided as appropriate. The gifted resource teacher monitors the progress of students who have been grade-accelerated and provides support as appropriate. Grade acceleration facilitates consistency in the presentation of advanced content and minimizes additional teacher planning.

Individualized Services

Options for all identified students include mentorships, independent study, individual guidance and counseling, and/or individualized academic challenges. The gifted resource teacher provides the service or serves as an advocate and liaison between the student and those providing service to the student, articulating the student's needs and coordinating the provision of services. Individualized services offer changes in the academic program and support specifically designed to meet the needs of an individual student.

Additional Opportunities

Curricular and cocurricular activities provide additional support for gifted learners. Such activities are often part of the enrichment opportunities offered to all students. The gifted resource teacher provides identified students with information and encouragement to facilitate their participation in activities that offer challenges beyond the standard instructional program. Such activities may include the following:

- Academic contests/competitions
- E-learning
- Interest groups and clubs
- Leadership activities

- Seminars
- Special events and opportunities
- Study groups

Middle School Options

Regular Course with Differentiation of Instruction

The student receives additional challenges within a regular academic course and through supplemental experiences available in the school and in the community. Content, process, and products are expanded in alignment with the DoDEA content curriculum standards being taught in the classroom. The gifted resource teacher collaborates with the regular classroom teacher to facilitate differentiation. This may include work with identified students and/or cooperative teaching. The resource teacher assists with ways to differentiate academic work including activities, resources, and assessment. This arrangement provides the opportunity for the student to experience differentiated activities directly related to the daily learning in the classroom.

Regular Course with Cluster Grouping and Differentiation

The student is placed in a regular class with one or more other students identified for gifted education services. Along with the other identified students, the student receives additional challenges within the regular class. Content, process, and product are expanded in alignment with the DoDEA curriculum content standards being taught in the classroom. The gifted resource teacher assists the classroom teacher in selecting ways to differentiate academic work

including activities, resources, and assessment. Clustering students facilitates teacher planning for differentiation and provides academic peers for the student.

Interdisciplinary Course

The student participates in an interdisciplinary course that supports and extends DoDEA curriculum content standards. The program of studies for the course incorporates problem-based learning, advanced content, and self-assessment. The gifted resource teacher instructs the class. This arrangement provides students with supplemental learning experiences that focus on critical and creative thinking, advanced research skills, and in-depth presentations of original findings to peers.

Grade Acceleration for Specific Content

The student is enrolled in one or more courses generally not offered at his/her particular grade level, to support highly unusual ability and achievement. The gifted resource teacher monitors the progress of students who have been accelerated and provides support as appropriate.

Grade Acceleration

The student is advanced to and instructed at the next grade level. Instruction occurs as usual for that grade with differentiation provided in specific content areas as appropriate. The gifted resource teacher monitors the progress of students who have been grade-accelerated and provides support as appropriate.

Individualized Services

Options for all identified students may include mentorships, independent study, individual guidance and counseling, and/or individualized academic challenges. The gifted resource teacher provides the service or serves as an advocate and liaison between the student and those providing service to the student, articulating the student's needs and coordinating the provision of services. Individualized services offer changes in the academic program and support specifically designed to meet the needs of an individual student.

Additional Opportunities

Curricular and cocurricular activities provide additional support for gifted learners. Such activities are often part of the enrichment opportunities offered to all students. The gifted resource teacher should provide identified students with information and encouragement to facilitate their participation in activities that may offer challenges beyond the standard instructional program. Such activities may include the following:

- Academic contests/competitions
- E-learning
- Interest groups and clubs
- Leadership activities

- Seminars
- Special events and opportunities
- Study groups

High School Options

Regular Course with Differentiation of Instruction

The student receives additional challenges within a regular academic course and through supplemental experiences available in the school and in the community. Content, process, and products are expanded in alignment with the general curriculum being taught in the classroom.

Regular Course with Cluster Grouping and Differentiation

In addition to differentiation of instruction, the student is placed in a regular course with one or more other students identified for gifted education services. Clustering students facilitates teacher planning for differentiation and provides academic peers for the student.

Interdisciplinary Course

The student is enrolled in an interdisciplinary course that supports and extends DoDEA content standards. The program of studies for the course incorporates problem-based learning, advanced content, and self-assessment. Some examples are Humanities, Model UN, and Contemporary Issues.

Advanced Placement and Honors Courses

The student is enrolled in one or more Advanced Placement and honors courses as offered. Instruction is guided by the course outlines and is differentiated in content, process, and product to meet the needs of advanced learners.

Individualized Services

Options for all identified students may include mentorships, independent study, individual guidance and counseling, and/or individualized academic challenges. Each gifted resource teacher/designated gifted educator provides the service or serves as an advocate and liaison between the student and those providing service to the student, articulating the student's needs and coordinating the provision of services. Individualized services offer changes in the academic program and support that is specifically designed to meet the needs of an individual student.

Additional Opportunities

Curricular and cocurricular activities provide additional support for gifted learners. Such activities are often part of the enrichment opportunities offered to all students. The gifted resource teacher/designated gifted educator at the school should provide identified students with information and encouragement to facilitate their participation in activities that offer challenges beyond the standard instructional program. Such activities may include the following:

- Academic contests/competitions
- Correspondence courses
- Dual enrollment
- E-learning
- Interest groups and clubs

- Leadership activities
- Seminars
- Special events and opportunities
- Study groups

GIFTED EDUCATION CURRICULUM AND INSTRUCTION 2.2

DoDEA Gifted Education Program Standards for Curriculum and Instruction

- 1. Teachers differentiate, supplement, or modify instruction based upon DoDEA curriculum content standards (http://www.dodea.edu) to ensure advanced content and process goals.
- 2. Instructional strategies facilitate the integration of content by key ideas, issues, and themes.
- 3. Students are provided opportunities for inquiry, project-based learning, problem solving, and research.
- 4. Process goals, including critical thinking, creative problem solving, ethical decision making, moral judgment, and leadership, are incorporated into curriculum differentiation.
- 5. Instructional pacing is flexible, allowing for acceleration and compression of content, as appropriate.
- 6. Gifted learners are provided alternative, challenging educational opportunities when they demonstrate proficiency in essential core curriculum concepts and skills.
- 7. Specific instructional arrangements are used to facilitate optimal learning experiences for identified students.
- 8. The unique social and emotional needs of gifted learners are strongly considered in planning for instruction.

National standards established for curriculum and instruction and program design are outlined in Figures 2 and 3.

Figure 2. Gifted Education Programming Criterion: Curriculum and Instruction

- 1. Differentiated curriculum for the gifted learner must span grades K–12.
- 2. Regular classroom curricula and instruction must be adapted, modified, or replaced to meet the unique needs of gifted learners.
- 3. Instructional pace must be flexible to allow for the accelerated learning of gifted learners as appropriate.
- 4. Educational opportunities for subject and grade skipping must be provided to gifted learners.
- 5. Learning opportunities for gifted learners must consist of continuum of differentiated curricular options, instructional approaches, and resource materials.

(National Association for Gifted Children, 1998)

Figure 3. Gifted Education Programming Criterion: Socio-Emotional Guidance and Counseling

- 1. Gifted learners must be provided with differentiated guidance efforts to meet their unique socio-emotional development.
- 2. Gifted learners must be provided with career guidance services especially designed for their unique needs.
- 3. Gifted at-risk students must be provided with guidance and counseling to help them reach their potential.
- 4. Gifted learners must be provided with affective curriculum in addition to differentiated guidance and counseling services.
- 5. Underachieving gifted learners must be served rather than omitted from differentiated services.

(National Association for Gifted Children, 1998)

Matching Differentiation to the Needs of Gifted Learners

Differentiation refers to a variety of instructional strategies used to meet the needs of students with diverse academic strengths and learning styles. Students identified for gifted education have revealed specific learning characteristics and patterns of accomplishment that should guide instructional planning. Gifted learners differ in four broad areas:

- **Precocity** Gifted learners give evidence of unusual advancement in particular areas. The learning is rapid and is often independent of formal instruction.
- **Intensity** Gifted learners show deep personal interest in some area(s). They are often motivated to pursue such interests with urgency.
- **Complexity** Gifted learners see multiple possibilities. The students grasp big ideas and see connections to other areas of study. They are particularly interested in how things connect to the real world.
- Social Factors Gifted learners are often "out of sync" with their age peers. Classmates may see them as over-controlling or manipulative. Gifted learners may demonstrate frustrations with their own uneven learning patterns as well as with the readiness of their age peers for some intellectual activities.

Strategies for differentiation matched to gifted learner differences are presented in Figure 4. Within these broad areas many options exist for modifying content, process, and product. The most important factor is the essential purpose of differentiation: to make curriculum and instruction a more effective fit for gifted learners.

Figure 4. Matching Differentiated Instruction to Student Differences

GIFTED LEARNERS	DIFFERENTIATED INSTRUCTION
Readiness (Precocity) Predisposition Competencies Connectors Developmental age/stage	Assessment Specific learning goals Advanced content, process, product Rapid pacing
Motivation (Intensity) Interest Expectations for self Relevance	Expanded resources Problem-based activities In-depth experiences Independent study Use of discussion
Learning Patterns (Complexity) Skills Style	Issues, concepts/themes Choices Multiple perspectives
Social Factors (Intellectual vs. Age/Developmental Stage) Peers School Home	Community Flexible grouping Appropriate audiences Supportive peers and adults

VanTassel-Baska, 1994. Reprinted with permission. Center for Gifted Education, The College of William & Mary

Wherever and whenever differentiation occurs in the school setting, the Gifted Differentiation Checklist shown in Figure 5 can be used to determine whether planned activities are an effective match to the overall needs of advanced learners. For any given learning activity, the educator should select the features of differentiation to be employed. When using this checklist, educators should not attempt to cover all areas.

Figure 5. Gifted Differentiation Checklist

1.	Acceleration a. Fewer tasks assigned to master standards b. Assessed earlier or prior to teaching c. Clustered by higher order thinking skills	
2.	Complexity	
	a. Used multiple higher level skills	
	b. Added more variables to studyc. Required multiple resources	
3.	Depth	
	a. Studied a concept in multiple applications	
	b. Conducted original researchc. Developed a product	
	e. Beveloped a product	
4.	. Challenge	
	a. Advanced resources employed	
	b. Sophisticated content stimuli usedc. Cross-disciplinary applications made	
	d. Reasoning made explicit	
5.	Creativity	
	a. Designed/constructed a model based on principles or criteria	
	b. Provided alternatives for tasks, products, and assessments	
	c. Emphasized oral and written communication to a real world audience	

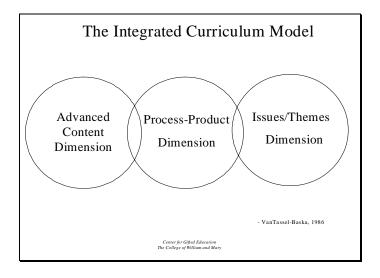
VanTassel-Baska, 1994. Reprinted with permission. Center for Gifted Education College of William & Mary

The Integrated Curriculum Model

Appropriate curricula for gifted learners have three equally important and integrated dimensions, as indicated in Figure 6 (VanTassel-Baska, et al., 1988):

- An advanced content-based mastery dimension allows gifted learners to move more rapidly through the curriculum. This dimension suggests that advanced curriculum should be made available to gifted learners when they demonstrate readiness to engage in it. Mastery of basic knowledge and skills in curriculum should allow students to move on to higher levels through the study of progressively more complex and sophisticated principles.
- A balanced process/product/research dimension encourages in-depth small-group and independent learning opportunities. This dimension calls for the engagement of gifted learners in the pursuit of real and meaningful investigations, both collaboratively and independently. Problem solving, research, and experimental design provide strong avenues for investigations that mirror real life.
- An emphasis is placed on the **exploration of issues, themes, and ideas** within and across curriculum areas. This dimension features concepts and ideas as the organizers for educational experiences developed for gifted learners. These ideas, such as systems and change, allow students to see the integrated nature of the disciplines.

Figure 6. Integrated Curriculum Model



In summary, gifted learners need a curriculum that is targeted to their strengths and needs, one that is advanced and challenging. They need a curriculum that provides opportunities for original work and investigation. Students need to study important concepts that allow connections within and across areas of study.

Differentiation in the Content Areas

Differentiation within the content areas should be guided by educational research that specifies effective methods in each discipline to challenge gifted learners. Although the disciplines have many elements of differentiation in common, research results highlight the need for gifted students to learn to think and work like writers, scientists, mathematicians, and social scientists. The "habits of mind" within each of these disciplines are critical elements of study for gifted learners.

Language Arts/Reading

Indicators of Verbal/Linguistic Giftedness:

- Early and extensive reading;
- Excellent memory for poems, lyrics, verse, tongue twisters;
- Metaphorical thinking;
- Love of words, word patterns;
- Use of language to express and appreciate complex meanings; and
- Ability to learn through verbalization.

Best Practices in Language Arts/Reading and Writing:

- Encourage extensive reading.
- Use interactive learning.
- Develop sensitivity and understanding of complex concepts and language.
- Provide instruction in strategic reading and writing.
- Inter-relate language arts tasks through use of broad themes or concepts.
- Teach critical reading and writing.
- Emphasize discussion and analysis.
- Expose students to multicultural literature.
- Provide balanced forms of discourse in the reading program.
- Provide assessment based on instructional purposes and modes.
- Encourage students to find real purposes to write.
- Promote student ownership and responsibility in writing.
- Emphasize all steps in the writing process.
- Promote writing for real audiences.
- Connect writing to all areas of the curriculum.
- Use evaluation constructively and efficiently.

(Squire, 1995; Zemelman, Daniels, & Hyde, 1998)

Mathematics

Indicators of Mathematical Giftedness:

- Unusual curiosity about numbers and mathematical information;
- Ability to understand and apply ideas quickly;
- Strong ability to see patterns and think abstractly;
- Use of flexible and creative strategies and solutions;
- Ability to transfer a mathematical concept to an unfamiliar situation;
- Use of analytical, deductive, and inductive reasoning; and
- Persistence in solving difficult and complex problems.

(Holton & Gaffney, 1994; Miller, 1990)

Best Practices in Mathematics:

- Organize content around major mathematical ideas.
- Ensure mathematical concepts are covered in depth.
- Include history of mathematical ideas, concepts, and study of mathematicians.
- Sequence materials from concrete to abstract.
- Make problem solving an integral part of the curriculum.
- Require students to communicate ideas.
- Integrate reasoning into mathematics lessons.
- Connect mathematical concepts to the real world and other areas of mathematics.
- Ask students to make conjectures and attempt to prove them.
- Illustrate "habits of mind" of mathematicians.
- Encourage divergent thinking.
- Provide students opportunities to work together and alone in solving problems.

(Johnson & Sher, 1997)

Science

Indicators of Scientific Giftedness:

- Strong curiosity about objects and environments;
- High interest in investigating scientific phenomena;
- Tendency to make observations and ask questions;
- Ability to make connections between scientific concepts and observed phenomena;
- Unusual ability to generate creative and valid explanations; and
- Interest in collecting, sorting, and classifying objects.

(Yager, 1989)

Best Practices in Science:

- Focus and support inquiries while interacting with students.
- Orchestrate discourse among students about scientific ideas.
- Challenge students to accept and share responsibility for their own learning.
- Recognize and respond to student diversity and encourage all students to participate fully in science learning.
- Encourage and model the skills of scientific inquiry, as well as the curiosity, openness to new ideas and data, and skepticism that characterize science.

(National Research Council, 1996, p. 32)

Ensure that inquiry activities involve students in

- Pondering and posing questions,
- Using tools to make and classify observations,
- Examining sources of information,
- Investigating, analyzing, forming answers, and explanations, and
- Communicating outcomes and conclusions.

(Martin, Sexton, & Gerlovich, 2002, p-8)

Social Studies

The research literature does not suggest specific "giftedness" in social studies. Students who may benefit from differentiation in social studies are those who indicate a keen interest and deep involvement in thinking about history, geography, civics, law, economics, political science, and other social studies areas. Changes in the instructional program for students identified for gifted education services should focus on developing skills that enable a person to resolve genuine problems encountered in life and to support personal contributions to our society.

Best Practices in Social Studies:

- Analyze documents of all sorts to detect bias, weigh evidence, and evaluate arguments.
- Distinguish between fact and conjecture and between the trivial and the consequential.
- View human subjects nonjudgmentally and with empathy instead of present-mindedness.
- Recognize and analyze the interplay of change and continuity.
- Recognize the complexity of causality and avoid easy generalizations and stereotypes while analyzing how change occurs.
- Recognize that not all problems have solutions.
- Understand how people and cultures differ and what they share.
- Analyze how the actions of others, past and present, influence our own lives and society.

(Sandling, M. M., 2003, p. 221)

PLANNING INSTRUCTION FOR GIFTED LEARNERS 2.3

The following considerations, related to the integrated curriculum as well as to the social and emotional support needs of gifted learners, are important in planning differentiation for gifted learners.

Curriculum Based on DoDEA Content Standards

Academic experiences should build upon the DoDEA curriculum content standards. In this way, students maintain close connections to general education instructional opportunities while being provided with challenges that ensure new learning for them every day. Close connections with the general education program also ensure that identified students will not experience gaps in their knowledge and skill development.

Assessment

Identified students should have appropriate and frequent opportunities to document their proficiency in essential curriculum concepts and skills. When they exhibit proficiency before instruction, these students should be provided with alternative learning experiences that extend their learning rather than repeat or review demonstrated knowledge or skills. Classroom assessments before instruction facilitate the process.

Fast Pace

Students identified for gifted education services should have opportunities for more rapid pace of instruction. These students usually do not require repetitious activities for deep understanding. Consequently, they are ready for faster movement through learning sequences. Compressed presentations of new learning allow time for other experiences to extend knowledge and skills rather than repetitions of the same content.

In-Depth and Interdisciplinary Explorations

Identified students should have regular opportunities for in-depth exploration of key ideas, concepts, issues, and themes related to units of study. Such explorations are often interdisciplinary in nature.

Opportunities for Advanced and Broad-Based Reading

The curriculum readability index for gifted learners should be at least one or two grade levels beyond the given designated level. Multiple in-depth readings in the given area of study should be available.

Problem-Based Learning

Identified students need opportunities to develop and practice the skills of inquiry. A focus on problem-based learning asks identified students to take risks and consider multiple possibilities for problem solutions. Problem-based learning experiences should be grounded in strong content knowledge of the problem area.

Multiple Resources and Multiple Options

Teachers should determine ways to strengthen student engagement in learning through the use of multiple options. Choices in resources, learning activities, and performance tasks that give evidence of learning allow students more control over their learning and foster independence. Many students identified for gifted education services are capable of designing their own learning tasks and demonstrating evidence of learning.

Unique Needs of Each Student

Each student identified for gifted education services has particular characteristics, potential, needs, and accomplishments. Services should be matched as closely as possible to an individual student's profile of strengths and needs.

Opportunities for Independent Learning Based on Ability and Interest

Students should be allowed to explore extensions of content-based curriculum, including independent investigations in various settings.

Support from Teachers

A common myth about gifted students is that "they can make it on their own." Students identified for gifted education services need appropriate direct instruction and support from all teachers.

Experiences with Intellectual Peers

Identified students need opportunities to work with intellectual peers some of the time. Flexible grouping arrangements within and outside the classroom can provide these opportunities.

Reasonable and Challenging Goals

Students identified for gifted education services should experience opportunities that stretch their minds without overburdening them with more work. Different, more challenging, and complex work should be the expectation for identified students. Students should be helped to set realistic goals for their progress and then to reflect on their personal growth.

Social and Emotional Support

Students identified for gifted education services often require adult support to deal with issues related to their unusual abilities and achievements. Professionals should be available to work with these students, helping them to cope with typical issues of stress, risk taking, peer relationships, goal setting, priorities, and planning for the future.

TEACHING STRATEGIES FOR DIFFERENTIATION OF INSTRUCTION 2.4

Certain teaching strategies for differentiating instruction for gifted learners are recommended. Each of these strategies is presented in greater detail following a brief overview of each one.

Overview of Differentiation Strategies

Adjusted Questioning Techniques and Higher-Order Questions. Adaptations are made to the types of questions posed to the learners based on their readiness, developmental levels, interests, and learning profiles. "Higher-order questions" are questions that require students to work out answers rather than memorize them. The teacher's goal is to help students explore possibilties, analyze information, synthesize, and make evaluations. Students are also encouraged to generate their own questions related to areas of study.

Agendas. These are personalized lists of tasks that a student must complete are prepared for a specified time. Each student may have an agenda with differing tasks.

Choice and Task Cards. Work assignments are written on cards and placed in hanging pockets or envelopes. Each student selects a card and completes that work. The teacher targets work toward student needs yet allows student choice. Task cards are another form of choice cards. Challenging, independent activities in each content area are written on cards as opportunities for independent and small-group work.

Concept Mapping. This special form of a web diagram or graphic organizer is used for exploring knowledge and gathering and sharing information. Cells contain a concept, item, or question and links. The strategy stresses the importance of prior knowledge in being able to learn about new concepts.

Curriculum Compacting. A strategy designed to allow highly capable students the opportunity to be engaged in meaningful learning. The teacher assesses all students before beginning a unit of study or development of a skill. Those who do well on the pre-assessment are provided with a framework for alternate assignments.

E-Learning. Electronic learning, or e-learning, offers a range of options for differentiated instruction that must be tailored by the teacher to meet student needs.

Entry Points. Based on the work of Howard Gardner, this strategy encourages student exploration of a topic through different avenues to match various cognitive processing strengths: narrative (presenting a story), logical-quantitative (using numbers or deduction), foundational (examining philosopy and vocabulary), aesthetic (focusing on sensory features), and experiential (hands-on).

Flexible Grouping. A strategy that helps promote learning and interpersonal communication by ensuring that student groups are structured in different ways to meet varied goals. The teacher may assign small instructional groups, or the students may choose their groups according to interest. Flexibility of grouping arrangements is an important feature of a differentiated classroom.

Graphic Organizers. This is a cognitive map in which important aspects of a concept, topic, or unit of study are identified and arranged in a visual pattern to present information, review material, integrate prior knowledge with new information, demonstrate relationships between concepts, and retrieve information related to a given topic.

Independent Study. Highly motivated, self-directed students who demonstrate interest in advanced research can benefit from guided independent study experiences. The teacher and student work together to identify topics of interest and plan a method of independent investigation that culminates in a product that demonstrates learning outcomes. Topic choices are related to the general curriculum.

Learning Centers. Different areas in the classroom are designated as centers for learning. Centers may be assigned or chosen, and students work on various differentiated tasks.

Pre-assessment. The teacher assesses the students before instruction to determine what they know. The teacher uses the results of the pre-assessment to design instruction.

Social Action Projects. Students research important social issues related to curricular areas of study and plan a course of action to help solve related problems. By engaging in such projects, students gain the knowledge, values, leadership experience, and skills necessary to participate in social change.

Socratic Dialogue. This strategy uses open-ended questioning to encourage higher-level discussion. The teacher acts as a facilitator and guides students in using critical thinking, active listening, and communication skills. The strategy is discussed more fully in the Socratic Seminar Model in this program guide.

Tiered Assignments. This strategy provides varied levels of activities and assignments to ensure that students explore and practice concepts at a level that builds on their prior knowledge and that prompts continued growth rather than repetition of prior knowledge. Diagnostic assessment needs to be the foundation of these assignments.

Figure 7. Suggested Grade Levels for Using Teaching Strategies

Grade	Suggested Strategies	
Kindergarten	Adjusted Questions Choice/Task Cards Flexible Grouping	Learning Centers Pre-assessment Tiered Assignment
Grade 1	Adjusted Questions Choice/Task Cards Flexible Grouping	Learning Centers Pre-assessment Tiered Assignment
Grades 2–3	Adjusted Questions Choice/Task Cards Curriculum Compacting Entry Points Flexible Grouping	Graphic Organizers Independent Study Learning Centers Pre-assessment Tiered Assignment
Grades 4–5	Adjusted Questions Agenda Choice/Task Cards Curriculum Compacting E-Learning Entry Points	Flexible Grouping Graphic Organizers Independent Study Learning Centers Pre-assessment Tiered Assignment
Grades 6–8	Adjusted Questions Agenda Choice/Task Cards Curriculum Compacting E-Learning Entry Points	Flexible Grouping Graphic Organizers Independent Study Learning Centers Pre-assessment Tiered Assignment
Grade 9–12	Adjusted Questions Agenda Choice/Task Cards Concept Mapping Curriculum Compacting E-Learning Entry Points Flexible Grouping	Graphic Organizers Independent Study Learning Centers Pre-assessment Social Action Projects Socratic Dialogue Tiered Assignment

Differentiation Strategies

Adjusted Questions

Adjusted questions are targeted to the readiness level, interest, or learning profile of the student, keeping in mind that questions for quality thinking involve the following:

- Knowledge (identification and recall of information)
- Comprehension (organization and selection of facts and ideas)
- Application (use of facts, rules, principles)
- Analysis (separation of a whole into component parts)
- Synthesis (combination of ideas to form a new whole)
- Evaluation (development of opinions, judgments, or decisions)

Higher-level questions ask the student to manipulate knowledge mentally to create an answer or to support an answer logically. These questions help students clarify their thinking, examine assumptions, probe reasons and evidence, identify viewpoints or perspectives, and analyze implications and consequences. The following are some examples:

CLARIFICATION

- Could you give me an example?
- Could you put that another way?
- What do you think is the main issue?
- Would you summarize in your own words?

ASSUMPTIONS

- What are you assuming?
- Is it always the case?
- Why would someone make this assumption?

REASONS AND EVIDENCE

- Why do you think that is true?
- Do you have any evidence for that?
- How could we find out whether that is true?

VIEWPOINTS OR PERSPECTIVES

- Why have you chosen this perspective?
- How would other groups/types of people respond? Why?
- What would someone who disagrees say?
- What is an alternative?

IMPLICATIONS AND CONSEQUENCES

- What would happen as a result? Why?
- What is an alternative?
- If this is the case, what must also be true?

When using higher-level questioning with students, teachers should follow these guidelines:

- Avoid questions students can answer with "yes" or "no" or any other one-word answer.
- Follow information questions with a series of higher-order questions.
- Ask only one question at a time.
- Vary the techniques used to get students to process what they have learned.
- Encourage active listening; have students paraphrase what they have heard.
- Use sufficient wait time.
- Encourage students to focus, accept, and draw each other out—to answer each other, not the teacher.
- Train students to write and ask their own questions.

Figures 8 and 9 contain examples of forms of questioning and categories of thinking that will support using quality questioning when working with students. When teachers use questioning strategies that call for higher-order thinking, students are encouraged to rethink their own approach to asking quality questions. (DoDEA Guide for Creating Conditions for Powerful Learning)

Figure 8. Questions Call for Different Types of Thinking:

not become extinct?	How did you know when you were finished? What were you trying to accomplish when you used that visual? What strategy/strategies did you use when you became confused? What questions did you ask yourself as you worked on this assignment?
What do you think will happen when we combine these two substances? Using what we have learned about aerodynamics, create a flying object out of these materials. Which of these portraits is the best example of cubism? Explain your rationale. Develop a plan for recycling at our school. How well does the Scarsdale diet meet the criteria for a balanced diet? How might the earth be different if dinosaurs had	What do these examples have in common? How did you know to use that strategy? What were the steps you used in solving the problem? What was hard/easy for you in this process? Where do you think you became stuck?
What is the capital of Argentina? Describe how Pippi Longstocking dresses. Who is the prime minister of Canada? How do you say "chair" in German? Identify the three body parts of an insect. What happens to the fluid when we begin to heat it? List the first 10 presidents of the United States.	How are the two American Indian tribes alike and different? Summarize the key points of the chapter. Put the main events in sequential order. Organize the information into a descriptive graphic organizer. Categorize the buttons. What are the similarities between the two presidential candidates' points of view? What factors in world politics might be affecting the current price of gas?

The four categories of thinking in Figure 9 can be linked to the examples above and should be referred to when constructing quality questioning and assisting students to form their own questions.

Figure 9. Questioning: Four Categories of Thinking

Accessing Information

Requires students to remember or recall information they have learned or to gather that information through a variety of resources. This information may be from prior knowledge and experiences or from knowledge gained in class.

Define	Match
Select	Recite
Name	Recall
List	Label
Observe	Locate
Identify	

Organizing Information

Requires students to take data or information and process it in order to make sense of it. This thinking often asks students to put information into a new pattern or make new connections. This thinking helps shape understanding.

Analyze	Classify
Compare	Contrast
Explain	Categorize
Group	Infer
Summarize	Restate
Defend	Paraphrase
Sequence	

Transforming Information

Requires students to take data or information and transform it into a novel or unique form. This category often requires creative and critical thinking and asks students to demonstrate understanding.

Predict	Demonstrate
Speculate	Envision
Evaluate	Generalize
Hypothesize	Imagine
Assess	Criticize
Construct	Design
Develop	Create

Metacognition

Requires students to become metacognitively aware of their thought processes. These questions, in turn, allow students to become more conscious of their strategies or steps to produce the work required and to reflect on and evaluate the productiveness of their own thinking. The goal is for them to transfer the effective steps and strategies to new situations.

(DoDEA Guide for Creating Conditions for Powerful Learning)

Additional Resource for Educators

Critical Thinking Community: http://www.criticalthinking.org

Agendas, Choice, and Task Cards

Agendas allow teachers to assign tasks in several subject areas at the same time. The teacher prepares a personalized list of tasks for each individual based on readiness, interest, and/or learning profile. Each student within the class may have a different set of tasks. Assignments can be written on a sheet that goes into a student folder (agenda) or on a checklist that directs students to select specific choice cards that have been prepared ahead of time and placed in hanging pockets or envelopes in the classroom.

Choice cards might direct students to a classroom learning center, or they might contain specific instructions and an assessment rubric linked to a current unit of study. Task cards are designed to engage students in a series of discovery tasks rather than to teach a skill or content objective directly. Various challenging, independent, content area activities are recorded on cards. The cards can be stored in a card file, placed in a learning center, or arranged in hanging files in the classroom. Task cards generally describe hands-on, minds-on activities for students to perform at varying levels of sophistication.

Application-and-analysis tasks require students to use critical-thinking skills in finding out how parts of a whole are interrelated, applying their knowledge to related situations, and building deeper understanding. Some behavioral verbs in this category are *analyze*, *apply*, *assess*, *associate*, *chart*, *collect*, *compare*, *contrast*, *discover*, *dissect*, *examine*, *explain*, *graph*, *identify*, *find relationships*, *list attributes*, *paraphrase*, *plan*, *put together*, *take apart*, and *summarize*.

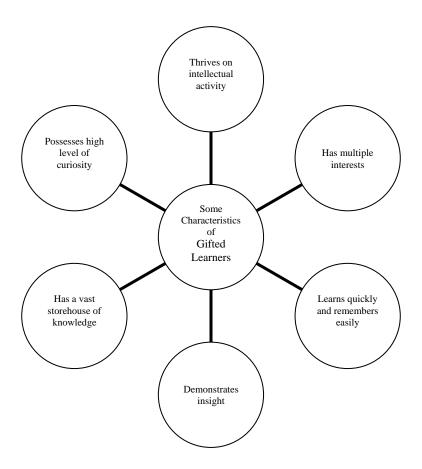
Synthesis-and-evaluation tasks require students to use divergent, dynamic thinking skills to evaluate information and respond creatively and originally to problems or scenarios. Some behavioral verbs in this category are adapt, add to, apprise, change, combine, compare, consider, construct, create, criticize, critique, debate, defend, design, develop, elaborate, evaluate, examine, forecast, formulate, generalize, generate possibilities, give an opinion, hypothesize, identify consequences, imagine, infer, invent, judge, magnify, minify, originate, plan, pose solutions, provide alternatives, rearrange, recommend, restate, role-play, select alternatives, sketch, solve, speculate, substitute, translate, value, and weigh.

Before implementing agendas, the teacher must allow enough planning time to make decisions about what tasks are relevant to curriculum objectives, establish procedures and routines with the class, and develop personalized lists for each student.

This strategy allows students to determine the order in which they will work on their own learning tasks. Agendas allow the teacher to be a facilitator who is monitoring progress, conferencing with students, and serving as a coach. It provides for flexible pacing of instruction and a variety of grouping options and fosters student responsibility for learning. It works best in a setting where longer blocks of time are available.

Concept Mapping

Concept maps are visual representations of ideas, concepts, problems, and the like. (Graphic organizers are other visual forms.) Here is an example of a concept map:



Concept mapping can be done for several purposes:

- To generate ideas (brainstorming, etc.)
- To design a complex structure (long texts, hypermedia, large Web sites, etc.)
- To communicate complex ideas
- To aid learning by explicitly integrating new and old knowledge
- To assess understanding or diagnose misunderstanding

When using concept mapping, teachers should think about the central word, concept, research question, or problem from which the map will be built. They should also consider the concepts, items, descriptive words, or telling questions that can be associated with the concept, topic, research question, or problem.

Curriculum Compacting

Compacting is a common form of instructional modification for gifted learners. It is based on the principle that students who demonstrate mastery of course content, or show that they can master course content quickly, should be given time to study material that they find more challenging and interesting (Renzulli & Reis, 1985).

The strategy requires that the teacher assess all students before beginning a unit of study or development of a skill. Students who demonstrate mastery are excused from practice activities so they can work on alternate assignments. The compacting process involves eight steps:

- 1. Determine the learning objectives for the material.
- 2. Find an appropriate way to assess those objectives.
- 3. Identify students who may have already mastered the objectives (or could master them more quickly).
- 4. Assess those students to determine their mastery level.
- 5. Streamline practice or instruction for students who demonstrate mastery of the objectives.
- 6. Provide small-group or individual instruction for students who have not yet mastered all of the objectives, but are capable of doing so more quickly than their classmates.
- 7. Offer more challenging academic alternatives based on student interest.
- 8. Maintain a record of the compacting process and instructional options provided. (Reis, Burns, & Renzulli, 1992)

Once students have selected an alternate academic focus, a written agreement or learning contract between the teacher and student can be developed that outlines what they will learn, how they will learn it, in what period of time, and how they will be evaluated.

Additional Resources for Educators

Winebrenner, Susan: http://www.ericfacility.net/ericdigests/ed372553.html

Siegle, Del: http://sp.uconn.edu/~nrcgt/news/fall99/fall996.html

Reis, Burns & Renzulli: http://www.gifted.uconn.edu/siegle/epsy373/fcompact.htm

Discussion Formats

Like adjusted questioning techniques, discussions can be used to help students use higher-order thinking skills. Various discussion formats include the following:

Debates

The Lincoln-Douglas Debate format is a one-to-one debate, in which two sides of an issue are debated. It starts with a statement of purpose/policy. The debater who agrees with the statement (the *Affirmative*) begins the debate. In many Lincoln-Douglas competitive debates, debaters do not know the statement of purpose/policy in advance. The purpose is proposed, and each presenter is given three minutes to prepare for the face-off. This style of debate focuses more on persuasion and less on evidence.

Another debate style is Oregon or formal policy debate, in which teams debate positions or plans on resolutions. This is a common form of competition debate. Evidence and logical argument are hallmarks of this style.

Additional Resource for Educators

"Debate Central" at the University of Vermont: http://debate.uvm.edu/

Literature Circles

Literary circles provide a way for small groups of students to engage in critical thinking and reflection as they read and respond to books. Literary circles guide students to deeper understanding of what they read through structured discussions and written and creative responses.

Additional Resource for Educators

http://www.literaturecircles.com

Round Robin

This technique is great for brain-storming discussions. The purpose is for students to generate as many answers or ideas as possible in a given amount of time. Students are arranged in small groups, and a problem or topic is posed. Students go around their circles, quickly sharing their responses. Students may pass if they choose. Individuals can then be selected from each group to share with the whole class the ideas presented in each circle.

E-Learning

Technology is an engaging, highly flexible medium that supports differentiated instruction. It allows students to select content according to their interests and skill levels, process information at their own pace, access a variety of multimedia elements that enhance understanding, and publish original products summarizing their learning. Students can choose to create spreadsheets, slide shows, concept maps, cartoons, interactive presentations, Web pages, electronic music, and digital videos.

Electronic learning, or e-learning, offers a range of options for differentiated instruction that may be tailored by the teacher to meet student needs or by the students themselves at upper levels. Once standards and assessment criteria have been established, the teacher and student may select from a wide variety of e-learning activities:

<u>Interpersonal Exchanges</u>. Students can use e-mail, Web conferences, newsgroups, chats, real-time text, or audio/video-teleconferencing tools to communicate with peers. Online letter writing, cooperative add-a-chapter story projects, and the sharing of artwork, photographs, and messages related to specific topics are examples of interpersonal exchanges. E-pals partnerships have many similarities to "snail mail" pen-pal projects.

<u>Global Classrooms</u>. Two or more classrooms team up to study a common topic for a specific amount of time. This strategy can be used to extend in-class learning with

interdisciplinary investigations and thematic inquiries. Teachers can find numerous global classroom projects online, or they can initiate informal partnerships with colleagues around the world via e-mail.

<u>Tele-mentoring.</u> Many universities, government agencies, and businesses sponsor mentorships like *The Electronic Emissary Project*, which has been on-line since February 1993. Based at the University of Texas at Austin, in the College of Education, the project helps teachers locate Internet account holders with subject matter expertise relevant to their curricula who are willing to volunteer some of their time to share their knowledge via e-mail. Tele-mentoring projects can be a formal arrangement or an informal communication with volunteers.

Electronic Appearances. Guest experts make special appearances for specific times on many Web sites. NASA's and the JASON Project's "Ask-the-Scientist" videoconferences are examples of this type of e-learning. Many Web sites for students offer "Ask the Expert" activities that allow students to send in questions and receive an e-mail from an expert in the particular field. Another kind of electronic appearance is an "impersonation," in which individuals might take on historical roles and respond to student questions in character.

<u>Electronic Study Trips.</u> Virtual expeditions and interactive simulations can provide highly engaging learning opportunities that extend the curriculum. Students can take a virtual reality tour of a factory, explore the circulatory system of a frog, or go through an internal combustion engine while sitting in their classrooms. The JASON Project is one example of a multidisciplinary program in which students explore various ecosystems, complete problem-solving activities, and communicate with scientists who lead expeditions around the world.

<u>Information Collection, Analysis, and Exchange.</u> Projects of this type include data gathering, electronic publishing, and pooling of data for collective analysis.

Here are some examples:

Journey North - http://www.learner.org/jnorth/index.html
Weather Watch - http://www.cyberbee.com/weatherwatch/

The Global Sun Temperature Project - http://www.k12science.org/curriculum/tempproj3/en/

<u>Information Searches.</u> These problem-solving activities can take the form of scavenger hunts with clues and competitions. They can be differentiated by readiness for learning, Internet skills, and student interest.

<u>Internet Projects.</u> Many outstanding examples of this type of e-learning are available for teachers who want to participate in a class project with options for differentiation. Students can track the migration of the monarch butterfly, measure the coming of spring as traced by tulips blooming across the United States, and track a team's performance in the Iditarod race in Alaska. Internet projects that use "parallel problem solving" publish the same problem to students at different locations, who meet online to share data and compare findings.

<u>Simulations.</u> These differentiated activities are distinguished by problem-based scenarios that require students to use sophisticated thinking and leadership skills to find solutions. The University of Michigan's Interactive Communications and Simulations group is one

example. It provides extended interactions between students at different schools, thematic content in a variety of subject areas, opportunities for personal engagement through character-play or self-expression, and the involvement of university-level mentors under the supervision of project directors.

<u>Tele-research Projects</u>. Inquiry-based online projects are a means of differentiating instruction based on interest. One example of tele-research projects is peer feedback activities, which range from responses to writing and peer editing projects to virtual debates. Social action projects focus on real and immediate problems and call students to action.

Entry Points

Based on the work of Howard Gardner (*Intelligence Reframed*, 1999, pp. 169–173), this strategy encourages student exploration of a topic through different avenues: narrative (presenting a story), logical-quantitative (using numbers or deduction), foundational (examining philosophy and vocabulary), aesthetic (focusing on sensory features), and experiential (handson). Teacher awareness of these different "entry points" can help them to introduce new information in a variety of ways that different students can easily grasp.

Additional Resource for Educators

Project Zero at the Harvard Graduate School of Education — http://pzweb.harvard.edu/

Graphic Organizers and Webs

Graphic organizers are visual devices helpful in developing critical thinking skills. McTighe (1987) delineated a seven-step procedure for teaching students to use graphic organizers. The steps below modify and condense that procedure into five steps:

- 1. **Explanation.** The concept of a graphic organizer is explained and described with mention of the advantages and uses of the representation the teacher or student has chosen.
- **2. Modeling.** The form and use of one specific graphic organizer such as the "Compare or Contrast" diagram is explained, with a demonstration of how it might be used with one specific topic or body of information that is familiar to students.
- **3. Application.** Copies of the graphic organizer used in the modeling step are distributed. Working in pairs, students apply this representation first with a known topic or body of information and then with a new topic.
- **4. Reflection.** Students are told to reflect on their graphic organizers by sharing with other pairs of students and evaluating the purpose of the organizers.

5. Independent Practice. Opportunities are provided for students to use the graphic organizers with new information studied.

Web models are other forms of graphic organizers that are useful to the teacher as teaching strategies. Some types include the following:

Hamburger Model

The hamburger model (Figure 10) for persuasive writing provides students with a metaphor for developing a persuasive paragraph or essay. The model includes the top and bottom of the bun, representing the introduction and conclusion. The reasons written in support of the thesis statement are represented by the hamburger, the meat of the sandwich. The condiments (ketchup, mustard, and onions) are representative of the elaboration of the reasons.

The teacher should introduce the model by showing that the top bun and the bottom bun represent the introduction and conclusion of any persuasive writing piece. The teacher should note that the reasons given in support of the thesis statement are like the meat or vegetables in a burger, providing the major substance of the sandwich. Elaboration represents the condiments in a sandwich, the ketchup, mustard, and onions that hold a sandwich together, just as examples and illustrations hold a persuasive writing piece together. The teacher should then show students examples of hamburger paragraphs and essays and have students find the top bun, the bottom bun, the hamburger, and the condiments. A discussion of how "good" each sandwich is should follow. Teachers may then ask students to construct their own "hamburger" paragraphs. After students have constructed their own paragraphs, teachers may use peer and self-assessments to have students judge their own and one another's writing. This process should be repeated.

Introduction (Give your opinion or point of view) Elaboration Elaboration Elaboration Reason Reason Reason Elaboration Elaboration Elaboration Conclusion

Figure 10. Hamburger Model for Persuasive Writing

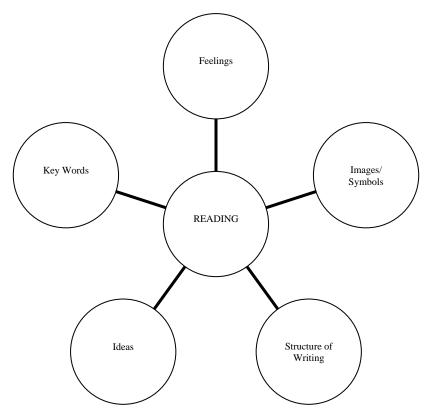
Reprinted with permission. Center for Gifted Education, The College of William & Mary

Literature Web Model

The literature web model (Figure 11) asks students to consider five aspects of a selection they are reading: key words, feelings, images or symbols, ideas, and structure of writing. The web helps students organize their initial responses and provides them a platform for discussing the piece in small or large groups. Whenever possible, students should be allowed to underline and to make marginal notes as they read and reread. After marking the text, they then organize their notes into the web. When students have completed their webs individually, they should compare their webs in small groups. This initial discussion will enable them to consider the ideas of others and to understand that individuals interpret literature differently. These small groups may compile a composite web that includes the ideas of all members.

Following the small-group work, teachers have several options for using the webs. For instance, they may ask each group to report to the class; they may ask groups to post their composite webs; or they may develop a new web with the class based on the small-group work. Each web serves to prepare students to consider various issues the teacher will raise in whole-group discussion.

Figure 11. Literature Web Model



Reprinted with permission. Center for Gifted Education, The College of William & Mary

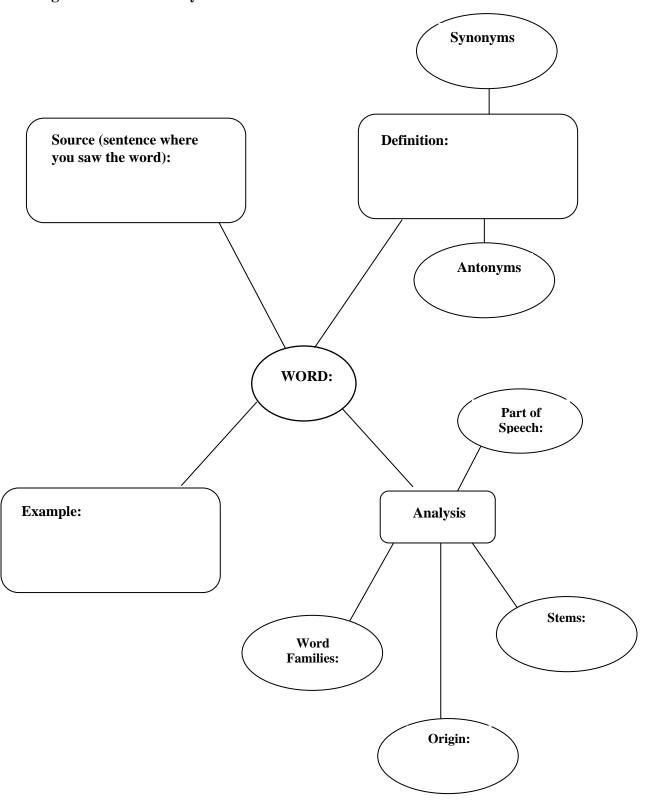
Vocabulary Web Model

The purpose of the vocabulary web model (Figure 12) is to enable students to grasp an indepth understanding of interesting words. Rather than promote superficial vocabulary development, the web approach allows for deep student processing of challenging and interesting words.

Figure 12 is an example of a vocabulary web. The teacher should introduce the activity by doing the first one with the whole class. Subsequently, students should work in groups to complete worksheets for other assigned words that are found in literature selections. Students may add any number of extensions to the main circles if they identify additional information about the word.

Once students become familiar with this activity they should use a streamlined version to accommodate new words that they encounter in their independent reading. A vocabulary section should be kept in a separate place in students' notebooks for this purpose. They need only list the word, definition, and sentence where the word was encountered. A college-level dictionary is useful for this activity.

Figure 12. Vocabulary Web



Reprinted with permission. Center for Gifted Education, The College of William & Mary

Independent Study

There are two types of independent study: one is focused on student interests and the other is focused on curricular topics (orbital studies).

In both the teacher and the student identify topics and plan a method of independent investigation with a specific product to show learning outcomes. The teacher's role is to monitor the student's progress during the independent study project and suggest appropriate resources and mentors. Community members with expertise in the topic area can volunteer to serve as mentors. Students may also locate online experts in the field to interview electronically.

Once the project begins, the teacher and the student meet regularly to discuss the student's progress and to resolve any roadblocks the student might be encountering. At the completion of the project, the teacher and the student jointly review the student's progress and final product. The evaluation is based on the goals developed before beginning the study and agreed upon by both teacher and student.

An effective independent study plan includes the following: learning outcomes, a list of proposed activities, a time line, a list of resources needed to complete the project, a description of the final product and audience, and a description of how the project will be evaluated.

The elements of the independent study should focus on developing a student's curiosity, pursuing topics of interest, investigating intriguing questions, discovering, managing time, establishing goals, setting criteria for assessing the work, and understanding the audience. Independent studies need to be individualized based on a student's talents, needs, and interests.

Instructional Grouping

The teacher makes decisions about how to group students for instruction based on readiness, interests, developmental levels, learning styles, and social needs. Heterogeneous and homogeneous groups can both be effective, depending on the activity and the students. Sometimes gifted students benefit from the challenge and the extended possibilities of working with other students of similar abilities. Yet they also need to work in heterogeneous groups in which they learn from their classmates and have opportunities to deepen their understanding by explaining what they have learned to others. VanTassel-Baska (1992), a specialist in gifted education, makes the following recommendations about grouping students:

- 1. Heterogeneous groups are most appropriate when students are working on open-ended problem-solving tasks or science inquiry activities.
- 2. It is also appropriate for students to work in heterogeneous groups when they are discussing concepts that are new to all students.

- 3. Homogeneous groups are more appropriate when students are working on skill development or reviewing material that they have already learned.
- 4. Grouping strategies should be flexible, and students should be allowed to work independently at least occasionally according to their preferences.
- 5. Students should have opportunities to select their own groups based on common interests.
- 6. All students need to learn the skills of working together before cooperative learning activities will be successful.

(Van Tassel-Baska, 1992)

Groups can be formed and reformed to meet varied instructional purposes. All students need to participate in both homogeneous and heterogeneous grouping patterns.

"Clustering" is a grouping strategy that provides gifted students with an opportunity to engage in advanced learning activities with their intellectual peers while still providing a heterogeneous classroom experience. Clustering is the placement of a group of three to eight identified students in the same classroom. The general classroom teacher collaborates with the gifted resource teacher to provide appropriate differentiation for the cluster.

Learning Centers

Learning centers are stations set up throughout the classroom where students engage in independent learning activities focused on instructional goals. Often designed to extend knowledge introduced in whole-group instruction, learning centers provide children with opportunities for hands-on active learning, problem solving, and open-ended activities. Centers are designed to meet the needs of students with diverse learning styles, interests, and ability levels.

Learning centers may contain task cards or sets of instructions that specify procedures to be followed, a variety of interesting visual aids, reference materials geared to a wide range of reading levels, and all the items students will need to accomplish the tasks. Activities should vary from simple to complex, concrete to abstract, structured to open-ended. Organization and record keeping are important. Expectations, procedures, and a method for students to record their learning need to be established so students make the most of their time.

Social Action Projects

By engaging in community service and social action projects, students connect with local and national civic groups and develop leadership skills. Local, state, national, and international agencies offer opportunities for students to have a voice in decision making and to contribute to programs that make a difference in the world. These projects focus on real and immediate problems, align with the curriculum, and require planning and action by the student.

Additional Resources for Educators

Corporation for National and Community Service — http://www.learnandserve.org/

National Service-Learning Clearinghouse — http://www.servicelearning.org/

Youth Service America — http://www.ysa.org/index.cfm

Taking It Global — http://www.takingitglobal.org

Tiered Assignments

Tiered assignments are multiple versions of an assignment that allow students to build on their prior knowledge. Although all students are working to meet the same standard, the path to that standard will vary according to prior knowledge and needs. This technique is useful when all students must understand an essential topic or concept. The activities employed should ensure a high level of challenge for advanced learners, but this can be used effectively with a heterogeneous group. Tiered assignments should begin with a diagnostic assessment of the students, followed by assignment to tiers and modification of all assignments as appropriate.

On the following page is a sample for fourth grade students in a heterogeneous class. The learning task has been specified for science. The teacher can check off the appropriate differentiation adjustment being made for each group as well as the area(s) of critical thinking being addressed.

TIERED ASSIGNMENTS PLANNING GUIDE

(SAMPLE LESSON)

Basic Assignment	Student Names: Mary, Caleb, Teshawn, Sue Standards/Objectives: Science (Marine Biology): Students will evaluate the factors affecting environmental quality. Process/Activity: Identify a minimum of five organisms that live within a coral reef and their place in the food chain. Illustrate their habitat. Materials: Access to computer and identified Web sites, pencils, paper, markers, software	Adjustments for Differentiation Acceleration Complexity Depth Challenge Creativity Thinking Levels Evaluation Synthesis Analysis Application Comprehension
Extension Activity #1	Student Names: Don, Leslie, Kim, Jane Process/Activity: Group organisms into prey/predator categories. Discuss effects of over/underpopulation of one group on the other. Materials: Access to computer and identified Web sites, pencils, paper, markers, software	Adjustments for Differentiation Acceleration Complexity Depth Challenge Creativity Thinking Levels Evaluation Synthesis Analysis Application Comprehension Knowledge
Extension Activity #2	Student Names: Judy, Marsha, Sam, Alice, George, Ismal Process/Activity: Investigate current environmental endangerment of coral reefs and its effects on food chains/habitat. Materials: Access to computer and identified Web sites, pencils, paper, markers, software	Adjustments for Differentiation Acceleration Complexity Depth Challenge Creativity Thinking Levels Evaluation Synthesis Analysis Application Comprehension Knowledge

TEACHING MODELS FOR DIFFERENTIATION 2.5

Teaching models are frameworks for instruction that use organized sets of strategies to accomplish specific learning goals. Teaching models can be effective tools in planning instruction for differentiation. Several models are well matched to the principles of differentiation for gifted learners. Each of the models is presented in greater detail following the overview.

Overview of Teaching Models

Concept Development Model. Based on the work of Hilda Taba (1966), the concept development model provides students with opportunities for inductive thinking and the important strengthening of their conceptual background for study. Engaging students in the development of generalizations related to key concepts is an important part of their preparation for more advanced work.

Problem-Based Learning. This instructional model provides a way to teach sophisticated content and high-level thinking within the context of an ill-structured problem. This problem is commonly presented by the teacher and based on teacher-selected knowledge and skills within a content area. Students work as a group toward the resolution of the problem.

Paul Reasoning Model. The Paul reasoning model (1992) builds upon the four aspects of reasoning: elements of reasoning, reasoning abilities, traits of a reasoning mind, and standards for reasoning. The reasoning model helps students to consider the elements of reasoning in relation to issues or problems within the context of a content area.

Research Model. The research model provides students with a set of steps and a framework of questions for guiding their personal research. The model guides students away from mere reporting and toward explorations that incorporate a focus on a question that can be researched. The model offers students the opportunity to ask and answer questions about things that matter.

Socratic Seminar. A Socratic seminar engages students in disciplined conversation about a particular reading or set of readings students have prepared. Students read to deepen their understanding of the complex ideas presented in the text. Through collaborative dialogue, students then examine big ideas logically and consider opinions through discussion with others in the seminar setting. An opening question with no right answer frames the reading of the text and the discussion.

Teaching Models

Concept Development Model

The concept development model, based upon the work of Hilda Taba (1966), involves both inductive and deductive reasoning processes. The model focuses on the creation of generalizations from a student-derived list of created concepts. The model has several steps and involves student participation at every step. Students begin with a broad concept, determine specific examples from that, create appropriate categorization systems, establish a generalization from those categories, and then apply the generalization to their readings and other situations.

Given the stimulus of a broad concept, such as *change*, students generate examples of the selected concept. Examples are derived from students' own understanding and experiences. Focusing questions such as "What does this word mean to you? Can you give me any examples of this concept?" allows open-ended responses in which students of all levels can participate. Students use their memories of events and things to determine if there is an appropriate "fit" with the concept.

- 1. Once an adequate number of examples has been elicited, students then group items together. Focusing questions include "Do any of these examples have anything in common? Could you put any of these things together somehow? Such a process allows students to search for interelatedness and to organize a mass of material. Students create relationships in flexible manners and perceive the world, using their personal schema. The teacher acts as a facilitator and asks the students focusing questions such as "Why do you think that these belong together?" Students are required to explain their reasoning and to seek clarification from each other.
- 2. With focusing questions such as "What could you name this group? What title would you give this collection?" students are asked to label their groups. Labeling also forces students to establish flexible, hierarchical concepts of relatedness: the idea that one thing or a concept could name a variety of other things. What the students mean affects the placement of particular items. The labeling process allows them to communicate the intent of their thinking. The labels should be fairly universal in nature. If labels appear to be too specific, further subsuming should occur, using the focusing questions of "Do any of these groups have anything in common? What could we call this new group?"

 Steps two and three should be repeated. New groups should then be given new labels.
- 3. Students are then asked to think of non-examples of the broad concept. With focusing questions such as "What does not fit this concept? Can you name things that are not examples of the concept?" students are required to differentiate and distinguish between examples and non-examples. In this way an understanding of what is contained and what is not contained within the definitional outlines of the concept is developed.
- 4. The students then determine a statement of generalization, using the concepts elicited from the labeling process. Examples for change could include "Change may be positive or negative" and "Change is linked to time." Generalizations should be derived from

student input and may not precisely reflect the teacher's established concepts. However, they should be fairly global in nature.

- 5. Although the generalizations were derived from students' own experiences, they are then applied to readings and tested in specific contexts. Focusing questions such as "How well does the generalization hold up in this piece?" allow students to take the generalizations that they derived and evaluate how well events in stories uphold those generalizations. If any changes are needed in the language of the generalizations, students may go back and make changes. The teacher can use a focusing question such as "Are changes in the generalization necessary?"
- 6. Students are then asked to identify specific examples of the generalizations from their own readings. "Can you name any examples of this generalization from this piece?" Critical reading skills are reinforced as students begin to apply the generalization to books and stories. Students are asked to apply the generalization that they have created to other situations, including those found in readings, their own writings, history, and their own lives.

Here are some broad-based concepts that might be explored in various contexts:

Courage Law Art Beauty Democracy **Progress** Family Chance Revolution Honor Change Time Conflict Justice Truth Greed Power Loyalty

Problem-Based Learning Model

Problem-based learning is a curricular framework that, through student and community interests and motivation, provides an appropriate way to "teach" sophisticated content and high-level process . . . all while building self-efficacy, confidence, and automomous learner behaviors (Barrows, 1986; Delisle, 1997; Stepien, Gallagher, & Workman, 1993).

Essential Elements of Problem-Based Learning

The teacher presents an ill-structured problem.

Students create a precise statement of the problem.

Students find information to help them solve the problem.

Students evaluate possible solutions to the problem (includes experimental design).

Students create a final product relating to the problem (ex. a legislative bill, a mock town meeting, a speech, a scientific publication).

The teacher acts as a metacognitive coach.

What is an "Ill-Structured" Problem?

More information than initially presented may be necessary to

- Understand what's going on
- Learn what caused it to be a problem
- Decide how to fix it

There's always more than one right way to figure it out.

- Fixed formulas won't work
- Each problem has unique components
- Each problem solver has unique characteristics, background, and experiences

The definition of the problem shifts or changes as new information is gathered.

Ambiguity is a part of the environment throughout the process.

Data are often incomplete

- ...or in conflict
- ...or unavailable
- ...but choices must be made anyway, as time for decision-making is limited.

Key Instructional Moments in a PBL Episode

Introducing the problem
Reviewing research
Problem definition
Research for problem resolution
Reviewing research
Building a resolution
Presenting the resolution

Reprinted with permission. Center for Gifted Education, The College of William & Mary

Reasoning Model

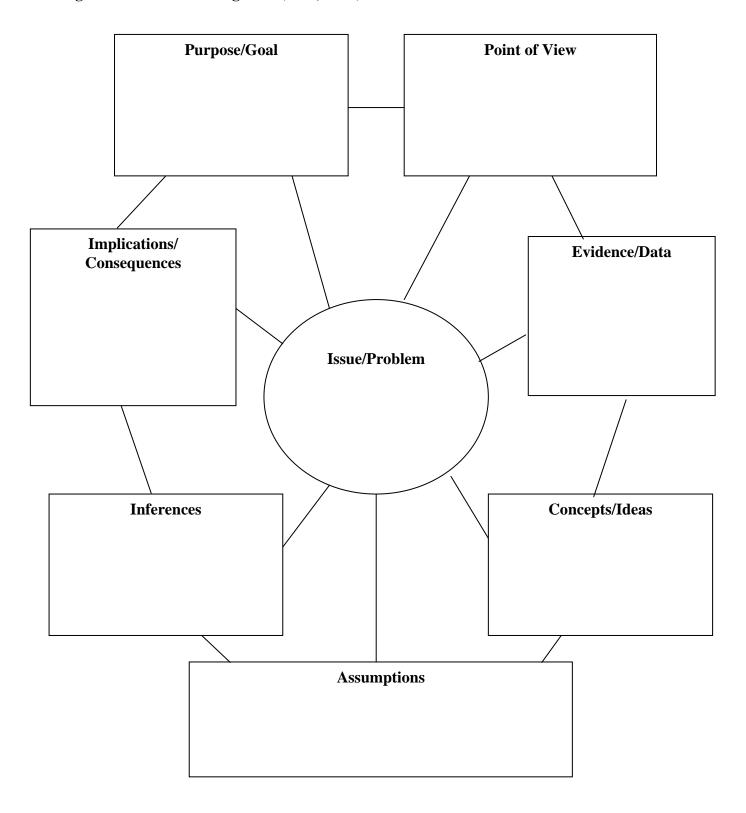
The reasoning model focuses on eight elements (Paul, 1992). It is embedded in a unit through questions, writing assignments, and research work.

- 1. <u>Purpose, Goal, or End in View:</u> Whenever we reason, we reason to some end, to achieve some purpose, to satisfy some desire, or to fulfill some need. One source of problems in reasoning is traceable to "defects" at the level of goal, purpose, or end. If our goal itself is unrealistic, contradictory to other goals we have, confusing or muddled in some way, then the reasoning we use to achieve it is problematic. The goal, purpose, or end of our thinking is something our mind must actively create.
- 2. Question at Issue (or Problem to Be Solved): Whenever we attempt to reason something out, there is at least one question at issue, at least one problem to be solved. One area of concern for the reasoner should therefore be the very formulation of the question to be answered or problem to be solved. If we are not clear about the question we are asking, or how the question relates to our basic purpose or goal, then it is unlikely that we will be able to find a reasonable answer to it or one that will serve our purpose. The question at issue in our thinking is something our mind must actively create.
- 3. <u>Points of View or Frame of Reference:</u> Whenever we reason, we must reason within some point of view or frame of reference. Any defect in our point of view or frame of reference is a possible source of problems in our reasoning. Our point of view may be too narrow or too parochial, may be based on false or misleading analogies or metaphors, may not be precise enough, may contain contradictions, and so forth. The point of view which shapes and organizes our thinking is something our mind must actively create.
- 4. The Empirical Dimension of Our Reasoning: Whenever we reason, there is some "stuff," some phenomena, about which we are reasoning. Any defect, then, in the experiences, data, evidence, or raw material upon which our reasoning is based is a possible source of problems. We must actively decide which of a myriad of possible experiences, data, evidence, etc. we will use.
- 5. The Conceptual Dimension of Our Reasoning: All reasoning uses some ideas or concepts and not others. Any defect in the concepts or ideas (including the theories, principles, axioms, or rules) with which we reason is a possible source of problems. The concepts and ideas which shape and organize our thinking must be actively created by us.

- 6. <u>Assumptions (the Starting Points of Reasoning):</u> All reasoning must begin somewhere, must take some things for granted. Any defect in the starting points of our reasoning, any problem in what we have taken for granted, is a possible source of problems. Only we can create the assumptions on the basis of which we will reason.
- 7. <u>Inferences:</u> Reasoning proceeds by steps called inferences. To make an inference is to think as follows: "Because this is so, that also is so (or probably so.)" Any defect in the inferences we make while we reason is a possible problem in our reasoning. Information, data, and situations do not determine what we shall deduce from them; we create inferences through the concepts and assumptions which we bring to situations.
- 8. <u>Implications and Consequences (Where Our Reasoning Takes Us):</u> All reasoning begins somewhere and proceeds somewhere else. No reasoning is static. Reasoning is a sequence of inferences that begin somewhere and take us somewhere else. Thus all reasoning comes to an end, yet could have been taken further. All reasoning has implications or consequences beyond those the reasoner has considered. Any problem with these (implications that are false, undesirable consequences) implies a problem in the reasoning. The implications of our reasoning are an implicit creation of our reasoning.

(Paul, Critcal Thinking: What Every Person Needs to Survive in a Rapidly Changing World, 1992)

Figure 13. The Reasoning Web (Paul, 1992)



Reprinted with permission. Center for Gifted Education, The College of William & Mary

The Reasoning Web with Literature

Teachers can assist students in considering a piece of literature using the reasoning web. The model can be used to probe different avenues of student reasoning about what they read. Teachers may select a few of the questions or develop the complete reasoning web through story-based questions. Some types of questions will work better with certain pieces of literature. The purpose of using the web is to enhance reasoning qualities of the mind in students as they engage in written and oral communication.

(Note: It is not always necessary to use every element listed in the graphic organizer.)

Concept: What concepts are central to understanding the story? What do we understand about these concepts?

Point of View: What point of view is the story told from?

Inferences: What inferences might be made about the ending of the story based on specific events?

Purpose: What is the purpose of the story?

Implications: What are the implications of character behavior at this point in the story?

Issue: What is the central issue in this story?

Assumptions: What assumptions does the author make about ____?

Data/Evidence: What evidence is presented that the central character is motivated by a given emotion?

Research Model

The research model provides students a way to approach an issue of significance and work it through individually and in small groups. Its organization follows major elements of reasoning.

1. Identify your issue or problem.

What is the issue or problem?

Who are the stakeholders and what are their positions?

What is <u>your</u> position on this issue?

2. Read about your issue and identify points of view or arguments through information sources.

What are my print sources?

What are my media sources?

What are my people sources?

What are my preliminary findings based on a review of existing sources?

3. Form a set of questions that can be answered by a specific set of data. Examples:

What would the results be of ______

Who would benefit and by how much?

Who would be harmed and by how much?

What other questions do I have?

4. Gather evidence through research techniques such as surveys, interviews, or experiments.

What survey questions should I ask?

What interview questions should I ask?

What experiments should I do?

5. Manipulate and transform data so that they can be interpreted.

How can I summarize what I found out?

Should I develop charts, diagrams, or graphs to represent my data?

6. Draw conclusions and inferences.

How can I interpret what I found out?

What conclusions and inferences can be drawn from my results?

7. Determine implications and consequences.

What are the implications and consequences of my results in light of the initial problem? Do I know enough or are there now new questions to be answered?

8. Communicate Results

Have I used Sections 1–7 above to organize a written report?

Have I used Sections 1–7 above to organize an oral presentation?

Choosing a Research Topic: Characteristics of an Issue

Real world. An issue is a controversy or problem that people are discussing or should be discussing. It is ambiguous with no clear-cut or easy solutions. As new information is obtained, the problem changes.

Multiple points of view. Different people or groups have different perspectives or points of view about an issue. Depending on how the issue is resolved, various groups and individuals (called stakeholders) stand to win or lose tangible things such as income and recreational areas or intangible things such as solitude and freedom of speech.

Researchable with substantial information available. Remember that to develop a convincing argument, you will need multiple sources of information and data. Important issues and real-world problems are informed by historical and contemporary information sources and by the collection and analysis of a variety of data.

Worthy topic and personal involvement. Research offers the opportunity to ask questions about things that matter. While asking questions and seeking solutions, you have the chance to consider the arguments of others and to contribute your personal perspective and original thinking. When you care about an issue, you will be willing to spend time digging for evidence, taking a stand, developing an argument, and proposing a resolution to the problem.

Reprinted with permission. Center for Gifted Education, The College of William & Mary

Socratic Seminar Model

A Socratic seminar is a discussion/question format in which a small group of students synthesize their thoughts and opinions on a particular reading selection using the Socratic method. Several elements are essential for a Socratic seminar:

- 1. **Substantive Reading Selection.** The text for the Socratic seminar may be a reading selection within any content area. The selection should be rich in ideas, issues, and values to allow students to question the text and their own thoughts as they prepare for the discussion. All participants must read the material in advance and come prepared to participate.
- 2. **Important Question.** The students' reading of the text and/or opening discussion is guided by an important question that has no right or wrong answer. The question should guide students to portions of the text to support their thinking as they speculate, evaluate, define, and clarify the issues.
- 3. **Active Participants.** Participants share the responsibility for the quality of the seminar. Preparation for the discussion is the responsibility of each participant. A circle arrangement is useful as it allows for eye contact. (Students who are not prepared should excuse themselves from the discussion and remove themselves from the primary circle. They should only observe and take notes on the inner group's discussion.)

During the seminar, participants engage in active listening, share their ideas and questions in response to the ideas and questions of others, and search for evidence in the text to support their ideas. The seminar requires rigorous attention to careful reading, thinking, listening, and speaking and should conclude with all participants having a greater understanding of the issue or reading.

The key to Socratic seminar is the open and free discussion of a topic. Participants should use agreed-upon guidelines for discussion. Generally the teacher acts as facilitator only and does not give any response, negative or positive, to the students' discussion. The facilitator's sole responsibility is to ask well-thought-out, open-ended questions that generate discussion.

Wiggins & McTighe (1998) offers the following as essentials for questions in a Socratic seminar:

- They point to the heart of the subject or topic, especially their controversies.
- They generate multiple plausible answers, perspectives, and research directions—leading to other questions.
- They cast old knowledge, ideas, texts in a new light; they make the familiar strange and the strange familiar.
- They lead to discovery and "uncoverage," as opposed to "coverage."
- They engender further and deepening interest in the subject.
- They are provocative, enticing, and engagingly framed.

Section Summary

Each of these models provides a framework for instruction and supports students' thinking and learning in the content areas. Models may be used in any setting for gifted services. All students in the classroom could benefit from use of the models. Gifted learners will find in the models opportunities for advanced content, in-depth experiences, and problem solving critical to their growth.

When students experience the use of the models, they begin to develop facility with critical thinking and creative thinking skills. Exposure to the models over time enables students to become more effective and sophisticated users. Each model can be used in multiple content areas and, to some degree, at all grade levels. Students deepen their thinking when they are comfortable with a model and can use it as a familiar tool in various content areas.

Glossary

Ability Grouping - Placing students with similar ability or achievement levels in the same class or group for purposes of instruction.

Acceleration - Faster presentation of content to more closely match a student's learning pace, or placement in a higher grade above a student's chronological age.

Active Learning - Any approach that engages learners by matching instruction to the learner's interests, understanding, and developmental level. It often includes hands-on and authentic activities.

Advanced Placement (AP) - A cooperative educational program between secondary schools and colleges and universities that offers highly motivated high school students the opportunity to take college-level courses at their high schools. Courses are taught by a teacher or via independent study following AP curriculum guides. The program is administered by the College Board, a national nonprofit membership association.

Affective Education - Education that focuses on consideration of emotions, personal interactions, and self-concept in order to maximize self-awareness.

Apprenticeships - Situations in which students work in the workplace under the guidance of mentors or tutors who take responsibility for their professional development and training.

Aptitude - An inherent ability, as for learning; a talent.

Asynchronous Development - Differing rates of physical, cognitive, and/or emotional development.

Authentic Assessment - Assessments in the classroom that cover the material actually taught.

Authentic Instruction - Instruction that focuses on higher-order thinking, depth of knowledge, real-world applications, and social interactions.

Broad-Based Reading - Activity in which teachers provide students with additional reading material in a content area to reinforce the concepts covered. Materials may be at a higher readability index.

Cluster Groups - Small numbers of gifted students (commonly 3 to 6) grouped in the regular classroom, allowing the teacher to differentiate learning activities for a group rather than for one or two students.

Collaboration - Students working together on teams, each bringing their own strengths to work toward resolution of a problem or understanding of a topic.

Compacting - Situation in which students who have demonstrated mastery of skills/concepts by pre-testing work on alternate assignments or move on to the next unit/level on content within that class/subject area to avoid repetition of material already mastered.

Computer-Assisted Instruction (CAI) - Instruction in which students learn at their own pace with interactive computer programs.

Concept Mapping - A graphic organizer showing concepts and the relationships between them. Words or pictures indicate concepts. Lines are then drawn between them to show relationships. Labels indicate how the concepts are related.

Concurrent Enrollment - See Dual Enrollment.

Continuous Progress - Situation in which students advance at their own academic rate, progressing through curriculum according to ability and readiness rather than grade level.

Convergent Thinking - Focusing on one particular answer rather than multiple possible answers.

Cooperative Learning Model - An approach in which students share knowledge with peers through a variety of structures that allow them to explore positive group dynamics and the power of teamwork.

Core Curriculum - The general education content, skills, and information considered essential for every student to learn. The term is sometimes used interchangeably with *interdisciplinary*, *integrated*, or *fused curriculum*.

Critical Thinking - The development of logical, unbiased patterns of thinking. "Critical thinking is best understood as the ability of thinkers to take charge of their own thinking. This requires that they develop sound criteria and standards for analyzing and assessing their own thinking and routinely use those criteria and standards to improve its quality." (Elder & Paul, 1994)

Cross-Age Grouping — The assignment of students to instructional groups based upon their achievement in a particular subject rather than their grade-level placement. See also **Multi-Age Grouping**.

Deductive Thinking - Identifying specific examples from a general rule or idea. Instruction in this area focuses on presentation of a generalization or concept, discussion of its elements, student exploration of the elements, and generation of specific examples.

Didactic Instruction - Teacher-centered instruction used for the delivery of factual information.

Differentiation - Making allowances within the classroom and developing lessons for different levels of learning and learning styles by adjusting presentation methods and outcomes/activities.

As defined in 1976 by the U.S. Office of Education, differentiated instruction includes but is not limited to the following:

- 1. A curriculum embodying a high level of cognitive and affective concepts and processes beyond those normally provided in the regular curriculum of the local educational agency;
- 2. Instructional strategies which accommodate the unique learning styles of the gifted and talented; and
- 3. Flexible administrative arrangements for instruction both in and out of school, such as special classes, seminars, resource rooms, independent study, student internships, mentorships, research field trips, library media research centers, and other appropriate arrangements.

Direct Instruction - Teacher-centered instruction that includes lecture, presentation, and recitation.

Distance Learning - A type of learning defined by the United States Distance Learning Association as ". . . the acquisition of knowledge and skills through mediated information and instruction. Distance learning encompasses all technologies and supports the pursuit of lifelong learning for all. Distance learning is used in all areas of education including pre-K through grade 12, higher education, home school education, continuing education, corporate training, military and government training, and telemedicine."

Divergent Thinking - Thinking that results in multiple novel, unique, or creative solutions or answers.

Dual Enrollment - Policy that allows students at any grade level to take classes at the next school level while remaining in their original level for other classes. For example, elementary school students may take junior high classes; junior high students may take high school classes. A high school student might be excused for part of the day to take one or more courses on a college campus. The earned college credits may be used at the particular college to place the student in advanced standing when he or she actually is admitted.

E-learning - Instruction that uses technology, including online classes, Internet research, and other technological means of relaying and extending classroom concepts.

Enrichment - Broader coverage of content or subjects not usually covered in the regular grade-level curriculum. Gowan and Demos (1964) suggest that successful enrichment programs encourage students to search for new information, take part in leadership opportunities, actively pursue personal interests, engage in creative assignments, develop personal initiative, and participate in in-depth activities.

Extension - Deeper coverage of content or subjects.

Facilitative Questioning -An approach that allows the teacher or counselor to give assistance to students without contributing new ideas to the discussion. Open-ended questions are posed that allow students to explore ideas that may be complex or emotionally difficult. This strategy is used most often in situations in which there is no right answer but the solution depends on what is best for the individual.

Flexible Pacing - Any program option that places students at their appropriate instructional levels, creating a good match between instruction and readiness for learning. Flexible pacing allows students to move forward in the curriculum as they demonstrate mastery of content and skills. Flexible pacing may be achieved through a variety of methods.

Gifted Resource Teacher - A teacher whose primary goal is to ensure that the needs of identified students are met. The gifted resource teacher provides assistance in differentiated instruction to teachers who work with gifted students on a daily basis. Classroom teachers may request assistance within the classroom as new strategies are being implemented. Co-teaching activities may include demonstration lessons in higher-level thinking skills or using literature circles to implement tiered assignments. Gifted resource teachers may work with clusters of gifted students to extend and accelerate their curriculum in order to meet the students' individual needs. They may assist in various staff development activities within the school and facilitate parent and community awareness.

Gifted Review Committee (GRC) - Committee that reviews referred students for eligibility for a gifted program. Various data/information are used to determine if a student needs more than what is provided in the regular classroom.

Graphic Organizer - Visual frameworks to help the learner make connections between concepts or ideas. Graphic organizers may be used before instruction as a pre-activity, during instruction as a cue, and after instruction as review.

Guided Discovery - A teaching model that allows students to learn through explorations with directions from the teacher.

Heterogeneous Grouping - A grouping strategy often used in programs or activities in which students can learn from others even though they have wide ranges of ability and achievement.

Higher-Level Thinking - Abstract reasoning, critical thinking, and problem-solving abilities. Instruction emphasizes activities that require analysis, synthesis, and evaluation; encourage the study of situations from various perspectives; allow students to seek deeper understanding by using metaphors, analogies, paradoxes; and promote the discovery of many possible solutions to a problem through fluency, flexibility, originality, and elaboration of thought.

Homogeneous Grouping - A grouping strategy based on student ability, readiness, skills, and interests. It allows students to work with cognitive or ability peers. Examples of use include special education, gifted education, and competitive performing groups.

Honors Classes - Advanced DoDEA classes offered in ELA and Social Studies at the high school level only.

Independent Study - A form of self-directed education often based on interest. The teacher or a mentor can act as a facilitator who guides the student to appropriate resources and ways to summarize learning.

Inductive Thinking - Using specific, known information to construct broad general principles; proceeding from facts to the "big picture."

Inference - A thinking skill that requires drawing conclusions based on prior knowledge.

Integrated Curriculum - Combination of content from two or more subjects to enhance meaning through interconnectedness of knowledge.

Interactive Learning - A strategy whereby students work together to communicate and share learned concepts. The student becomes a facilitator of his/her own learning. Also, a reciprocal exchange between technology and the learner, often referred to as "feedback." At more sophisticated levels, an interplay and exchange in which individuals and groups influence each other person-to-person, person-to-group, and person-to-system. Examples are e-mail, listservers, bulletin boards, Web chats, telecommunication, or other technology resources that allow two-way exchanges of information.

Interdisciplinary Course - Instruction that combines subject matter usually taught separately into a multidisciplinary study with a unifying structure or theme.

International Baccalaureate (IB) - A secondary school programming option similar to Advanced Placement. The program consists of a two-year structure of courses and an international set of exams. IB prescribes the organization of the curriculum and requires mastery of certain approaches in each of the courses to be examined.

Invention - An open-ended problem-solving task; the process of creating something original to fill an identified need.

Investigation - Identifying what is known about a topic. Definitional investigations answer "What are?" questions, historical investigations answer "How?" or "Why?" questions, and projective investigations answer "What if?" questions.

Leadership Activities - Participation in clubs and organizations, performing duties for the school or community, or serving as a tutor or mentor.

Mastery Learning - An approach in which objectives for learning are established and communicated to students, and students then progress at their own speed and continue to work until their performance indicates they have mastered each set of objectives.

Mentorship - A program that provides an opportunity for students to work one-on-one with a teacher, parent, or community volunteer in an area of expertise or interest.

Mini-Courses - Short-term, high-interest courses often used in an exploratory program. Minicourses are centered on a particular activity or topic. Examples include computers, rocketry, journalism, and video production.

Multi-Age Grouping - An approach in which students from more than one grade or age level are placed in the same class to facilitate continuous progress. This practice is based on research indicating that many factors may be overlooked when grouping is based solely on students' chronological age. See also **Cross-Age Grouping**.

Multimedia - The presentation of information using a computer and text-based, audio, and visual components.

Outcomes-Based Education - Teaching focused on students demonstrating a specific level of mastery.

Pacing - The speed at which content is presented and instruction delivered. Pacing that matches the student's rate of learning is optimal. Because gifted students are usually able to learn faster, they often prefer accelerated pacing.

Performance Assessment - The direct, systematic observation and rating of an actual student performance. In this type of assessment, students are asked to perform a complex performance task or to create a product. They are assessed on both the process and the end result of their work.

Portfolio - A collection of student work that demonstrates achievement for purposes of assessment.

Problem-Based Learning (PBL) - A learning model characterized by student-centered, small-group activities based on finding solutions to authentic problems. Teachers are facilitators and guides, not instructors. Problems form the focus for learning and are a vehicle for the development of problem-solving skills. Information is acquired through self-directed learning as students plan strategies, engage in research, and gather data to help them pose solutions.

Pull-out Programming - A program whereby gifted students leave their regular classes two or three hours per week to participate in special extension activities guided by the gifted education resource teacher or district coordinator/teacher.

Reader's Theater - An activity in which students adapt some of their reading to present to other students in the form of a play. These productions can be simple or elaborate and may include posters, programs, sets, and costumes.

Reflection - A metacognitive activity in which the learner pauses to think about, and organizes, information gathered from reading, discussions, or other activities.

Risk Taker - One who is not afraid of failure, is willing to take chances in order to learn new things. An important goal of many gifted programs is to provide opportunities for risk taking such as leadership activities, creative problem-solving programs, performances, and artistic presentations.

Role-Play - A strategy that lets children explore social-emotional issues that concern them. The teacher develops a scenario, and possible roles are discussed with the class. Students volunteer for roles, which allow them to safely offer opinions and work through their feelings and attitudes. Debriefing children after a role-play experience allows students to analyze the many sides of a topic and helps focus learning.

Rubric - A guideline or matrix used for rating performance that specifies characteristics on a continuum from novice to proficient performance. A rubric provides those who have been assessed with clear information about how well they performed and indicates what they need to accomplish in the future to improve. Rubrics vary depending upon their function. Holistic rubrics provide a general assessment of a performance, whereas task-specific rubrics provide feedback on specific tasks.

Scaffolding - A strategy that builds on students' existing knowledge to provide temporary support for new learning. Examples are explanations, organizers, concept maps, peer tutors.

SCAMPER - Creativity technique that reminds students to try many creative variations on an idea. SCAMPER = Substitute, Combine, Adapt, Modify (Magnify/Minify), Put to another use, Eliminate, Reverse/Rearrange.

Self-Esteem - A feeling about one's self-worth or self-concept. When gifted children lack confidence in their own abilities, no amount of outside motivation will turn them into high achievers. Students with high self-esteem believe in themselves.

Service Delivery Options - Programs and educational opportunities chosen by each school based on the needs of the students. Each school chooses which options will best serve its population.

Socratic Method - An instructional model that focuses on dialog and discussion to explore logic, meaning, and truth.

Telescope - To cover the same amount of materials or activities in less time, therefore allowing more time for extension activities and projects better suited to individual interests and needs.

Thematic Instruction - The organization of a curriculum around larger ideas and themes. Thematic instruction seeks to put the content areas in the context of a real-world subject that are broad enough to allow for creative exploration.

Tiered Assignments - Progressive assignments that are increased so that each lesson builds on skills/concepts previously learned to reinforce specific content knowledge while expanding broad-based knowledge.

Tutoring - One-on-one approach to teaching or reteaching concepts. This may be done by teachers, peers (other students), or professional tutors.

Underachievement - A significant difference between ability and performance. A gifted underachiever is often defined as having superior ability and/or strong potential yet works below grade level.

Within-Class Regrouping - An approach in which students are grouped together within a class for one or more subject areas based on their readiness, mastery of subject matter, or learning needs.

BIBLIOGRAPHY

- Assouline, S., & Lupowski-Shoplik, A. (2003). Developing mathematical talent: A guide for challenging and educating gifted students. Waco, TX: Prufrock Press, Inc.
- Baldwin, A. Y., & Vialle, W. (1999). *The many faces of giftedness: Lifting the masks*. Toronto, Canada: Wadsworth Publishing Company.
- Barrows, H. S. (1986). A taxonomy of problem based learning methods. *Medical Education*, 20, 481–486.
- Baskin, B., & Harris, K. (1980). Books for the gifted child. New York: Bowker.
- Benbow, C. P., & Minor, L. L. (1990). Cognitive profiles of verbally and mathematically precocious students: Implications for the identification of the gifted. *Gifted Child Quarterly*, *34*, 21–26.
- Berger, S. (1989). *College planning for gifted students*. Arlington, VA: The Council for Exceptional Children.
- Bloom, B. (Ed.). (1956). A taxonomy of educational objectives. Handbook I: Cognitive domain. New York: McKay.
- Bloom, B. (Ed.) (1985). *Developing talent in young people*. New York: Ballantine Books.
- Callahan, C. M., Tomlinson, C. A., & Pizzat, P. M. (Eds.) (1993). *Contexts for promise: Noteworthy practices and innovation in the identification of gifted students*. Charlottesville, VA: National Research Center on the Gifted and Talented, University of Virginia.
- Callard-Szulgit, R. (2005). *Teaching the gifted in the inclusion classroom: Activities that work.* Lanham, MD: Scarecrow Education.
- Castellano, J., & Diaz, E. (2001). Reaching new horizons: Gifted and talented education for culturally and linguistically diverse students. Boston, MA: Allyn and Bacon.
- Clark, B. (1992). *Growing up gifted*. Upper Saddle River, NJ: Merrill.
- Coleman, L., & Cross, T. (2005). Being gifted in school: An introduction to development, guidance, and teaching. Waco, TX: Prufrock Press, Inc.
- Coleman, M., & Gallagher, J. (1992). Report on state policies related to the identification of gifted students. Chapel Hill, NC: Gifted Education Policy Studies Program. (ERIC Document Reproduction Service No. ED 344 368)

- Cross, T. (2003). On the social-emotional lives of gifted children. Waco, TX: Prufrock Press, Inc.
- Delisle, J. (1997). *How to use problem-based learning in the classroom*. Alexandria, VA: Association for Supervision and Curriculum Development.
- Delisle, J. (2000). Once upon a mind. Orlando, FL: Harcourt Brace.
- Delisle, J. (2002). Barefoot irreverence: A guide to critical issues in gifted child education. Waco, TX: Prufrock Press, Inc.
- Delisle, J., & Galbraith, J. (2002). When gifted kids don't have all the answers: How to meet their social and emotional needs. Minneapolis, MN: Free Spirit Publishing.
- Delisle, J., Galbraith, J., & Espeland, P. (1987). *The gifted kids survival guide II*. Minneapolis, MN: Free Spirit.
- Driscoll, M. (1999). Fostering algebraic thinking: A guide for teachers grades 6–10. Portsmouth, NH: Heinemann.
- Elder, L., & Paul, R. (1994). Critical thinking: Why we must transform our teaching. *Journal of Developmental Education*, 18(1), 34–35.
- Feldhusen, J. F. (1991). Identification of gifted and talented youth. In M. C. Wang, M. C. Reynolds, & H. J. Walberg (Eds.), *Handbook of special education: Research and Practice* (pp. 7–22). New York: Pergamon Press.
- Frasier, M. M. (1995). An exploratory study of the effectiveness of the staff development model and the research-based assessment plan in improving the identification of gifted economically disadvantaged students. Storrs, CT: The National Research Center on the Gifted and Talented.
- Gardner, H. (1991). The unschooled mind: How children think and how schools should teach. New York: Basic Books.
- Gardner, H. (1999). *Intelligence reframed: Multiple intelligences for the 21st century*. New York: Basic Books.
- Gibson K. (1993). Curriculum compacting. *QAGTC Newsletter*, 13(4), 21–24.
- Gowan, J., & Demos, G. (1964). *The education and guidance of the ablest*. Springfield, IL: Charles C. Thomas.
- Holton, D., & Gaffney, M. (1994). Teaching talented students. In J. Neyland (Ed.). *Mathematics education: A handbook for teachers* (vol. 1, pp. 397–409). Wellington, New Zealand: Wellington College of Education.

- Hyde, A. & Bizar. M. (1989). Thinking in context. New York: Longman.
- Johnson, D. T., & Sher, B. T. (1997). *Resource guide to mathematics curriculum materials for high-ability learners in grades K*–8. Williamsburg, VA: College of William and Mary, Center for Gifted Education.
- Johnson, S. K., & Ryser, G. R. (1997). The validity of portfolios in predicting performance in a gifted program. *Journal for the Education of the Gifted*, 20(3), 253–267.
- Karnes, F., & Bean, S. (2005). *Methods and materials for teaching the gifted* (2nd Ed.). Waco, TX: Prufrock Press, Inc.
- Ma, L. (1999). Knowing and teaching elementary mathematics: Teachers' understanding of fundamental mathematics in China and the United States. Mahwah, NJ: Lawrence Erlbaum Associates, Inc.
- Maker, C., & Nielson, A. (1995). *Teaching models in education of the gifted*. Austin, TX: PRO-ED.
- Maker, C., & Nielson, A. (1996). Curriculum development and teaching strategies for gifted learners. Austin, TX: PRO-ED.
- Martin, R., Sexton, C., Gerlovich, J. (2002). *Teaching science for all children: Methods for constructing understanding*. Boston, MA: Allyn and Bacon.
- Miller, R. C. (1990). Discovering mathematical talent. (ERIC Digest No. E482). Reston, VA: Council for Exceptional Children, ERIC Clearinghouse on Disabilities and Gifted Education.
- Mills, C., Ablard, K. E., & Brody, L. E. (1993). The Raven's Progressive Matrices: Its usefulness for identifying gifted/talented students. *Roeper Review*, 15(3), 185–186.
- Mills, C., & Tissot, S. (1995). Identifying academic potential in students from underrepresented populations: Is using the Ravens Progressive Matrices a good idea? *Gifted Child Ouarterly*, 39(4), 209–217.
- National Association for Gifted Children. (1998). *National Standards for Curriculum and Institution and Program Design*. Washington, DC: NAGC.
- National Research Council. (1996). *National science education standards*. Washington, DC: National Academy Press.
- National Research Council. (2001). *Adding it up: Helping children learn mathematics*. Washington, DC: National Academies Press.

- National Research Council. (2005). *How students learn: History, mathematics and science in the classroom.* Washington, DC: National Academies Press.
- Neihart, M., Reis, S. M., Robinson, N. M., & Moon, S. M. (2002). *The social and emotional development of gifted children: What do we know?* Waco, TX: Prufrock Press, Inc.
- Novak, J., & Gowin, D. (1984). *Learning how to learn*. New York: Cambridge University Press.
- Olszewski-Kubilius, P., Limburg-Weber, L., & Pfeiffer, S. (2003). *Early gifts: Recognizing and nurturing children's talents*. Waco, TX: Prufrock Press, Inc.
- Passow, A. H., & Frasier, M. M. (1996). Towards improving identification of talent potential among minority and disadvantaged students. *Roeper Review*, 18(3), 198–202.
- Paul, R. (1992). *Critical thinking: What every person needs to survive in a rapidly changing world.* Santa Rosa, CA: The Foundation for Critical Thinking.
- Reis, S. M., Burns, D. E., & Renzulli, J. S. (1992). *Curriculum compacting: The complete guide to modifying the regular curriculum for high ability students*. Mansfield Center, CT: Creative Learning Press.
- Renzulli, J. S., & Reis, S. M. (1985). *The Schoolwide Enrichment Model: A comprehensive plan for educational excellence*. Mansfield Center, CT: Creative Learning Press.
- Robinson, N. M., & Chamrad, D. L. (1986). Appropriate uses of intelligence tests with gifted children. *Roeper Review*, 8(3), 160–163.
- Rogers, K. (2002). *Re-forming gifted education: Matching the program to the child.* Scottsdale, AZ: Great Potential Press.
- Rogers, M. T. (1986). A comparative study of developmental traits of gifted and average children. Unpublished doctoral dissertation, University of Denver, Denver, O.
- Ryser, G., & McConnell, K. (2003). Practical ideas that really work for students who are gifted. Waco, TX: Prufrock Press, Inc.
- Sandling, M. M. (2003). Adapting social studies curricula for high-ability learners. In VanTassel-Baska, J.L. & Little, C.A.(Eds.) *Content-Based Curriculum for High-Ability Learners*. Washington, D.C.: National Association for Gifted Children.

- Siegel, D. (1999). Curriculum compacting: A necessity for academic advancement. *NRC/GT Newsletter*, Fall 1999. Storrs, CT: National Research Center on the Gifted and Talented.
- Silverman, L. (2000). *Counseling the gifted & talented*. Denver, CO: Love Publishing Co.
- Silverman, L. K., Chitwood, D. G. & Waters, J. L. (1986). Young gifted children: Can parents identify giftedness? *Topics in Early Childhood Special Education*, *6*(1), 23–28.
- Smutny, J. (1998). *The young gifted child—potential and promise: An anthology*. Cresskill, NJ: Hampton Press.
- Smutny J. F. (2003). *Gifted education: Promising practices*. Bloomington, IL: Phi Delta Kappa Educational Foundation.
- Smutny, J. F., & von Fremd, S. E. (2004). *Differentiating for the young child: Teaching strategies across the content areas (K-3)*. Thousand Oaks, CA: Corwin Press.
- Smutny, J. F., Walker, S. Y., & Meckstroth, E. A. (1997). *Teaching young gifted children in the regular classroom: Identifying, nurturing, and challenging ages 4–9*. Minneapolis, MN: Free Spirit Publishing.
- Squire, J. (1995). Language arts. In G. Cawelti (Ed.), *Handbook of research on improving student achievement* (pp. 71–95). Arlington, VA: Educational Research Service.
- Stepanek, J. (1999). The inclusive classroom: Meeting the needs of gifted students: Differentiating mathematics and science instruction. Portland, OR: Northwest Regional Educational Laboratory.
- Stepien, W. J., Gallagher, S. A., & Workman, D. (1993). Problem-based learning for traditional and interdisciplinary classrooms. *Journal for the Education of the Gifted*, 16(4), 338–357.
- Taba, H. (1966). *Teaching strategies and cognitive functioning in elementary school children*. (U.S.O.E. Cooperative Research Project No. 2404). San Francisco, CA: San Francisco State College.
- Tomlinson, C. (1995). *How to differentiate instruction in mixed-ability classrooms*. Alexandria, VA: Association for Supervision and Curriculum Development.
- Tomlinson, C. (1999). *The differentiated classroom: Responding to the needs of all learners*. Alexandria, VA: Association for Supervision and Curriculum Development.

- Tomlinson, C. (2000). *Leadership for differentiating schools and classrooms*. Alexandria, VA: Association for Supervision and Curriculum Development.
- Tomlinson, C. A. (2003). Fulfilling the promise of the differentiated classroom: Strategies and tools for responsive teaching. Alexandria, VA: Association for Supervision and Curriculum Development.
- Tomlinson, C. A. (2004). *The differentiated classroom: Responding to the needs of all learners*. Alexandria, VA: Association for Supervision and Curriculum Development.
- Tomlinson, C. A., & Allan, S. (2000). *Leadership for differentiating schools and classrooms*. Alexandria, VA: Association for Supervision and Curriculum Development.
- Tomlinson, C. A., & Edson, C. C. (2003). *Differentiation in practice: A resource guide for differentiating curriculum, grades K–5*. Alexandria, VA: Association for Supervision and Curriculum Development.
- Tomlinson, C. A., & Edson, C. C. (2003). *Differentiation in practice: A resource guide* for differentiating curriculum, grades 5–9. Alexandria, VA: Association for Supervision and Curriculum Development.
- United States Department of Education. (1993). *National excellence: A case for developing America's talent*. Washington, DC: U.S. Government Printing Office.
- VanTassel-Baska, J. (1988). Curriculum for the gifted: Theory, research, and practice. In Comprehensive curriculum for gifted learners (pp.1–19). Boston, MA: Allyn and Bacon.
- VanTassel-Baska, J. (1992). Educational decision making on acceleration and grouping. *Gifted Child Quarterly*, 6(2), 68–72.
- Van Tassel-Baska, J. (1992). *Planning effective curriculum for gifted learners*. Denver, CO: Love Publishing Co.
- VanTassel-Baska, J. (1994). *Comprehensive curriculum for gifted learners*. Boston: Allyn and Bacon
- VanTassel-Baska, J., Johnson, D., & Boyce, L. (1996). *Developing verbal talent: Ideas and strategies for teachers of elementary and middle school students*. Boston, MA: Allyn and Bacon.
- Van Tassel-Baska, J., Patton, J., & Prillaman, D. (1991). *Gifted youth at risk*. Reston, VA: Council for Exceptional Children.

- Wiggins, G., & McTighe, J. (1998). *Understanding by Design*. Alexandria, VA: Association for Supervision and Curriculum Development.
- Williamson, R., & Johnston, J. (1998). *Able learners in the middle level school*. Reston, VA: National Association of Secondary School Principals.
- Winebrenner, S. (1992). *Teaching gifted children in the regular classroom*. Minneapolis, MN: Free Spirit Publishing.
- Winebrenner, S. (2001). Teaching gifted kids in the regular classroom: Strategies and techniques every teacher can use to meet the academic needs of the gifted and talented (Rev. ed.). Minneapolis, MN: Free Spirit Publishing.
- Wright, L., & Borland, J. (1993). Using early childhood development portfolios in the identification and education of young, economically disadvantaged, potentially gifted students. *Roeper Review*, 15(4), 205–210.
- Yager, R. E. (1989). Teaching science to gifted science students. In R. M. Milgram (Ed.), *Teaching gifted and talented learners in regular classrooms* (pp. 223–248). Springfield, IL: Charles C. Thomas.
- Zaccaro, E. (2003). 10 things all future mathematicians and scientists must know but are rarely taught. Waco, TX: Prufrock Press, Inc.
- Zemelman, S., Daniels, H., & Hyde, A. (1998). *Best practice: New standards for teaching and learning in America's schools.* Portsmouth, NH: Heinemann.