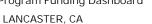


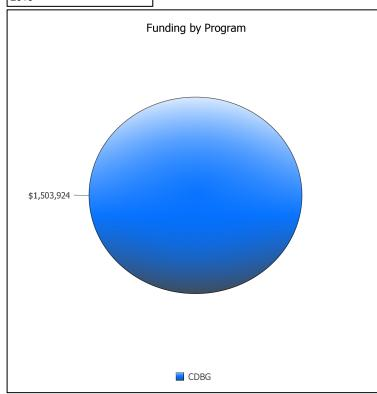
U.S. Department of Housing and Urban Development Office of Community Planning and Development CPD Cross Program Funding Dashboard

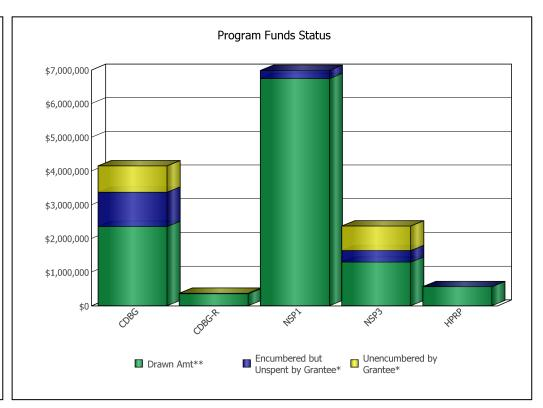




Year:

2010





Program Area	Drawn**	Encumbered but Unspent by Grantee*	Unencumbered by Grantee*
CDBG	\$2,345,884.59	\$1,018,866.36	\$784,280.05
CDBG-R	\$354,251.00	\$0.00	\$15,000.00
NSP1	\$6,739,292.02	\$244,240.98	\$0.00
NSP3	\$1,290,269.01	\$344,856.99	\$729,440.00
HPRP	\$564,357.11	\$288.89	\$0.00

DATE: 07/25/2012

^{*} Numbers reflect the information entered by the grantee into IDIS, DRGR, and other HUD reporting systems. Numbers are as of the date this matrix was published and change on a regular basis.

^{**} Drawdown amounts displayed are for the last 3 fiscal years.