


INDEX	Section
DoDEA Vision Statement	
DoDEA Mission Statement	
DoDEA Guiding Principles	
Introduction	
DoDEA Program Review	A
DoDEA Headquarters	В
Director - DoDDS Europe	C
DoDDS Europe Enrollment by District	D
DoDDS Cuba	Е
Director - DoDDS Pacific	F
DoDDS Pacific Enrollment by District	G
Director - DDESS	Н
DDESS Enrollment by District	I

Questions/comments regarding this Budget Book should be directed to the DoDEA Comptroller, Irma Finocchiaro at DSN 425-3302 or commercial (703) 588-3302.







### Department of Defense Education Activity A Worldwide School System

### Introduction

The Department of Defense Education Activity (DoDEA) is a DoD field activity operating under the direction, authority, and control of the Deputy Assistant Secretary of Defense for Military Community and Family Policy. DoDEA is comprised of the DoD Dependents Schools (DoDDS), the overseas school system, and the DoD Domestic Dependent Elementary and Secondary Schools (DDESS), the domestic school system. These school systems provide a world class education program that inspires and prepares all students in the military communities around the world to be successful and responsible citizens in a dynamic global environment. To ensure sustained high levels of student achievement, DoDEA developed a Community Strategic Plan and a Performance Plan with goals and benchmarks that drive funding and organizational improvements.

The fiscal year 2004 (FY 2004) Budget Book contains detailed information pertaining to the worldwide operations of DoDEA. This is our fifth publication providing financial information to DoDEA's stakeholders to facilitate partnering efforts in providing quality education to all students. The data contained in each section are designed to highlight specified areas or provide other significant budget data that place the DoDEA budget in perspective.

The DoDEA budget is supported by the Operation and Maintenance, Defense-Wide, Military Construction, and Procurement appropriations. A significant characteristic of the DoDEA budget is that fixed costs comprise approximately 97 percent of the total Operation and Maintenance budget. Fixed costs include pay and benefits (67 percent), permanent change of station allocations, student commuting, textbooks, non-DoD schools tuition, instructional computers, local area networks, T-1 lines, base support, sustainment, restoration and modernization, rents, utilities and communications. Discretionary costs comprise approximately 3 percent and include travel, supplies, equipment and miscellaneous services.

### FY 2004 Funding Status

The FY 2004 DoDEA budget presented to Congress requested \$1,564.9 million in direct budget authority for all appropriations and \$35.9 million in reimbursable authority for a total program of \$1,600.8 million. After Congressional and Office of the Secretary of Defense Comptroller adjustments to date, DoDEA will operate in FY 2004 with an adjusted budget of \$1,557.4 million. This represents a 9 percent increase in Operation and Maintenance, Defense-Wide budget, a 49 percent decrease in Procurement, and a 15 percent decrease in Military Construction compared to FY 2003 DoDEA adjusted budget. This is an overall increase of 3 percent in the total program from the FY 2003 actual levels. A breakout of the funding by appropriation is shown in Section A. It is apparent that expenditures for Operation and Maintenance outweigh everything else. Military Construction is only 3 percent of the total for FY 2004 and Procurement is less than 1 percent.


The programs supported by this year's budget assume that DoDEA will continue to be the Presidential and national showcase for education excellence. DoDEA's budget continues the implementation of a full day kindergarten program in the overseas schools (this program currently exists in DDESS) and a program to reduce the pupil to teacher ratio from 23:1 to 18:1 in grades 1-3. With exception of three locations, full implementation of these programs will be completed by FY 2005. The DoDEA budget makes available additional T-1 lines to schools within the system starting in FY 2003 and will become fully operational in FY 2004. Funding allows DoDEA to redefine the high school (9-12) program to include advanced studies, vocational/technical preparation, support, and enrichment in academic courses; to enhance college and career counseling, and to increase distance learning opportunities for student learning and professional development of staff. The budget addresses increased staffing for assessment teams to maximize instructional time for students, standardizes curriculum, and provides extensive professional development to special needs educators, regular education classroom teachers, administrators, and parents to comply with the Individuals with Disabilities Education Act (IDEA) guidance and the "No Child Left Behind" Reform Act of 2001. The budget also satisfies requirements for specialized equipment and furnishings for students with moderate to severe disabilities.

After congressional adjustments, the FY 2004 budget contains \$52.1 million in Military Construction for two projects in DoDDS (additions and renovations at Sigonella ES/HS and Vicenza ES/HS) and one project in DDESS (new Mainside Primary School).

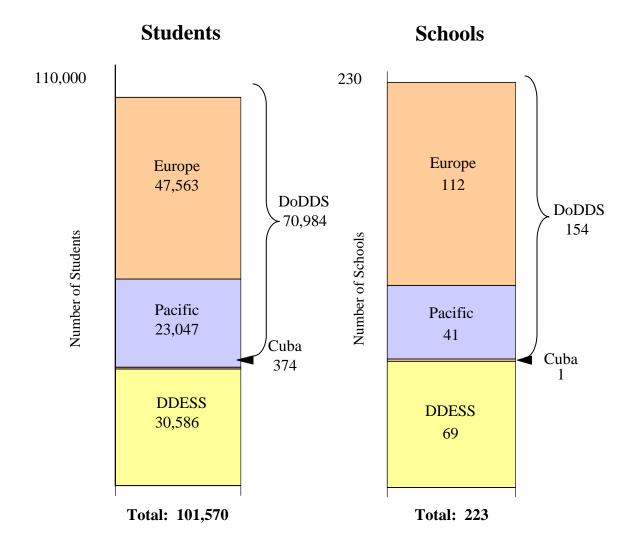
Personnel costs make up 67 percent of the Operation and Maintenance budget. It is estimated that DoDEA will execute 13,869 full time equivalents (FTEs) in FY 2004. The preponderance of the FTEs (92 percent) are school based (principals, teachers, aides, counselors, psychologists, instructional specialists, school clerical, and school custodial staff). The remaining 8 percent of the FTEs are above school-based (Headquarters, Area Directors staffs, and District staffs). A detailed breakout of FTE by location and pay plan is included in Section A.

The restructuring of DDESS was completed at the beginning of SY 2003/2004, bringing the number of DDESS districts to seven.

The FY 2004 budget supports 101,570 students and 223 schools worldwide. The DoDDS enrollment represents 70 percent and the DDESS 30 percent. The enrollment trend continues to show a slight decrease. FY 2004 reflects two school openings (Sasebo ES and Humphreys ES). At the end of SY 03/04, DoDEA will close two DoDDS schools (Bad Aibling ES/HS and Verona ES) and two DDESS schools (Roosevelt Roads ES and M/HS).



# **DEMOGRAPHICS**



#### **DoDDS**

- As of September 30, 2003, DoDDS had 70,984 students in 154 schools, in 13 countries.
- Additionally, tuition is paid for 2,640 eligible DoD students to attend non-DoDDS schools in approximately 118 countries where there are no DoDDS schools available.
- FY 2004 reflects the openings of Sasebo ES and Humphreys ES at the beginning of school year 2003/2004 and the closure of Bad Aibling ES/HS and Verona ES.

#### **DDESS**

- As of September 30, 2003, DDESS had 30,586 students enrolled in 69 schools in seven states, one commonwealth, and one territory.
- Additionally, tuition and/or transportation is paid for approximately 1,810 DoD students enrolled in public schools operated by the Local Education Agency in four states.
- FY 2004 reflects the closure of Roosevelt Roads ES and M/HS at the end of school year 2003/2004

### **FUNDING PROFILE**

**Operation and Maintenance (O&M):** A one year appropriation which funds day to day operations and supports such expense items as salaries, travel, contracts, supplies and equipment.

**Procurement (Proc):** A multiyear (3 yrs) appropriation which funds the purchase of investment items with a unit cost in excess of \$250,000.

**Military Construction (MILCON):** A multiyear (5 yrs) appropriation which funds new construction projects in excess of \$500,000.

	<u>O&amp;M*</u>	<b>PROC</b>	<b>MILCON</b>
	(\$000)	(\$000)	(\$000)
HQ/CSS	210,269	369	2,713
EUROPE	639,254	420	31,163
PACIFIC	276,877		800
CUBA	5,391		
DDESS	372,260	<u>420</u>	17,426
TOTAL	1,504,051	1,209	52,102

**Total Budget: \$1,557,362** 

<sup>\*</sup>Includes Direct and Reimbursable funding (Direct funding is appropriated by Congress and Reimbursable funding is earned from tuition receipts).

### **FUNDING PROFILE**

(\$000)

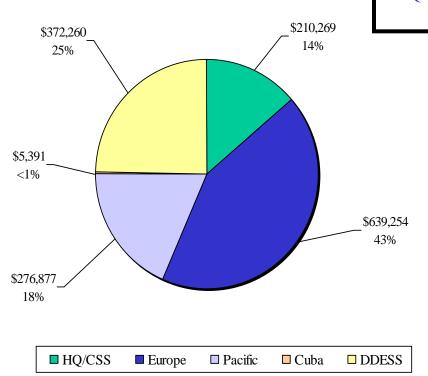
### O&M \$1,504,051

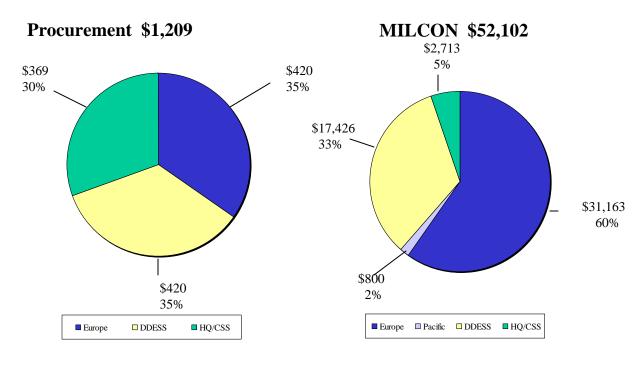
**Total Budget** 

**DoDEA:** \$ 1,557,362

DoDDS: \$ 953,905 DDESS: \$ 390,106

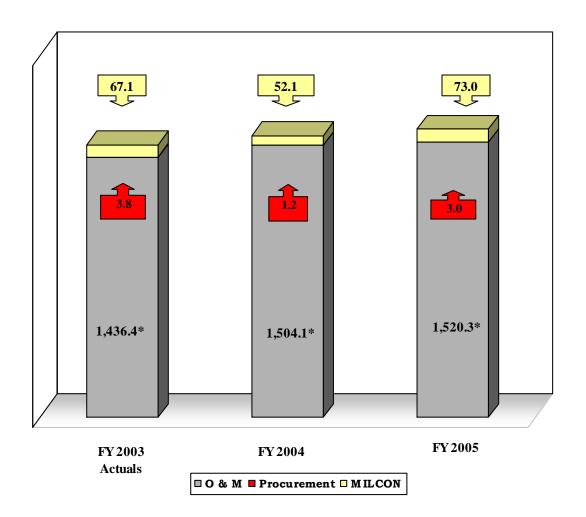
HQ/CSS: \$ 213,351





# **BUDGET TREND**

FY 2003 - FY 2005 (\$000)



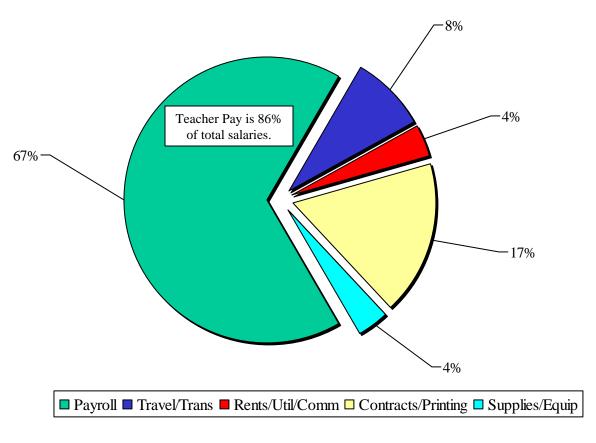
<sup>\*</sup> Direct & Reimbursable

Note: The FY 2004 budget represents an increase of 3% from the FY 2003 actuals. O&M increased by 5%, MILCON decreased by 22%, and Procurement decreased by 68%.

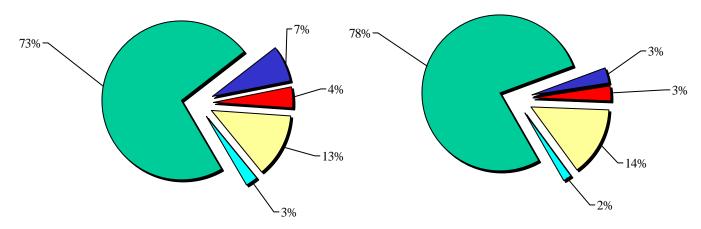
# **O&M BUDGET**

### By Object Class

Schools are labor intensive--67% of our budget is consumed by personnel costs.





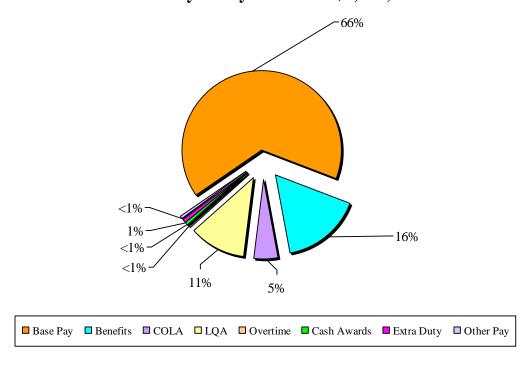


Note: Contracts include Sustainment.

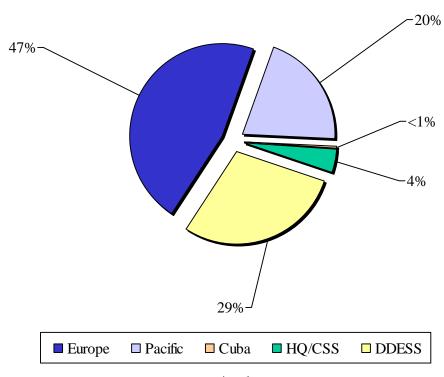
# PAYROLL

The DoDEA budget supports unique payroll costs required by law for overseas employees such as Living Quarters Allowance (LQA), Cost of Living Allowance (COLA), and differentials.

Total Payroll by Element: \$1,004,917



### **Total Payroll by Area**

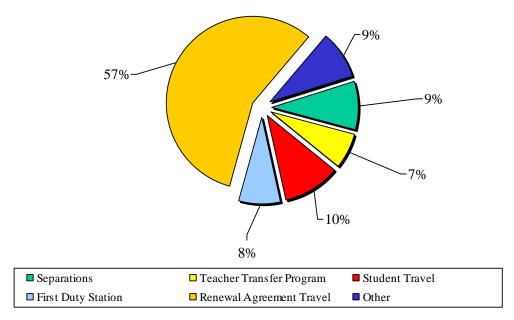


# PERMANENT CHANGE OF STATION

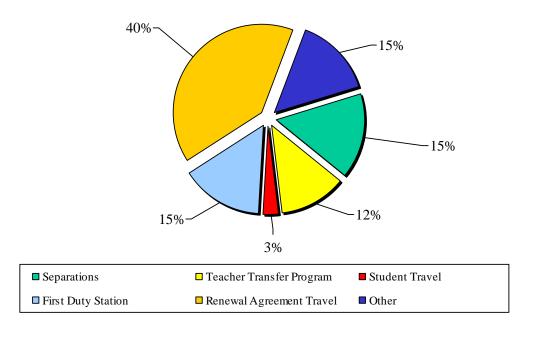
(\$000)

With the exception of the Teacher Transfer Program, the permanent change of station expenses are required by law.

**Total Estimated Orders: 4,564** 



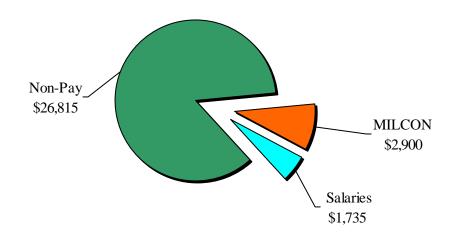
**Total Budget: \$32,768** 



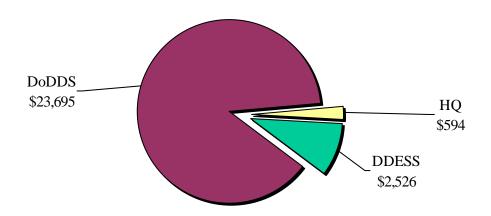
# **SAFETY AND SECURITY**

(\$000)

**Total Funding: \$31,450** 



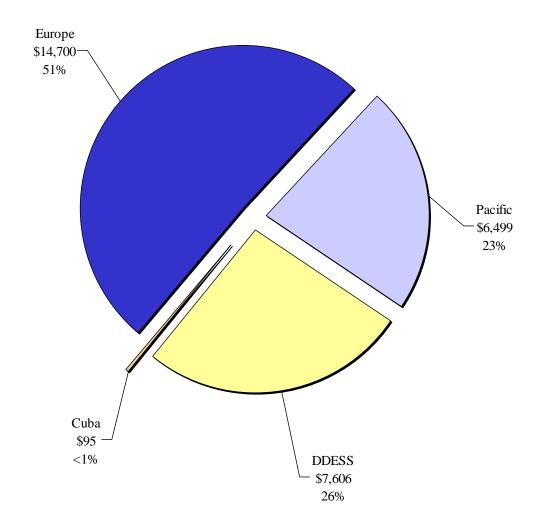
**O&M Non-Pay:** \$26,815



# TECHNOLOGY PROGRAM

(\$000)

Total Funding: \$28,900



<u>ACTIVITY</u>	% LANs Complete	% Internet <u>Complete</u>	Students per Educational Computer
DoDEA	99%	100%	2.3:1
DoDDS-E	100%	100%	3.1:1
DoDDS-P	100%	100%	1.7:1
DDESS	99%	100%	2.0:1

# PER PUPIL COSTS



DoDDS = \$13,502



DDESS = \$11,773



DoDEA = \$12,981



National (est.) = \$9,494\*

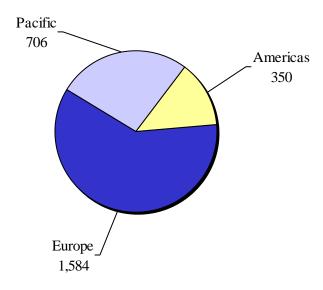
Note: Based on FY 2004 Performance Plan data. (Excludes costs associated with Non-DoDDS Tuition Program, DDESS Special Arrangements, Congressional and Office of the Secretary of Defense adjustments.)

\*Source: National Center for Education Statistics (NCES)

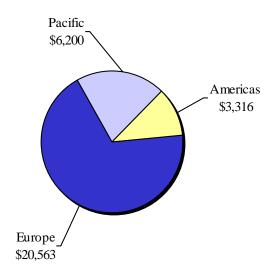
# NON-DODDS TUITION PROGRAM

(\$000)

Enrollment: 2,640



**Tuition: \$30,079** 



### **Average Tuition Per Student**

Europe \$12,982 Pacific \$8,782 Americas \$9,474

<sup>\*</sup>Excludes \$300 thousand for Non-DoDDS Tuition Study managed by Headquarters.

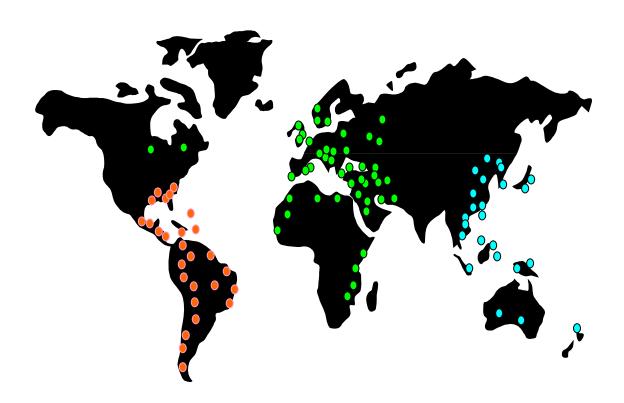
# **NON-DODDS TUITION PROGRAM**

### **Student Locations Worldwide**

Europe Pacific

0

Americas



# NON-DODDS TUITION PROGRAM

# **Student Locations Worldwide** (Countries)



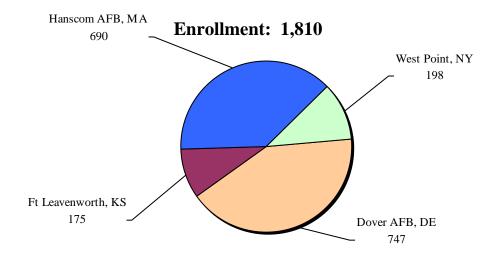
<u>Americas</u>	<u>Pacific</u>	<u>Europe</u>		
Andros Island	Australia	Armenia	Kenya	Georgia
Argentina	Bangladesh	Austria	Kuwait	Mali
Bahamas, Nassau	Burma	Azerbaijan	Kyrgyzstan	Togo
Bolivia	Cambodia	Belarus	Latvia	Tunisia
Brazil	China	Belgium	Lithuania	Turkey
Canada	Fiji	Botswana	Luxembourg	Turkmenistan
Chile	Hong Kong	Bulgaria	Macedonia	Uganda
Costa Rica	India	Cameroon	Madagascar	Ukraine
Ecuador	Indonesia	Canada	Malta	United Arab Emirates
El Salvador	Japan	Chad	Moldova	United Kingdom
Guatemala	Laos	Croatia	Morocco	United States
Honduras	South Korea	Cyprus	Mozambique	Uzbekistan
Jamaica	Malaysia	Czech Republic	Netherlands	Yugosalvia
Mexico	Mongolia	Denmark	Nigeria	Zambia
Netherlands Antilles	Nepal	Egypt	Norway	Zimbabwe
Nicaragua	New Zealand	Eritrea	Oman	
Panama	Philippines	Estonia	Poland	
Paraguay	Singapore	Ethiopia	Portugal	
Peru	Sri Lanka	Finland	Qatar	
Puerto Rico	Taiwan	France	Romania	
Uruguay	Thailand	Germany	Russia	
Venezuela	Vietnam	Ghana	Saudi Arabia	
		Greece	Senegal	
		Hungary	Slovenia	
		Ireland	South Africa	
		Israel	Spain	
		Italy	Sweden	
		Jordan	Switzerland	

Kazakhstan

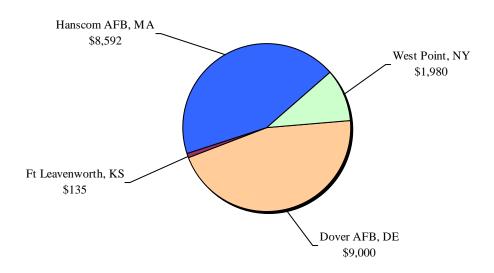
Syria Tanzania

# DOMESTIC SCHOOLS SPECIAL ARRANGEMENTS

(\$000)



### **Education/Transportation Services: \$19,707**



# Average Cost Per Student Delaware \$12,048 Kansas \$ 771 Massachusetts \$12,452 New York \$10,000

# SIGNIFICANT EXPENDITURES

		(\$000)	% of BUDGET
	CIVILIAN PAYROLL	1,004,917	67%
-	PCS	32,768	2%
	STUDENT COMMUTE	66,578	4%
	TEXTBOOK, SUPPLIES & OTHER CONTRACTS*	42,113	3%
	SAFETY AND SECURITY	26,815	2%
THE UNITED STRIPES OF AMERICA.	NON-DoDDS SCHOOLS TUITION**	30,379	2%
	SPECIAL ARRANGEMENT SCHOOLS	19,707	1%
	TECHNOLOGY***	28,900	2%
	DFAS SUPPORT	8,023	1%
	LEASES	9,428	1%

<sup>\*</sup>Includes textbooks for new curriculum implementation, replacement textbooks, school supplies and equipment.

Significant O&M Expenditures \$1,269,628 TOTAL O&M BUDGET \$1,504,051

<sup>\*\*</sup>Includes \$300K for HQ Study.

<sup>\*\*\*</sup>Includes T-1 Lines, WANs, LANs, ADP hardware/software maintenance, and Data Communication Network.

# FULL-TIME EQUIVALENTS (FTEs)

### **Distribution by Location**

DoDEA Management Headquarters	248
Consolidated School Support	183
DoDDS-Europe	6,047
DoDDS-Pacific	2,842
Cuba	51
DDESS	<u>4,498</u>
Total	13, 869

### **Distribution by Pay Plan**

Total	13,869
FN (Indirect)	<u>258</u>
FN (Direct)	92
TP**	9,658
WG	409
GS*	3,446
SES	6

<sup>\*</sup> Includes Aides

#### **Headquarters:**

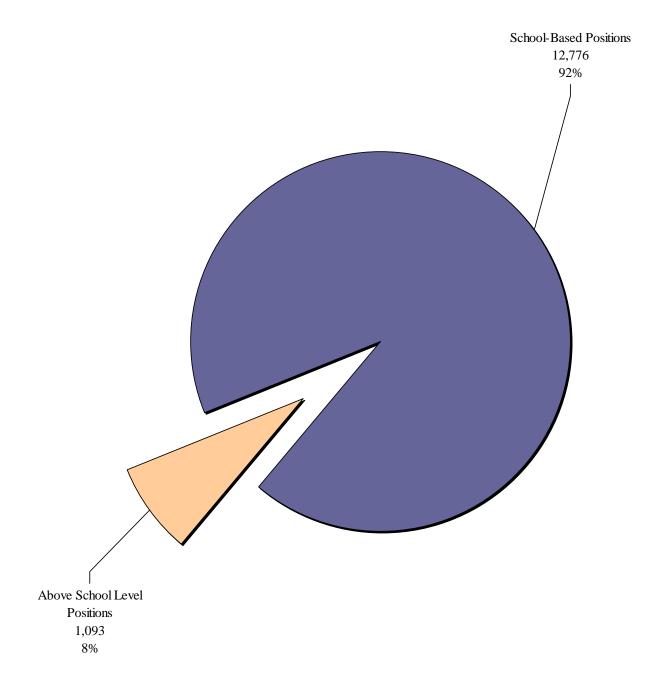
- Establish policies and practices
- Identify, secure and provide resources
- Establish standards
- Establish and implement accountability measures
- Provide Technical Assistance

#### **Consolidated School Support:**


- Personnel
- Procurement
- Financial
- Logistics
- Information Technology

<sup>\*\*</sup>Includes Substitutes

# **DISTRIBUTION OF FTEs**



Above School Level comprised of Director, Area Directors, and District Office Staffs



	<u>FY 2004</u>
	(\$000)
Office of the Director	,
Director's Travel	55
Director's Initiatives	<u>338</u>
Subtotal Office of the Director	393
Office of the Chief of Staff	
Operations:	
Programmatic Travel	73
Printing and Reproduction	10
ADP Commercial Services	99
Training	12
Supplies	21
Subscriptions	45
Other Equipment	110
ADP Equipment	27
ADP Software Maintenance	18
Non-DoDDS Schools	<u>300</u>
Subtotal Office of the Chief of Staff	715
Commercial Activities Program Office	
Operations:	
Training	32
Supplies/Government Purchase Card Purchases	7
Equipment	4
Commercial Activities:	
Logistics Studies	1,287
Studies Related Travel	<u>90</u>
<b>Subtotal Commercial Activities Program Office</b>	1,420

**FY 2004** (\$000)

**Equal Employment Opportunity Operations:** Programmatic Travel 40 **ADP** Equipment 4 EEOC Automatic System (Tracking System) 30 Awards (Internal/External) 4 **Training Materials** 10 **Publications and Online Services** 2 Training (EEO Personnel) 4 **Printing** 1 Furniture/Move 10 **Investigations/EEO Complaints:** Mediators 10 30 Contract Final Agency Decision Writers **Contract Counselors** 25 Investigators (OCI) 25 20 **Contract Investigators** 30 **Court Reporters** Legal Fees/Settlements 10 **Special Emphasis Program:** Sign Language Interpreters <u>2</u> **Subtotal Equal Employment Opportunity** 257 Office of Compliance and Assistance 13 Investigations 7 **Training** 5 **Supplies** Equipment 6 **Subtotal Office of Compliance and Assistance** 31

	<b>FY 2004</b>
	(\$000)
General Counsel	
<b>Headquarters Office Operations:</b>	
Programmatic Travel	16
Computerized Legal Research	35
Training	3
Supplies	1
Subscriptions	1
Pensacola Office Operations:	
Programmatic Travel	27
Administrative Travel	10
Communications	8
Utilities and Janitorial Services	10
Computerized Legal Research	2
Copier and Fax Machine Service Maintenance	2
Supplies	6
Subscriptions	10
Information on Technology Service	10
Postage	2
Subtotal General Counsel	143
Total Office of the Director	2,959

	<u><b>FY 2004</b></u> (\$000)
Associate Director for Education	(\$000)
Operations Operations	499
ACDE	144
Grants	74
High School Initiative	5,457
Technology Training in Military Schools	500
Lewis Center for Education Research	3,000
Professional Development Project	1,200
Mathematics & Tech Teachers Dev	1,000
i-SAFE	1,000
Jason Foundation	800
Justin I dundundin	000
<b>Education Operations</b>	
Leadership Training	796
DoDEA Recognition Programs	97
Social Studies & Policy	265
Sure Start/Preschool	238
Full Day Kindergarten/Reduced Class Size	1,243
ELA (Elementary)	294
ELA (Secondary)	327
Performing Arts (Music)	73
Visual Arts (Art)	5,370
Foreign Language/Host Nation	45
Distance Education	1,018
PE/Health	428
Science	19,040
Middle School	106
Gifted Education	259
Mathematics AVID/Program Support	589 685
Assessment	6,176
Accreditation	385
Accountability	235
Research & Evaluation English as a Second Language	225 81
Compensatory Education	300
Special Education	137
Special Education Initiative	14,900
Pupil Personnel Services  Pupil Personnel Technical Education	139
Business/Vocational/Technical Education Professional Technical Services	547 2,562
Cisco Academies	708
Information Centers	1,470
School Information Systems	<u>2,584</u>

	<b>FY 2004</b>
	(\$000)
nan Resources Center	
Operations:	
Professional Support Services (NASDTEC, IPMA, DFAS, CASU)	315
Other Services/Personnel Network (PNET) On-Line Research	Ģ
Administrative Travel	85
Training	37
Supplies	90
ADP Software	10
Subscriptions	40
Personnel Programs:	
Educator Career Program (ECP)	45
Teacher Recruitment Visits	60
Other Teach Recruitment Activities	5:
Teacher Recruitment and Advertisements	4
Classification Program	1
Union Travel	3
Background Checks	30
Arbitration Fees	32:
Personnel Automation Systems:	
ESI Retirement Calculator	2:
EB Tech- Electronic Official Personnel File (EOPF)	7.
Orig Publisher Software	5
DoDEA Software Maintenance	2
Modern System (Army Support)	1,30
Modern System (PC Replacement)	14
DCPDS Lifecycle Replacement	50
RESUMIX for GS Recruiting	16
Employee Applicant System Support	20
Legacy DCPDS Data Storage/Retrieval	3
Employee Benefits Information System	9
Modern System Business Objects Licenses (Software)	<u>4</u>
Subtotal Human Resources Center	4,10

	<b>FY 2004</b>
	(\$000)
Office of Communications/Public Affairs Office	
Operations:	
Programmatic Travel	52
Contract (Sign Language Interpreter)	35
Printing and Reproduction	20
ADP Hardware Maintenance	10
Training	15
Supplies	20
Web Server Contract	200
ADP Supplies	10
Subscriptions	1
Equipment	<u>40</u>
Subtotal Office of Communications/Public Affairs	403

Associate Director for Financial and B ADFBO Office Operations	-	<b>FY 2004</b> (\$000) 733
FDK/RPTR Initiatives (DoDDS a	nd DDESS)	<u>5,394</u>
<b>Subtotal Associate Director for Finance</b>	ial and Business Operations	6,127
Office of the Comptroller		
Programmatic Travel		76
Budget Officers/Accounting Conferences		76
Budget/Accounting Software Development		1,500
Supplies		10
Equipment		51
Printing and Reproduction		10
Contract Services		733
Training		41
Interest Penalty Payments (DFAS	)	203
Defense Finance and Accounting	Service (DFAS)	<u>6,922</u>
Subtotal Office of the Comptroller		9,622
<b>Logistics Division</b>		
Operations:		
Travel		61
Training		20
ADP Equipment Leases/Maintena	ance	10
<b>HQ Facility Operations:</b>		
Equipment Leases/Maintenance		223
Supplies		325
Postage		203
Leases (Webb Building)		2,644
Sustainment, Restoration, and Modernization		102
Programs:		
Student Meal Subsidies		1,834
Hazardous Material Abatement		1,874
MILCON Prioritization Meeting		20
Defense Property Accountability System (DPAS)		80
DoDEA Facilities Condition Study		1,868
DoDEA Facilities Management Database		812
DDRV ISSA (Freight Transporta	cion Support)	<u>61</u>
<b>Subtotal Logistics Division</b>	B - 7	10,137

	<u>FY 2004</u> (\$000)
<b>Procurement Division</b>	(\$000)
Operations:	
Programmatic Travel	151
Transportation	3
Rents/Utilities/Communications	42
Printing/Reproduction	12
Contractual Services	518
Supplies & Materials	40
Equipment	44
<b>Subtotal Procurement Division</b>	810
Information Technology Division	
Logistical Support/Telephones	510
Operations	177
ADP Hardware/Software Maintenance and Upgrades	2,478
Communications Network (includes SIPRNet)	2,129
Standard Software/Training	65
Video Teleconferencing Communications	173
Information Assurance (includes Public Key Infrastructure)	<u>595</u>
Subtotal Information Technology Division	6,127

	<b>FY 2004</b>
	(\$000)
Office of Safety & Security (OSS)	
OSS Program Management & Planning:	50
Programmatic Travel	52
Program Management Contracts	374
HQ Security Contracts	35
Training	70
Supplies	17
Equipment	65
DoDDS-Europe Safety & Security (S&S) Program Management & Planning:	
Programmatic Travel	156
Management & Planning Contracts	230
Physical Security Contracts	5,953
AVL & BSAP Transportation Security	11,917
Training	26
Supplies	4
Equipment	18
DoDDS-Pacific Safety & Security (S&S) Program Management & Planning:	
Programmatic Travel	104
Management & Planning Contracts	48
Physical Security Contracts	1,424
•	,
AVL & BSAP Transportation Security	3,883
Training	8
Supplies	6
Equipment	12

# **DODEA HEADQUARTERS**

	<u>FY 2004</u> (\$000)
	(1)
DDESS Safety & Security (S&S) Program Management & Planning:	50
Programmatic Travel	52
Management & Planning Contracts	26
Physical Security Contracts	1,736
AVL & BSAP Transportation Security	700
Training	4
Supplies	2
Equipment	<u>6</u>
Subtotal Office of Safety & Security (OSS)	26,928
<b>Total Associate Director for Financial and Business Operations</b>	59,751
OTHER:	
<b>Educational Opportunities Directorate</b>	
Operations	<u>493</u>
<b>Total Educational Opportunities Directorate</b>	493
Centrally Managed Accounts	
Payroll*	44,667
Permanent Change of Station (PCS)	32,768
<b>Total Centrally Managed Accounts</b>	77,435

<sup>\*</sup> Includes payroll for HQ, CSS, and DoDDS Cuba.



	<u>FY 2004</u>
	(\$000)
Office of the Director	120
Operations	129
Personnel Operations	156
<b>Procurement Operations</b>	64
Fiscal Operations	
Civilian (U.S.) Pay	456,393
Local National (LN) Pay	9,476
Non-DoDDS Schools Tuition	20,563
Administrative	196
<b>Logistics Operations</b>	
Facilities Support	197
Facilities Sustainment	13,828
Facility Recapitilaization (Restoration/Modernization)	2,762
Hazardous Material Abatement	1,574
Logistics Support	600
Custodial Services	102
Vehicle Operations and Maintenance	104
Transportation (Drayage)	1,400
Administrative	237
Transfer from Procurement Appropriation	1,100
Information Technology Operations	
ADP Hardware/Software Maintenance	4,200
T-1 Lines	5,064
Software Program Management	46

	<b>FY 2004</b>
	(\$000)
<b>Information Technology Operations (Continued)</b>	
Technology Initiatives	8,138
Administrative	54
<b>Education Operations</b>	
Reading Improvement/Reading Recovery	85
Fine Arts	79
Music	38
Gifted Education (formerly TAG)	150
Foreign Languages	9
Physical Education/Health	21
Athletic Programs	511
JROTC	76
Professional Technical Studies	28
Extra/Co-Curricular Programs	381
Outdoor Education (Hinterbrand Lodge)	61
Computer Education	24
Special Education (Includes Assistive Tech)	150
Counseling and Guidance Services	7
Health Services	173
Psychological Services	83
Educational Media Center Services and Automation	110
School Improvement Program (SIP)	42
Community Relations/Partnerships	5
Staff Development	180
Student Athletic Travel - Area Events	420
Student Activities Travel	320
IT-Student Information/Data Management	97
JASON Project	86
Administrative	<u>81</u>
Subtotal Office of the Director, DoDDS Europe	529,600

	FY 2004
Europa Districts	(\$000)
Europe Districts	
Bavaria:	
Travel	427
Student Transportation	7,687
Transportation of Goods	155
Utilities, Rents and Communication	1,957
Printing	132
Contracts	4,897
Facility Repair and Maintenance (Sustainment)	2,175
Supplies	1,752
Equipment	<u>39</u>
Total Bavaria Funding	19,221
Heidelberg:	
Travel	359
Student Transportation	8,868
Transportation of Goods	209
Utilities, Rents and Communication	2,386
Printing	187
Contracts	4,561
Facility Repair and Maintenance (Sustainment)	2,335
Supplies	1,923
Equipment	<u>24</u>
Total Heidelberg Funding	20,852

	FY 2004
	(\$000)
Europe Districts (Continued)	
Isles:	
Travel	1,232
Student Transportation	9,169
Transportation of Goods	52
Utilities, Rents and Communication	2,419
Printing	57
Contracts	5,564
Facility Repair and Maintenance (Sustainment)	1,220
Supplies	2,423
Equipment	<u>83</u>
Total Isles Funding	22,219
Kaiserslautern:	
Travel	377
Student Transportation	7,812
Transportation of Goods	6
Utilities, Rents and Communication	2,499
Printing	4
Contracts	4,872
Facility Repair and Maintenance (Sustainment)	2,223
Supplies	1,952
Equipment	<u>23</u>
Total Kaiserslautern Funding	19,768

	<u>FY 2004</u>
	(\$000)
<b>Europe Districts (Continued)</b>	
Mediterranean:	
Travel	1,440
Student Transportation	11,320
Transportation of Goods	218
Utilities, Rents and Communication	7,217
Printing	60
Contracts	4,738
Sustainment, Restoration and Modernization	1,309
Supplies	1,244
Equipment	<u>48</u>
Total Mediterranean Funding	27,594
Subtotal European Districts	109,654
Total Director, DoDDS Europe	639,254

NOTE: PCS costs are centrally managed at Headquarters DoDEA. Excludes: Headquarters-managed programs, e.g., travel, textbook implementation, full-day kindergarten, etc.

**Enrollment:** 47,563

**Full Time Equivalents (FTEs):** 

Office of the Director, DoDDS Europe 214

**Europe Districts:** 

Bavaria 1,230
Heidelberg 1,372
Isles 1,008
Kaiserslautern 1,336

Mediterranean <u>887</u> **Total FTEs: 6,047** 

Memo:

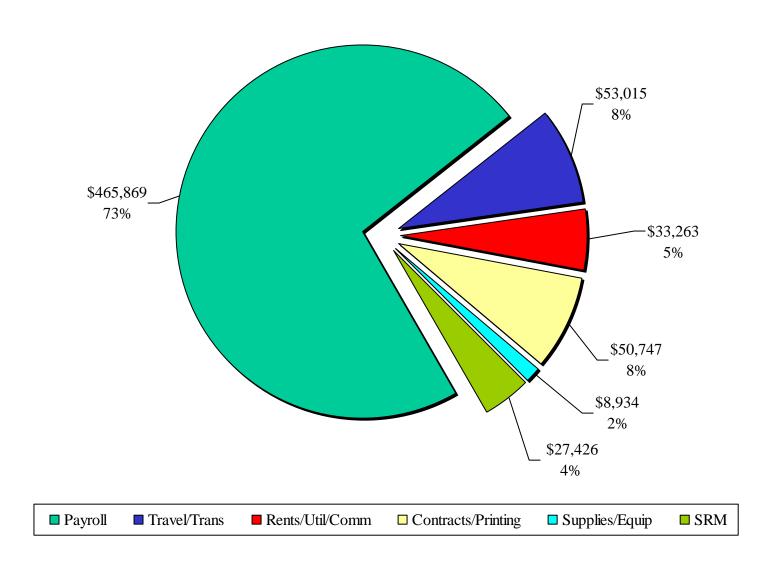
Above School Level\* 500 (8%) School-Based 5,547 (92%)

Note: Enrollment data as of September 30, 2003.

<sup>\*</sup>Above School Level comprised of Area Director and District Office Staffs

## O&M BUDGET

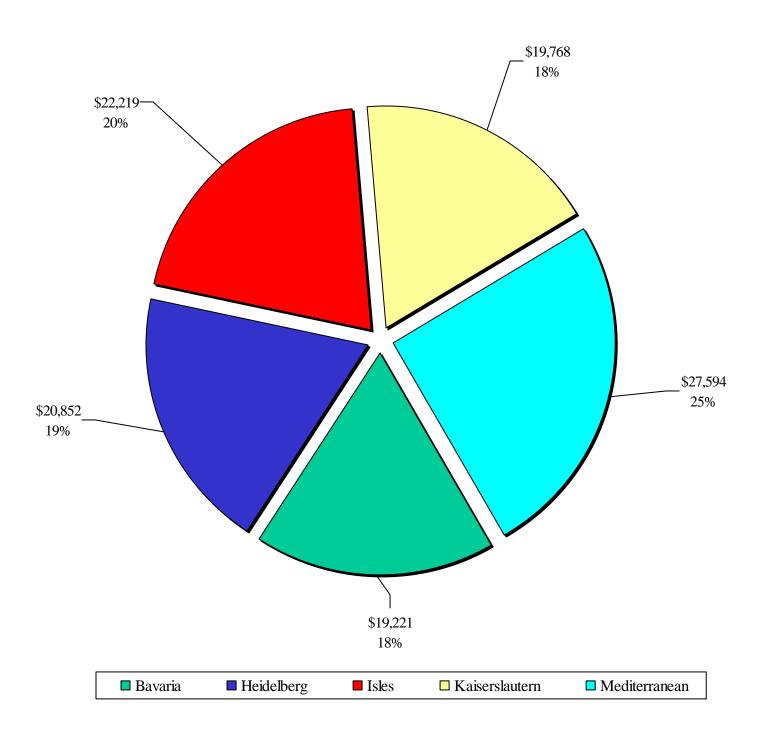
By Object Class (\$000)




Total: \$639,254

# O&M BUDGET BY DISTRICT

(\$000)



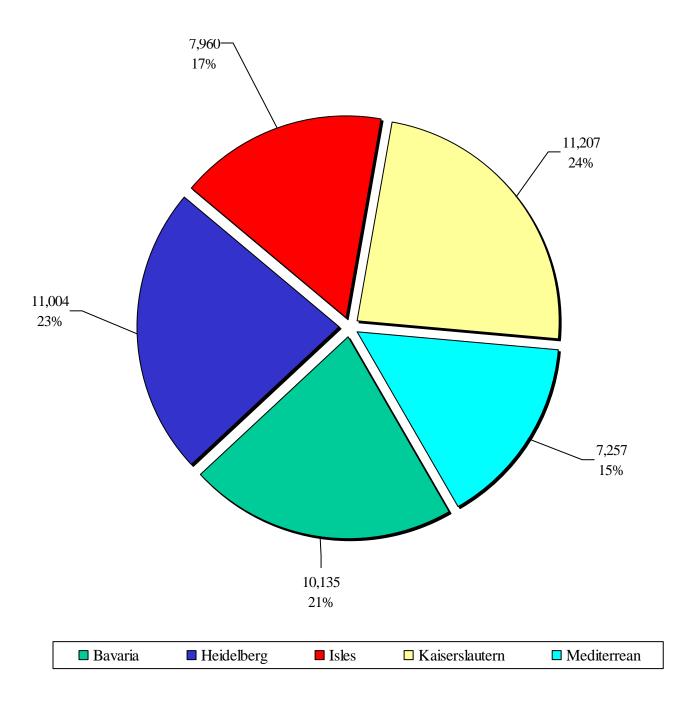
Total: \$109,654



# LOCATIONS OF DODEA SCHOOLS EUROPE



### ENROLLMENT BY DISTRICT



**Total: 47,563** 

Note: Enrollment data as of September 30, 2003. Pre-K includes Sure Start programs.

### **BAVARIA DISTRICT**

#### **Elementary Schools**

Ansbach ES (K-6, 279 students)

Bad Kissingen ES (SS\*-5, 118 students)

Bamberg ES (SS-6, 692 students)

Boeblingen ES (K-6, 247 students)

Grafenwoehr ES (K-6, 345 students)

Hohenfels ES (SS-6, 498 students)

Illesheim ES (SS-6, 259 students)

Kitzingen ES (SS-5, 643 students)

Patch ES (K-6, 455 students)

Rainbow ES (SS-6, 285 students)

Robinson Barracks ES (K-6, 271 students)

Schweinfurt ES (SS-5, 725 students)

Vilseck ES (SS-6, 740 students)

Wuerzburg ES (SS-4, 726 students)

#### **Elementary/Middle School**

Garmisch ES/MS (K-8, 138 students)

#### Middle Schools

Schweinfurt MS (Gr 6-8, 244 students)

Wuerzburg MS (Gr 5-8, 675 students)

### **High Schools**

Ansbach HS (Gr 7-12, 295 students)

Bamberg HS (Gr 7-12, 308 students)

Hohenfels HS (Gr 7-12, 276 students)

Patch HS (Gr 7-12, 621 students)

Vilseck HS (Gr 7-12, 538 students)

Wuerzburg HS (Gr 9-12, 607 students)

#### **Unit School**

Bad Aibling ES/HS (K-12, 150 students)

<sup>\*</sup> SS: Sure Start Program

### HEIDELBERG DISTRICT

### **Elementary Schools**

Argonner ES (SS\*-5, 487 students)

Aukamm ES (K-5, 243 students)

Babenhausen ES (K-5, 186 students)

Bad Nauheim ES (K-6, 152 students)

Butzbach ES (SS-6, 345 students)

Darmstadt ES (SS-5, 442 students)

Dexheim ES (K-6, 84 students)

Gelnhausen ES (SS-5, 240 students)

Giessen ES (SS-6, 322 students)

Hainerberg ES (SS-5, 825 students)

Mannheim ES (SS-5, 1,073 students)

Mark Twain ES (1-5, 240 students)

Patrick Henry ES (SS-5, 1,067 students)

Sportfield ES (SS-5, 324 students)

### **Elementary/Middle Schools**

Halvorsen/Tunner ES/MS (K-8, 333 students)

#### Middle Schools

Darmstadt MS (Gr 6-8, 169 students)

Hanau MS (Gr 6-8, 419 students)

Heidelberg MS (Gr 6-8, 670 students)

Mannheim MS (Gr 6-8, 409 students)

Wiesbaden MS (Gr 6-8, 484 students)

#### **High Schools**

Giessen HS (Gr 7-12, 331 students)

Hanau HS (Gr 9-12, 336 students)

Heidelberg HS (Gr 9-12, 755 students)

Mannheim HS (Gr 9-12, 360 students)

Wiesbaden HS (Gr 9-12, 708 students)

<sup>\*</sup>SS: Sure Start Program

### ISLES DISTRICT

### **Elementary Schools**

Alconbury ES (SS\*-6, 286 students)

Croughton ES (SS-6, 126 students)

Feltwell ES (SS-5, 376 students)

Iceland ES (SS-6, 544 students)

Lajes ES (SS-6, 328 students)

Lakenheath ES (SS-3, 828 students)

SHAPE ES (K-6, 633 students)

West Ruislip ES (K-6, 184 students)

#### **Intermediate School**

Liberty Intermediate (Gr 4-5, 426 students)

#### Middle School

Lakenheath MS (Gr 6-8, 703 students)

#### **High Schools**

Alconbury HS (Gr 7-12, 214 students)

Iceland HS (Gr 7-12, 216 students)

Lajes HS (Gr 7-12, 150 students)

Lakenheath HS (Gr 9-12, 665 students)

London Central HS (Gr 7-12, 364 students)

SHAPE HS (Gr 7-12, 580 students)

#### **Unit Schools**

Bahrain ES/HS (SS-12, 737 students)

Brussels ES/HS (K-12, 310 students)

Menwith Hill ES/HS (K-12, 290 students)

<sup>\*</sup>SS: Sure Start Program

### KAISERSLAUTERN DISTRICT

#### **Elementary Schools**

AFNORTH ES (Pre K-6, 348 students)

Bitburg ES (SS\*-4, 404 students)

Geilenkirchen ES (K-6, 225 students)

Kaiserslautern ES (K-5, 641 students)

Kleine Brogel ES (K-6, 33 students)

Neubruecke ES (K-6, 193 students)

Ramstein ES (SS-2, 822 students)

Sembach ES (SS-3, 331 students)

Smith ES (SS-6, 516 students)

Spangdahlem ES (SS-4, 472 students)

Vogelweh ES (SS-5, 339 students)

Volkel ES (K-6, 56 students)

Wetzel ES (SS-6, 490 students)

#### **Intermediate School**

Ramstein Intermediate (Gr 3-5, 835 students)

### **Elementary/Middle School**

Landstuhl ES/MS (K-8, 863 students)

#### Middle Schools

Bitburg MS (Gr 5-8, 264 students)

Kaiserslautern MS (Gr 6-8, 384 students)

Ramstein MS (Gr 6-8, 768 students)

Sembach MS (Gr 4-8, 336 students)

Spangdahlem MS (Gr 5-8, 264 students)

### **High Schools**

AFNORTH HS (Gr 7-12, 309 students)

Baumholder HS (Gr 7-12, 441 students)

Bitburg HS (Gr 9-12, 347 students)

Kaiserslautern HS (Gr 9-12, 558 students)

Ramstein HS (Gr 9-12, 968 students)

<sup>\*</sup>SS: Sure Start Program

### MEDITERRANEAN DISTRICT

#### **Elementary Schools**

Aviano ES (SS\*-6, 759 students)

Incirlik ES (SS-6, 347 students)

Naples ES (SS-6, 965 students)

Rota ES (SS-6, 585 students)

Sigonella ES (SS-5, 647 students)

Vicenza ES (SS-6, 597 students)

#### **Elementary/Middle Schools**

Gaeta ES/MS (K-8, 193 students)

La Maddalena ES/MS (K-8, 261 students)

Sevilla ES/MS (K-8, 50 students)

Verona ES/MS (K-8, 56 students)

#### Middle School

Aviano MS (Gr 6-8, 289 students)

### Middle/High School

Sigonella MS/HS (Gr 6-12, 458 students)

### **High Schools**

Aviano HS (Gr 9-12, 263 students)

Incirlik HS (Gr 7-12, 192 students)

Naples HS (Gr 7-12, 561 students)

Rota HS (Gr 7-12, 327 students)

Vicenza HS (Gr 7-12, 294 students)

#### **Unit Schools**

Ankara ES/HS (K-12, 252 students)

Livorno ES/HS (K-12, 161 students)

<sup>\*</sup>SS: Sure Start Program



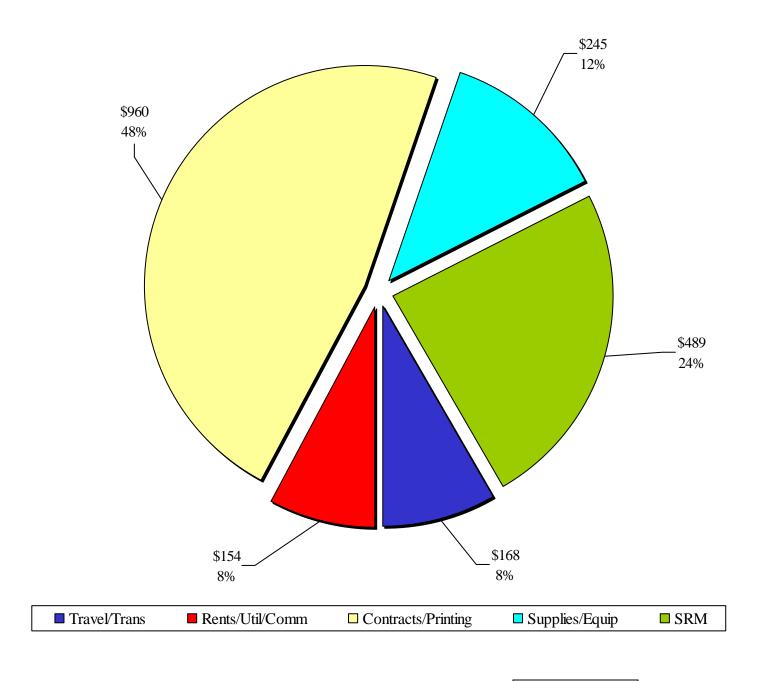
# **DoDDS CUBA**

		<u>FY 2004</u>
		(\$000)
DoDDS Cuba		
Travel		41
Student Transportation		127
Utilities, Rents and Communication		122
Printing		40
T-1 Lines		32
Technology Initiatives Contracts		63 857
Restoration and Modernization		132
Sustainment		357
Supplies		212
Equipment		<u>33</u>
Total DoDDS Cuba		2,016
Enrollment	374	
Unit School W.T. Sampson ES/HS (SS*-12; 374 students)		
Full Time Equivalents (FTEs)	51	

Notes: Payroll and PCS costs are centrally managed at Headquarters DoDEA. Excludes Headquarters-managed programs, e.g., travel, security, anti-terrorism, etc. Enrollment data as of September 30, 2003. \*SS: Sure Start Program

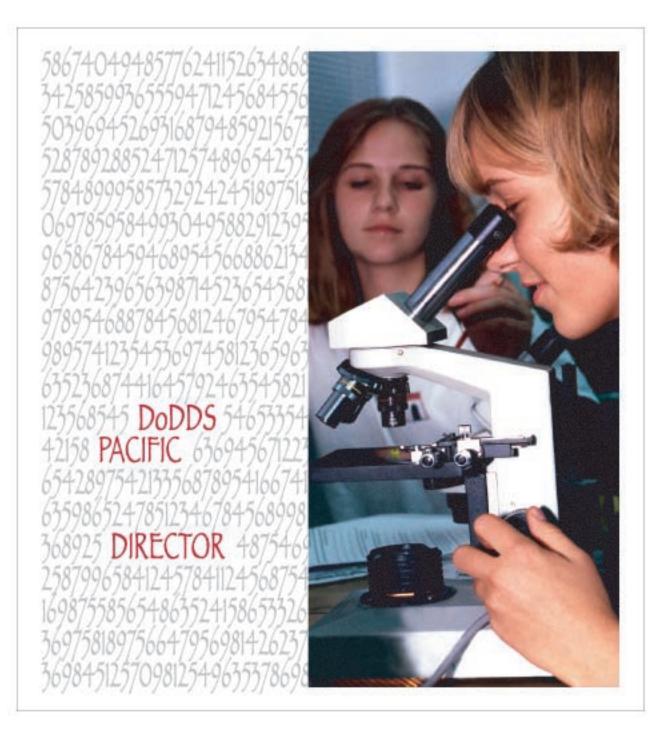
## **O&M BUDGET**

By Object Class (\$000)



Note: Excludes payroll.

**Total: \$2,016** 



# **DIRECTOR, DoDDS PACIFIC**

	<u>FY 2004</u>
	(\$000)
Office of the Director	
PBAC Initiatives	1,200
Area Office Operations	700
Galena IDEA	5,000
<b>Education Division Operations</b>	517
Personnel Division Operations	200
Fiscal Operations	
Operations	500
Civilian (U.S.) Pay	203,640
Local National (LN) Pay	800
Non-DoDDS Schools Tuition	6,200
Staff Assistance Visits	60
<b>Logistics Operations</b>	
Hazardous Material Abatement	771
Logistics Support/Facility Lease	215
Sustainment	10,042
Restoration and Modernization	2,403
Warehouse Operations	175
Information Technology Operations	
Operations	1,400
Technology Initiatives	4,799
ADP Hardware/Software Maintenance	110
ITSS Contract and Operations	2,700
Communication Network T-1 Lines	1,700

# **DIRECTOR, DoDDS PACIFIC**

	<u><b>FY 2004</b></u> (\$000)
	(\$000)
<b>Procurement Operations</b>	50
PACTMO Operations	
Daily Student Commuting	7,335
Extra/Co-Curricular Transportation Special Education Transportation	2,080 410
	250
Other Transportation Operations	1,11 <u>0</u>
Operations	<u>1,110</u>
Subtotal Office of the Director	254,367
Pacific Districts	
Japan:	
Travel	1,046
Student Transportation	795
Transportation of Goods	37
Utilities, Rents and Communication	1,926
Printing	52
Contracts	3,390
Repair and Maintenance	1,155
Supplies	<u>2,229</u>
Total Japan Funding	10,630
Korea:	
Travel	700
Utilities, Rents and Communication	449
Printing	162
Contracts	352
Repair and Maintenance	880
Supplies	778
Equipment	<u>39</u>
Total Korea Funding	3,360

### **DIRECTOR, DoDDS PACIFIC**

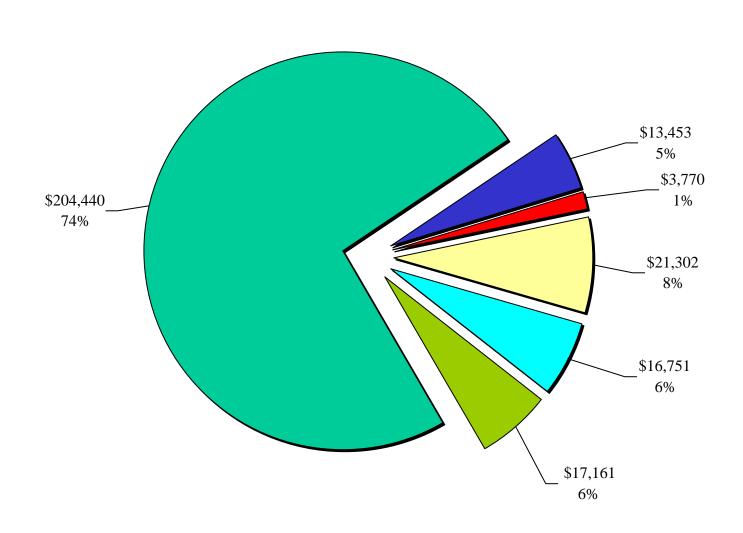
			<u><b>FY 2004</b></u> (\$000)
<b>Pacific Districts (Continued)</b>			
Okinawa:			
Travel			650
Transportation of Goods			90
Utilities, Rents and Communication			1,180
Printing			70
Contracts			2,570
Repair and Maintenance			1,910
Supplies			1,500
Equipment			<u>550</u>
<b>Total Okinawa Funding</b>			8,520
Subtotal Pacific Districts			22,510
Total Director, DoDDS Pacific			276,877
<b>Enrollment:</b>	23,047		
Full Time Equivalents (FTEs):			
Office of the Director, DoDDS Pacific	169		
Pacific Districts:			
Japan	1,250		
Korea	455		
Okinawa	<u>968</u>		
Total FTEs	2,842		
Memo:			
Above School Level*	169	(6%)	
School-Based	2,673	(94%)	


<sup>\*</sup>Above School Level comprised of Area Director and District Office Staffs

Notes: PCS costs are centrally managed at Headquarters DoDEA. Excludes: Headquarters-managed programs, e.g., travel, textbook implementation, full-day kindergarten, etc. Enrollment data as of September 30, 2003.

### **O&M BUDGET**

By Object Class (\$000)

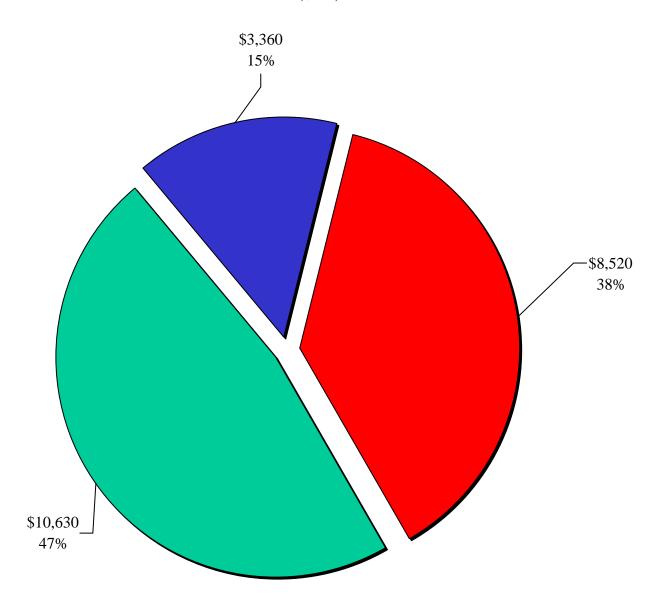




**Total: \$276,877** 

# O&M BUDGET BY DISTRICT

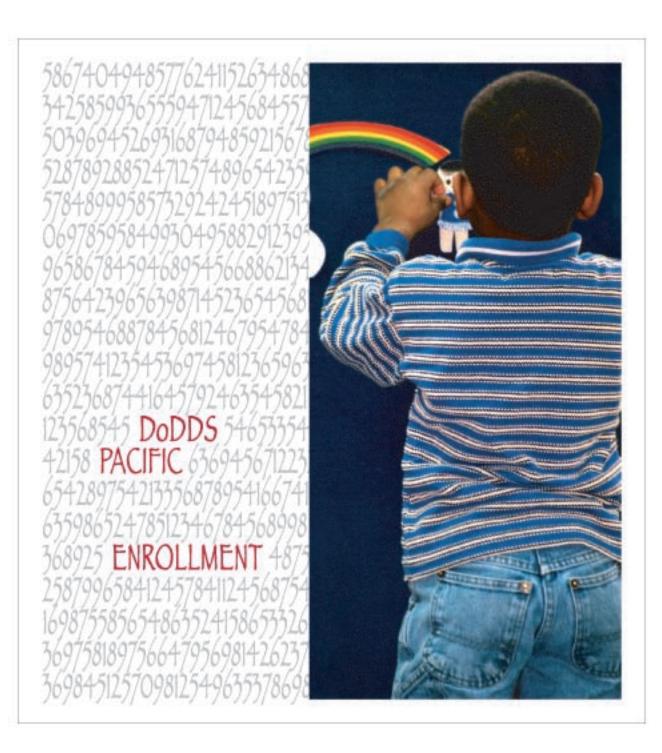
(\$000)





**Total: \$22,510** 

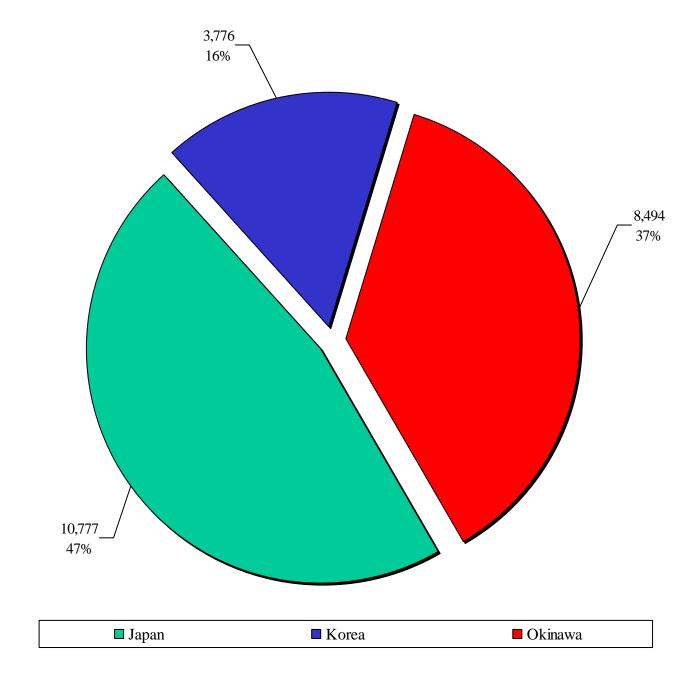
Notes: Excludes Director-managed programs, e.g., payroll, antiterrorism/force protection, information technology, etc.



# LOCATIONS OF DODEA SCHOOLS PACIFIC



## **ENROLLMENT BY DISTRICT**



**Total: 23,047** 

Note: Enrollment data as of September 30, 2003.

## **JAPAN DISTRICT**

### **Elementary Schools**

Arnn ES (Pre-K-6, 494 students)

Byrd ES (Pre-K-5, 142 students)

Cummings ES (SS\*-6, 406 students)

Darby ES (SS-6, 356 students)

Ikego ES (K-3, 462 students)

Lanham ES (SS-6, 703 students)

Perry ES (SS-6, 509 students)

Sasebo ES (SS-6, 271 students)

Sollars ES (SS-6, 892 students)

Sullivans ES (SS-5, 1,316 students)

Yokota East ES (K-5,720 students)

Yokota West ES (SS-5, 442 students)

#### Middle Schools

Yokosuka MS (Gr 6-8, 717 students)

Yokota MS (Gr 6-8, 448 students)

### **High Schools**

Edgren HS (Gr 7-12, 572 students)

King HS (Gr 7-12, 341 students)

Kinnick HS (Gr 9-12, 601 students)

Perry HS (Gr 7-12, 252 students)

Yokota HS (Gr 9-12, 409 students)

Zama HS (Gr 7-12, 724 students)

<sup>\*</sup>SS: Sure Start Program

### **KOREA DISTRICT**

### **Elementary Schools**

Camp Humphreys American ES (K-6, 92 students)
Joy ES (K-6, 28 students)
Osan ES (SS\*-6, 351 students)
Seoul ES (SS-5, 1,089 students)

#### **Middle School**

Seoul MS (Gr 6-8, 556 students)

### **High Schools**

Osan HS (Gr 7-12, 286 students) Seoul HS (Gr 9-12, 654 students)

#### **Unit Schools**

Pusan ES/HS (Pre-K-12, 181 students)
Taegu ES/HS (SS-12, 539 students)

\*SS: Sure Start Program

### **OKINAWA DISTRICT**

### **Elementary Schools**

Bechtel ES (SS\*-6, 923 students)

Earhart ES (Gr 4-6, 403 students)

Hope ES (SS-3, 727 students)

Kadena ES (SS-6, 1,015 students)

Killin ES (SS-6, 677 students)

Kinser ES (SS-6, 607 students)

Stearley Heights ES (K-6, 555 students)

Zukeran ES (SS-6, 763 students)


#### **Middle Schools**

Kadena MS (Gr 7-8, 651 students) Lester MS (Gr 7-8, 564 students)

### **High Schools**

Kadena HS (Gr 9-12, 950 students) Kubasaki HS (Gr 9-12, 659 students)

\*SS: Sure Start Program



# **DIRECTOR, DDESS**

	<b>FY 2004</b>
	(\$000)
Office of the Director	
Area Service Center	167
Centrally Managed	
Pay	5,700
Workmen's Compensation	869
Defense Finance and Accounting Service (DFAS)	1,101
Special Arrangements	19,707
Permanent Change of Station	550
Sustainment	9,370
Restoration and Modernization	192
Hazardous Material Abatement	1,005
Technology Initiatives	5,161
T-1 Lines	1,204
Non-DoD Schools Tuition (Americas)	3,316
Records Management	<u>53</u>
Subtotal Office of the Director	48,395

# **DIRECTOR, DDESS**

	FY 2004
	(\$000)
DDESS Districts:	
Georgia/Alabama District	
Fort Benning Schools	
Pay	27,311
Student Transportation	961
Utilities, Rents and Communication	274
Printing	92
Supplies	437
Equipment	<u>146</u>
<b>Subtotal Fort Benning Schools Funding</b>	29,221
Robins School:	
Pay	4,381
Student Transportation	171
Utilities, Rents and Communication	82
Printing	5
Supplies	68
Equipment	<u>22</u>
Subtotal Robins Schools Funding	4,729

	<u>FY 2004</u>
	(\$000)
DDESS Districts (Continued)	
Fort Rucker Schools:	
Pay	7,016
Student Transportation	200
Utilities, Rents and Communication	112
Printing	36
Supplies	143
Equipment	<u>48</u>
<b>Subtotal Fort Rucker Schools Funding</b>	7,555
Maxwell School	
Pay	3,945
Student Transportation	96
Utilities, Rents and Communication	119
Supplies	79
Equipment	<u>26</u>
Subtotal Maxwell School Funding	4,265
Total Georgia/Alabama District	45,770

	<u>FY 2004</u>
	(\$000)
DDESS Districts (Continued):	
Guam District:	
Pay	19,802
Travel	900
Student Transportation	928
Utilities, Rents and Communication	1,609
Printing	57
Sustainment	261
Supplies	384
Equipment	<u>112</u>
<b>Total Guam District Funding</b>	24,053
Kentucky District*	
Kentucky District Office	
Pay	1,020
Supplies	<u>10</u>
Subtotal Kentucky District Office Funding	1,030

<sup>\*</sup>Includes Community Superintendent's Offices

	<u>FY 2004</u>
	(\$000)
<b>DDESS Districts (Continued):</b>	
Fort Campbell Schools	
Pay	36,241
Student Transportation	1,668
Utilities, Rents and Communication	697
Printing	151
Sustainment	32
Supplies	632
Equipment	<u>210</u>
<b>Subtotal Fort Campbell Schools Funding</b>	39,631
Fort Knox Schools	
Pay	28,521
Student Transportation	778
Utilities, Rents and Communication	739
Printing	15
Sustainment	3
Supplies	425
Equipment	<u>142</u>
Subtotal Fort Knox Schools Funding	30,623
Total Kentucky District	71,284

	<u>FY 2004</u>
	(\$000)
<b>DDESS Districts (Continued):</b>	
North Carolina District*	
North Carolina District Office:	
Pay	1,020
Supplies	<u>10</u>
Subtotal North Carolina District Funding	1,030
Camp LeJeune Schools:	
Pay	30,107
Student Transportation	319
Utilities, Rents and Communication	760
Printing	116
Sustainment	41
Supplies	496
Equipment	<u>166</u>
<b>Subtotal Camp LeJeune Schools Funding</b>	32,005

<sup>\*</sup>Includes Community Superintendent's Office

<del></del>	FY 2004
	(\$000)
DDESS Districts (Continued):	
Fort Bragg Schools*:	
Pay	34,535
Student Transportation	1,698
Utilities, Rents and Communication	1,701
Printing	441
Sustainment	25
Supplies	671
Equipment	<u>224</u>
Subtotal Fort Bragg Schools Funding	39,295
Total North Carolina District	72,330
Puerto Rico District Puerto Rico Schools:	
Pay	33,675
Student Transportation	1,035
Utilities, Rents and Communication	2,235
Printing	70
Contracts	12,000
Sustainment	765
Supplies	491
Equipment	<u>163</u>
Total Puerto Rico Schools Funding	50,434

<sup>\*</sup>Includes Community Superintendent's Offices

	FY 2004
	(\$000)
DDESS Districts (Continued)	
South Carolina/Fort Stewart District	
Fort Jackson Schools:	
Pay	9,382
Utilities, Rents and Communication	91
Sustainment	5
Supplies	115
Equipment	<u>38</u>
Subtotal Fort Jackson Schools Funding	9,631
Laurel Bay Schools:	
Pay	8,690
Student Transportation	461
Utilities, Rents and Communication	226
Supplies	158
Equipment	<u>52</u>
Subtotal Laurel Bay Schools Funding	9,587
Fort Stewart Schools:	
Pay	11,375
Student Transportation	225
Utilities, Rents and Communication	99
Supplies	223
Equipment	<u>75</u>
<b>Subtotal Fort Stewart Schools Funding</b>	11,997
<b>Total South Carolina/Fort Stewart District</b>	31,215

	FY 2004
	(\$000)
DDESS Districts (Continued):	
<u>Virginia/New York District</u> Quantico Schools:	
Pay	15,877
Student Transportation	459
Utilities, Rents and Communication	240
Printing	119
Sustainment	45
Supplies	122
Equipment	<u>40</u>
Subtotal Quantico Schools Funding	16,902
Dahlgren Schools:	
Pay	2,547
Utilities, Rents and Communication	54
Printing	13
Sustainment	26
Supplies	28
Equipment	<u>9</u>
Subtotal Dahlgren Schools Funding	2,677

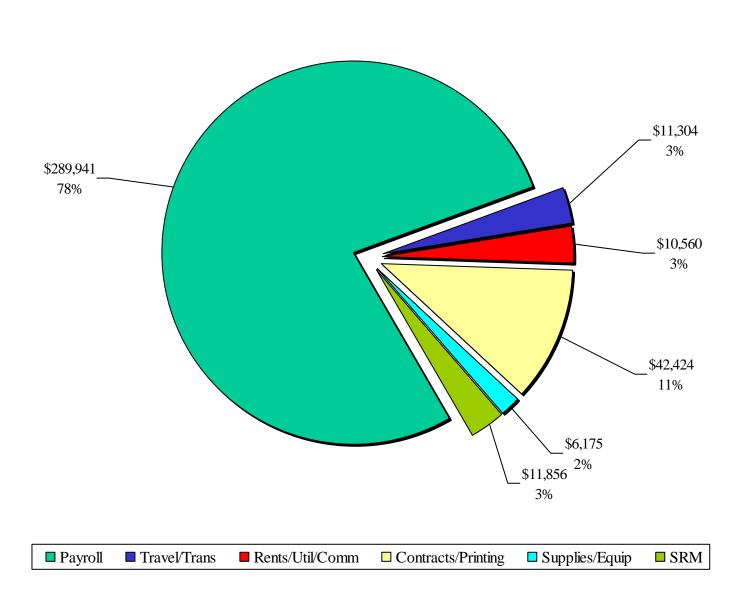
	FY 2004
	(\$000)
<b>DDESS Districts (Continued):</b>	
West Point Schools:	
Pay	7,927
Student Transportation	855
Utilities, Rents and Communication	151
Printing	24
Sustainment	86
Supplies	118
Equipment	<u>39</u>
Subtotal West Point Schools Funding	9,200
Total Virginia/New York District	28,779
Subtotal DDESS Districts	323,865
Total Director, DDESS	372,260

<b>Enrollment:</b>	30,586	
Full Time Equivalents (FTEs):		
Office of the Director, DDESS	225	
DDESS Districts:		
Georgia/Alabama Districts	645	
Puerto Rico District	606	
Camp Lejeune Community	457	
Fort Bragg Community	552	
Fort Campbell Community	556	
Fort Knox Community	401	
South Carolina/Fort Stewart School	System 424	
Guam District	294	
Virginia/New York	314	
Kentucky-DSO	12	
North Carolina-DSO	<u>12</u>	
Total FTEs	4,498	
Memo:		
Above School Level*	304	(7%)
School-Based	4,194	(93%)

<sup>\*</sup>Above School Level comprised of Area Director and District Office Staffs

# **O&M BUDGET**

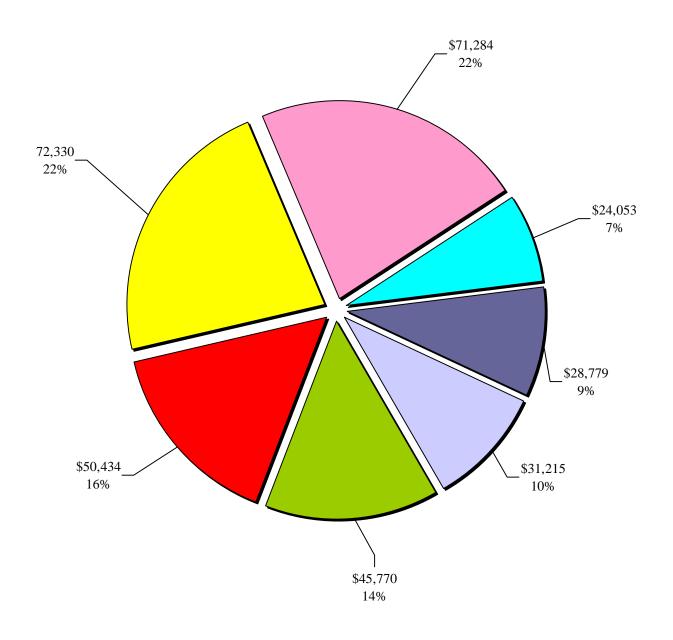
By Object Class (\$000)




**Total: \$372,260** 

# O&M BUDGET BY DISTRICT

(\$000)






Total: \$323,865

Notes: District budgets include payroll. Excludes Director –managed programs, e.g., safety and security, information technology, etc.

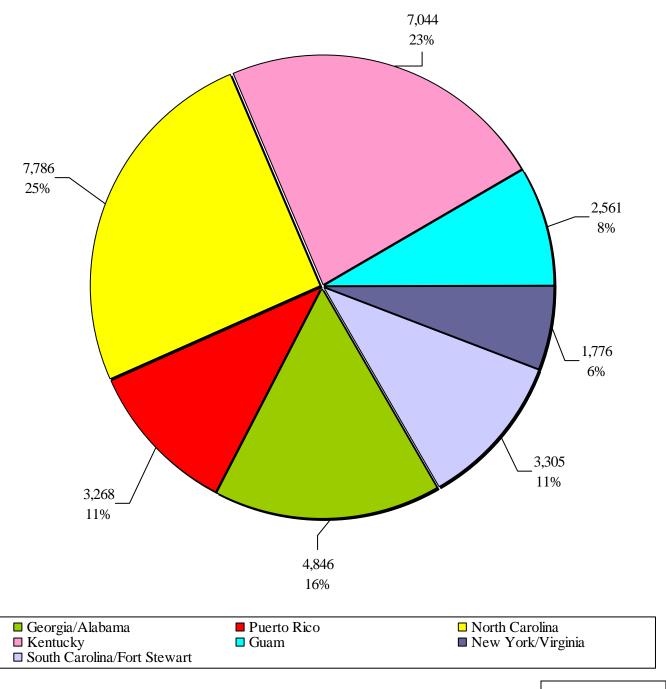
485776241152634868 BY DISTRIC 6,9758189756647956981426237 36984512570981254963537869



# LOCATIONS OF DODEA SCHOOLS AMERICAS



# **ENROLLMENT BY DISTRICT**



**Total: 30,586** 

Note: Enrollment data as of September 30, 2003.

# GEORGIA/ALABAMA DISTRICT

#### **Fort Rucker:**

### **Primary School**

Fort Rucker PS (Pre-K-2, 483 students)

### **Elementary School**

Fort Rucker ES (Gr 2-6, 474 students)

### **Fort Benning:**

### **Elementary Schools**

Dexter ES (Pre-K-5, 292 students) Loyd ES (Pre-K-5, 376 students) McBride ES (Pre-K-3, 317 students) Stowers ES (Pre-K-5, 567 students) White ES (Pre-K-5, 312 students) Wilson ES (Pre-K-5, 418 students)

#### Middle School

Faith MS (Gr 6-8, 635 students)

#### **Maxwell AFB:**

Maxwell AFB ES (Pre-K-6, 524 students)

#### **Robins AFB:**

Robins ES (Pre-K-6, 448)

# **GUAM DISTRICT**

# **Elementary School**

Andersen ES (Pre-K-5, 952 students)

# **Elementary/Middle School**

McCool ES/MS (Pre-K-8, 811 students)

### **Middle School**

Andersen MS (Gr 6-8, 344 students)

# **High School**

Guam HS (Gr 9-12, 454 students)

# KENTUCKY DISTRICT

### **Fort Campbell:**

### **Elementary Schools**

Barkley ES (Pre-K-5, 577 students)

Jackson ES (Pre-K-5, 617 students)

Lincoln ES (Pre-K-5, 604 students)

Lucas ES (Pre-K-5, 547 students)

Marshall ES (Pre-K-5, 539 students)

#### **Middle Schools**

Mahaffey MS (Gr 6-8, 415 students)

Wassom MS (Gr 6-8, 341 students)

### **High School**

Fort Campbell HS (Gr 9-12, 568 students)

#### **Fort Knox:**

#### **Elementary Schools**

Kingsolver ES (Pre-K-3, 228 students)

Mudge ES (Pre-K-3, 260 students)

Pierce ES (Pre-K-3, 311 students)

Van Voorhis ES (Pre-K-3, 492 students)

#### **Intermediate Schools**

MacDonald IS (Gr 4-6, 290 students)

Walker IS (Gr 4-6, 363 students)

#### Middle School

Scott MS (Gr 7-8, 395 students)

#### **High School**

Fort Knox HS (Gr 9-12, 497 students)

# NORTH CAROLINA DISTRICT

### **Camp Lejeune:**

### **Primary School**

Tarawa Terrace I PS (Pre-K-1, 306 students)

#### **Elementary Schools**

Berkeley Manor ES (Pre-K-5, 484 students)

Delalio ES (Pre-K-5, 323 students)

Russell ES (Pre-K-5, 311 students)

Stone Street ES (Pre-K-5, 411 students)

Tarawa Terrace II ES (K-5, 429 students)

#### Middle School

Brewster MS (Gr 6-8, 575 students)

### **High School**

Lejeune HS (Gr 9-12, 473 students)

## **Fort Bragg:**

## **Elementary Schools**

Bowley ES (Pre-K-4, 470 students)

Butner ES (Pre-K-4, 532 students)

Devers ES (Pre-K-4, 568 students)

Holbrook ES (Pre-K-4, 360 students)

McNair ES (Pre-K-4, 419 students)

Murray ES (Pre-K-4, 497 students)

Pope ES (Pre-K-4, 303 students)

#### Middle School

Irwin MS (Gr 5-6, 740 students)

### **Junior High School**

Albritton JHS (Gr 7-9, 585 students)

# **PUERTO RICO DISTRICT**

# **Elementary Schools**

Antilles ES (Pre-K-2, 522 students) Roosevelt Roads ES (Pre-K-5, 503 students)

#### **Intermediate School**

Antilles IS (Gr 3-5, 442 students)

#### **Middle School**

Antilles MS (Gr 6-8, 443 students)

### Middle/High School

Roosevelt Roads M/HS (Gr 6-12, 373 students)

# **High School**

Antilles HS (Gr 9-12, 558 students)

### **Unit School**

Ramey ES/HS (PreK-12, 427 students)

# SOUTH CAROLINA/FORT STEWART DISTRICT

### Laurel Bay:

# **Primary School**

Laurel Bay PS (Pre-K-2, 645 students)

#### **Intermediate School**

Laurel Bay IS (Gr 3-6, 404 students)

#### **Fort Jackson:**

### **Elementary Schools**

Hood Street ES (Gr 2-3, 207 students)
Pierce Terrace ES (Pre-K-1, 219 students)
Pinckney ES (Pre-K and Gr 4-6, 340 students)

#### **Fort Stewart:**

## **Elementary Schools**

Brittin ES (K-6, 573 students) Diamond ES (Pre-K-6, 917 students)

# VIRGINIA/NEW YORK DISTRICT

Virginia:
Quantico:
Elementary Schools Ashurst ES (K-3, 179 students) Burrows ES (Gr 4-5, 129 students) Russell ES (Pre-K-3, 227 students)
Middle/High School Quantico MS/HS (Gr 6-12, 273 students)
Dahlgren:
Elementary/Middle School Dahlgren ES/MS (Pre-K-8, 184 students)
New York:

# **Elementary Schools**

**West Point:** 

West Point ES (Pre-K-4, 520 students)

#### **Middle School**

West Point MS (Gr 5-8, 264 students)